Selected Interest & Exchange Rates Weekly Series of Charts

July 25, 1983

Prepared by the FINANCIAL MARKETS SECTION DIVISION OF INTERNATIONAL FINANCE

BOARD OF GOVERNORS FEDERAL RESERVE SYSTEM Washington, D.C. 20551

Table of Contents

TABLES

- 1. LATEST FIGURES PLOTTED
- 2. DAILY CERTIFIED SPOT EXCHANGE RATES--H.10 RELEASE

CHARTS

- 1. SPOT EXCHANGE RATE INDICES
- 2. 3-MONTH FORWARD EXCHANGE RATES
- 3. GOLD PRICE-LONDON
- 4. CALL MONEY RATES
- 5. 3-MONTH INTEREST RATES
- 6. EURO-DOLLAR DEPOSIT RATES
- 7. SELECTED EURO-DOLLAR AND U.S. MONEY MARKET RATES
- 8. INTEREST ARBITRAGE: 3-MONTH FUNDS
- 9. LONG-TERM GOVERNMENT BOND YIELDS
- **10. INDUSTRIAL STOCK INDICES**

SUBSCRIPTION RATES:

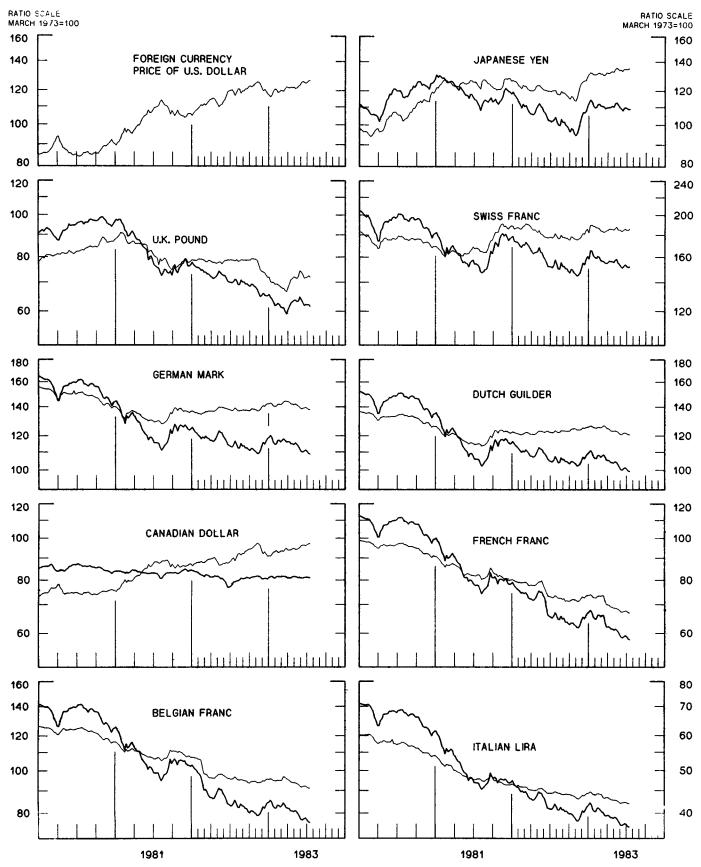
Weekly \$15.00 per year or \$.40 each in the United States. its possessions, Canada, and Mexico; 10 or more of the same issue to one address, \$13.50 per year or \$.35 each. Elsewhere, \$20.00 per year or \$.50 each. Address requests to Publications Services, Division of Administrative Services, and make payment remittance payable to the order of the Board of Governors of the Federal Reserve System in a form collectible at par in U.S. Currency.



+

SPOT EXCHANGE INDICES

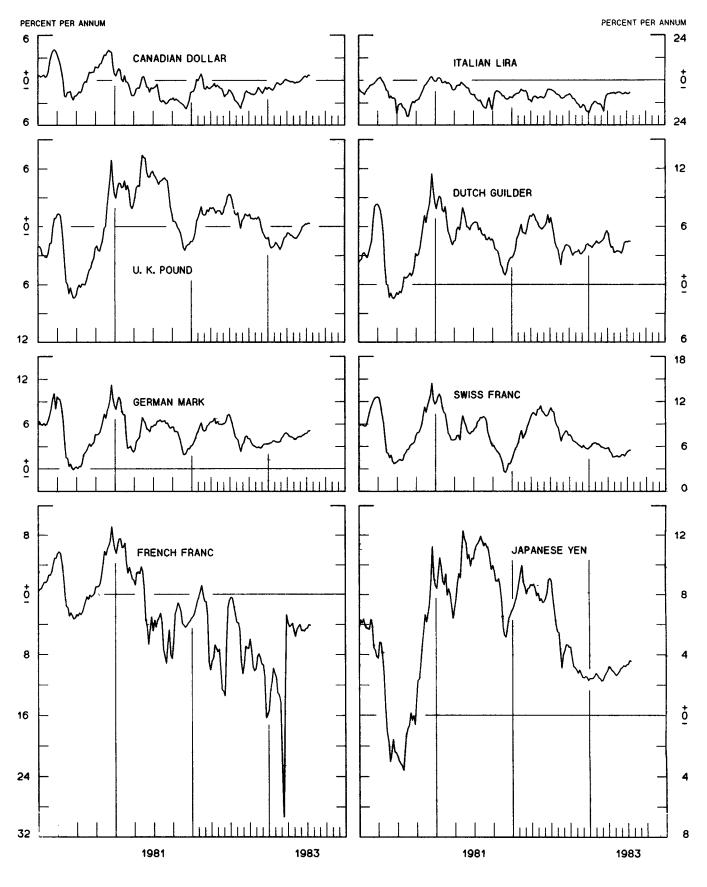
DOLLAR PRICES OF FOREIGN CURRENCIES AND WEIGHTED AVERAGE VALUES (THIN LINE) AVERAGES FOR WEEK ENDING WEDNESDAY



Digitized for FRASER http://fraser.stlouisfed.org/ Federal Reserve Bank of St. Louis

3-MONTH FORWARD EXCHANGE RATES

PREMIUM (+) OR (-) AVERAGES FOR WEEK ENDING WEDNESDAY



Digitized for FRASER http://fraser.stlouisfed.org/ Federal Reserve Bank of St. Louis

+

PRICE OF GOLD IN LONDON

AVERAGES FOR WEEK ENDING WEDNESDAY

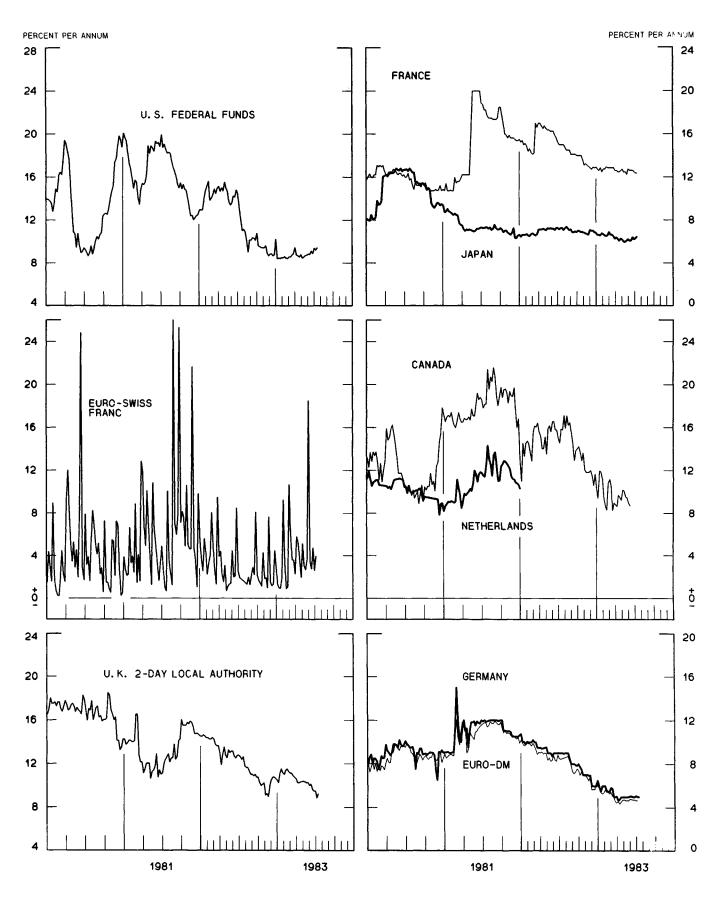


Digitized for FRASER http://fraser.stlouisfed.org/ Federal Reserve Bank of St. Louis

CHARI 4

CALL MONEY RATES

WEEKLY SERIES



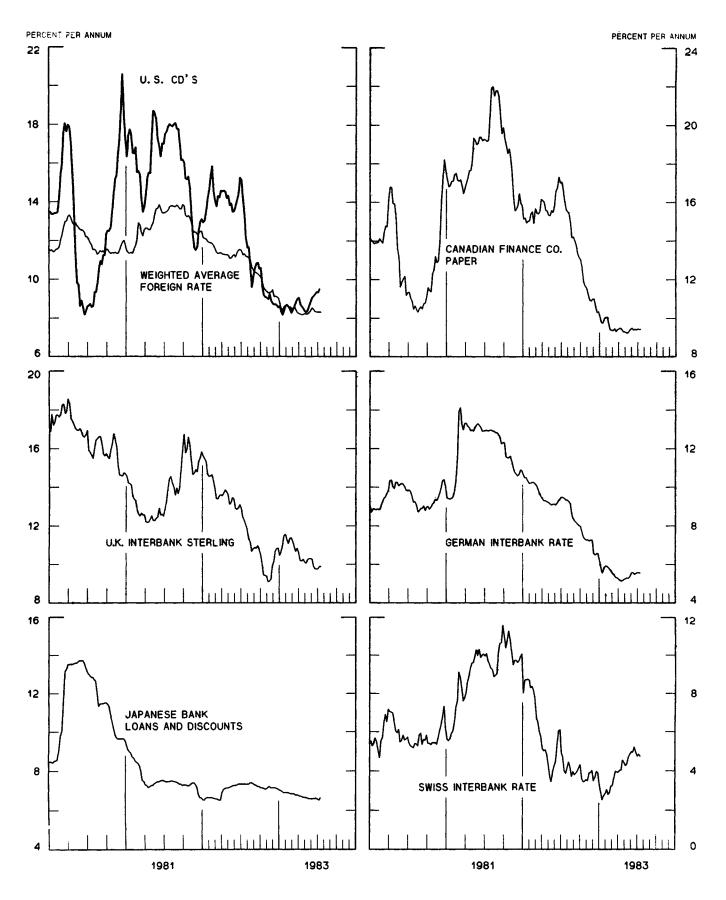
Digitized for FRASER http://fraser.stlouisfed.org/ Federal Reserve Bank of St. Louis

+

+

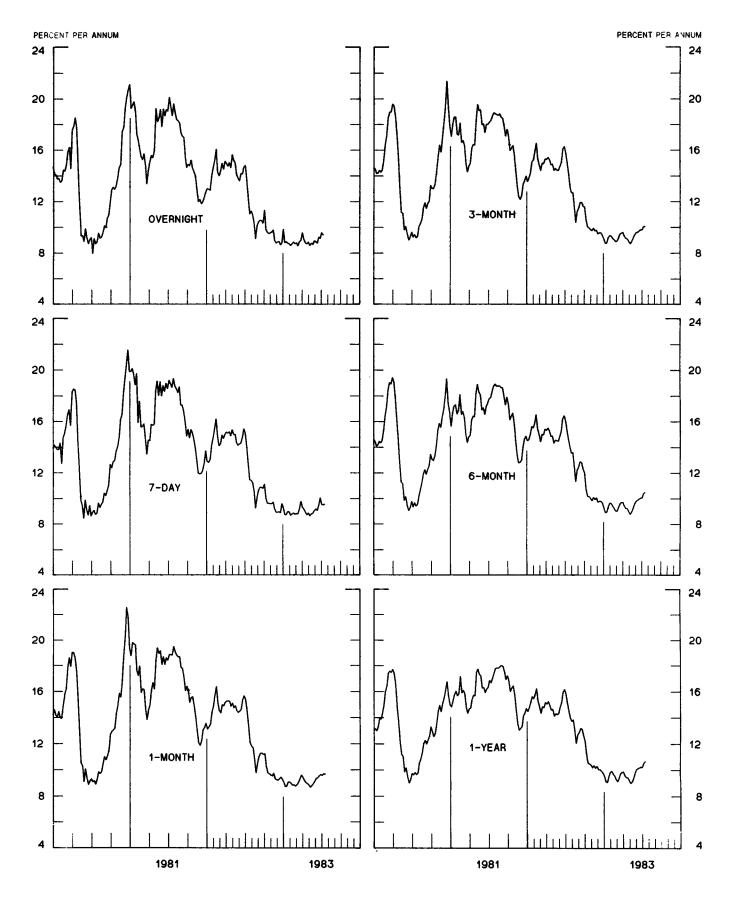
3-MONTH INTEREST RATES

WEEKLY SERIES



Digitized for FRASER http://fraser.stlouisfed.org/ Federal Reserve Bank of St. Louis



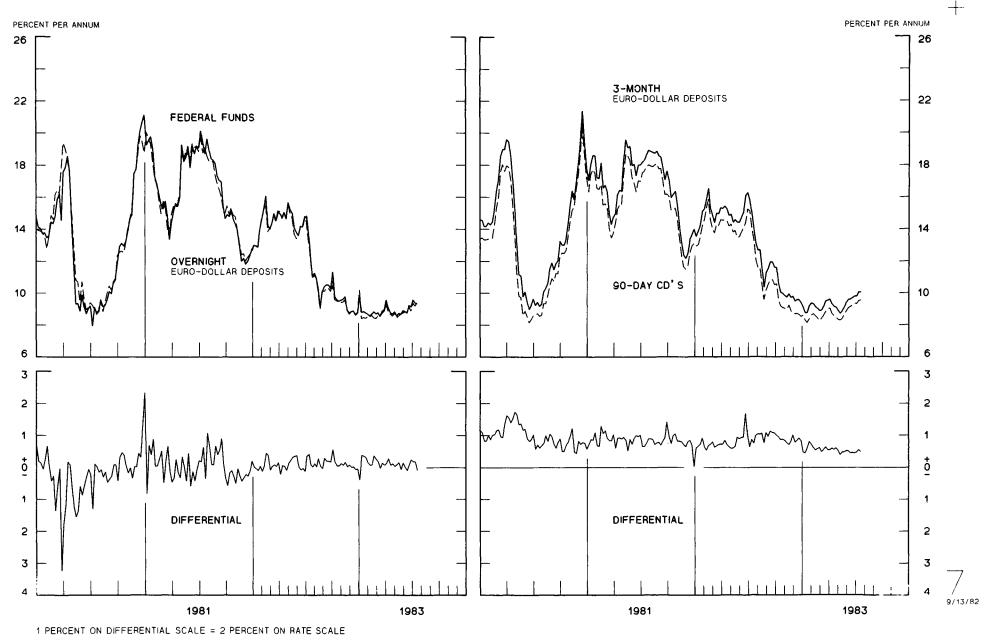


Digitized for FRASER http://fraser.stlouisfed.org/ Federal Reserve Bank of St. Louis

+

SELECTED EURO-DOLLAR AND U.S. MONEY MARKET RATES

DIFFERENTIAL: PLUS(+), FAVORS BORROWING IN U.S. AVERAGES FOR WEEK ENDING WEDNESDAY

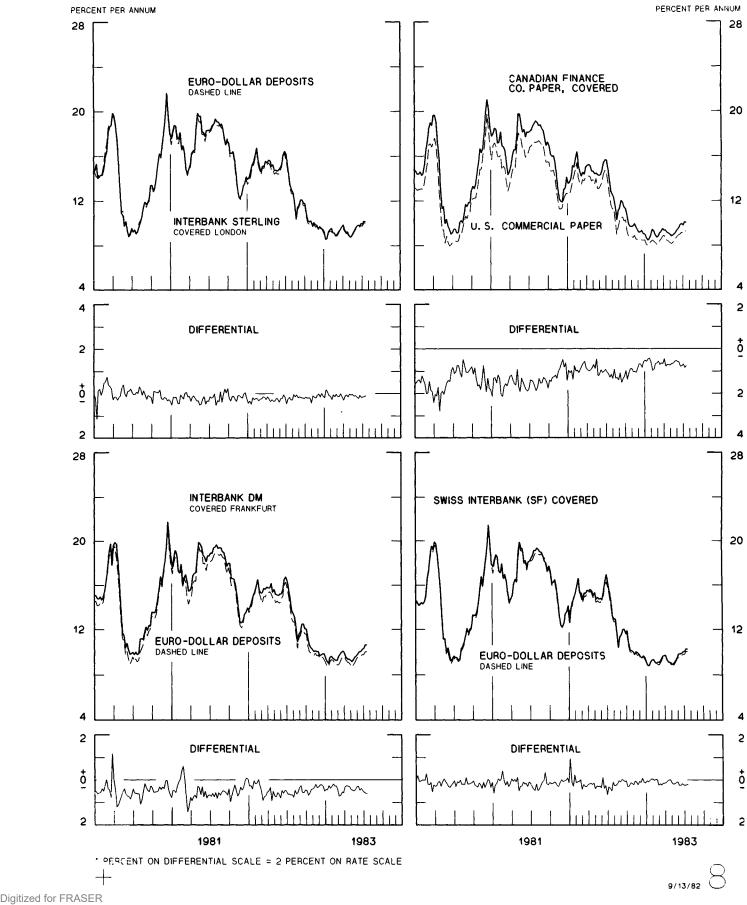


Digitized for FRASER http://fraser.stlouisfed.org/ Federal Reserve Bank of St. Louis



INTEREST ARBITRAGE: 3-MONTH FUNDS

DIFFERENTIAL: PLUS(+), INDICATES FAVOR DOLLAR ASSETS AVERAGES FOR WEEK ENDING WEDNESDAY



http://fraser.stlouisfed.org/ Federal Reserve Bank of St. Louis

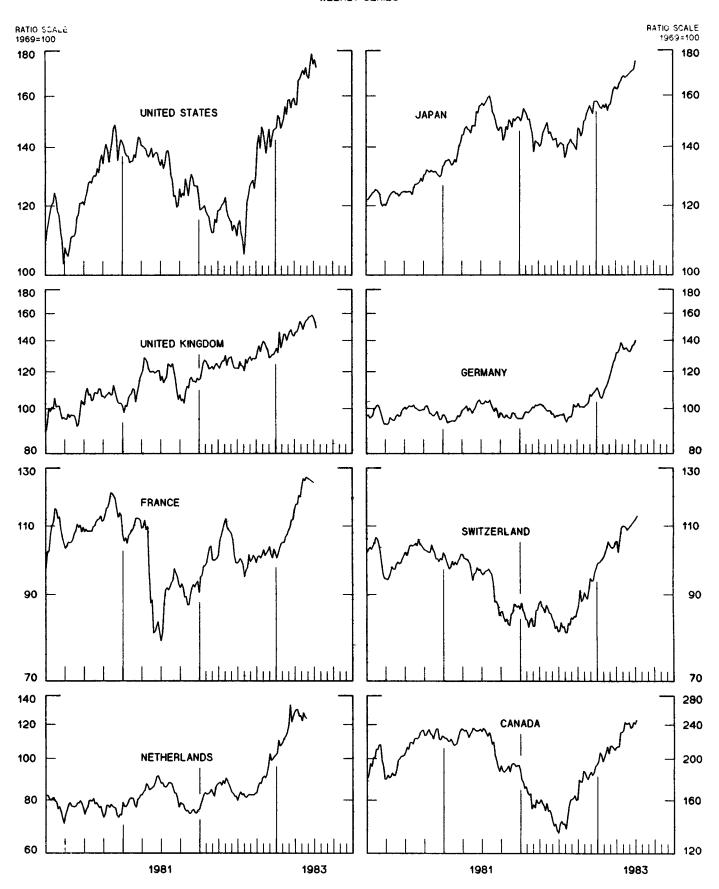


PERCENT PER ANNUM PERCENT PER ANNUM CANADA UNITED STATES SWITZERLAND UNITED KINGDOM MONTHLY JAPAN GERMANY U.S. CORPORATE MONTHLY FRANCE Aaa BONDS EURO-DOLLAR BONDS NETHERLANDS MONTHLY

Digitized for FRASER http://fraser.stlouisfed.org/ Federal Reserve Bank of St. Louis

+





Digitized for FRASER http://fraser.stlouisfed.org/ Federal Reserve Bank of St. Louis

SERIES NAME

CHART 1. SPOT EXCHANGE RATES AND INDICES

WEEKLY AVERAGES, NOON BUYING RATES (U.S. CENTS)

GERMAN MARK	JULY 20	38.63
JAPANESE YEN	JULY 20	0.41589
DUTCH GUILDER	JULY 20	34.55
U.K. POUND	JULY 20	152.12
CANADIAN DOLLAR	JULY 20	81.10
PRENCH FRANC	JULY 20	12.85
SWISS FRANC	JULY 20	47.24
BELGIAN FRANC	JULY 20	1.92978
ITALIAN LIRA	JULY 20	0.06530
INDICES, MARCH 1973 BASE RATES = 100		
GERMAN MARK	JULY 20	108.68
JAPANESE YEN	JULY 20	
DUTCH GUILDER	JULY 20	
U.K. POUND	JULY 20	61.53
CANADIAN DOLLAR	JULY 20	80.83
FRENCH FRANC	JULY 20	
SHISS FRANC	JULY 20	151.99
BELGIAN FRANC	JULY 20	76.04
ITALIAN LIRA	JULY 20	37.09
WEIGHTED AVERAGE EXCHANGE VALUE INDICES, MAR 1973	= 100	
(G-10 COUNTRIES PLUS SWITZERLAND)		
U.S. DOLLAR	JULY 20	126-60
GERMAN MARK	JULY 20	
JAPANESE YEN	JULY 20	
DUTCH GUILDER	JULY 20	120,90
U.K. POUND	JULY 20	71.81
CANADIAN DOLLAR	JULY 20	97.11
PRENCH FRANC	JULY 20 JULY 20 JULY 20	66.88
SWISS FRANC	JULY 20	186.21
BELGIAN FRANC	JULY 20	91.13
ITALIAN LIBA	JULY 20	41.99
SWEDISH KRONA	JULY 20	

CHART 2. 3-MONTH FORWARD EXCHANGE BATES, PREMIUM OR DISCOUNT

CANADIAN DOLLAR	JULY	20	0.63
U.K. POUND	JULY	20	0.27
GERMAN MARK	JULY	20	5.02
FRENCH FRANC	JULY	20	-4.18
SWISS FRANC	JULI	20	5.44
DUTCH GUILDER	JULY	20	4.43
JAPANESE YEN	JULY	20	3.51
ITALIAN LIRA	JULY	20	-6.69

SERIES NAME	LAST VALUE PLOTTED DATE VALUE		
CHART 3. GOLD PRICE IN LONDON, AFTERNOON FIXING			
U.S. DOLLARS PER FINE OUNCE	JULY 20	424.58	
CHART 4. CALL MONEY RATES			
U_S_ FEDERAL FUNDS	JULY 20	9.43	
OVERNIGHT BURG-DOLLAR DEPOSITS	JULY 20	935	
U.K.	JULY 15	9.25	
CANADA	JUNE 10	8.73	
GERMANY	JULY 15	5.00	
EUBO-DN	JULY 8	4.69	
JAPAN	JULY 15	6.44	
FRANCE	JULY 15	12.38	
NETHERLANDS	JAN. 1	10.30	
EURO-SWISS FRANC	JULY 8	3.95	

CHART 5. 3-MONTH INTEREST RATES

U.S. 90-DAY CD'S, SECONDARY MARKET	JULY	20	9.55
GERMAN INTERBANK LOAN	JULY	20	5.54
JAPANESE BANK LOANS & DISCOUNTS	JULY	20	6.63
CANADIAN FINANCE PAPER	JULY	20	9_41
INTERBANK STERLING	JULY	20	9.86
SWISS INTERBANK LOAN	JULY	20	4.72
WEIGHTED AVERAGE FORBIGN INTEREST RATE	JULY	20	8.28
(G-10 COUNTRIES PLUS SHITZERLAND)	2		

CHART 6. EURO-DOLLAR DEPOSIT RATES: LONDON

OVERNIGHT	JULY 20	9.35
7-DAY	JULY 20	9_54
1-Month	JULY 20	9.65
3-North	JULY 20	10-04
6-MONTH	JULY 20	10.48
1-YEAR	JULY 20	10.65

CHART 7. SELECTED EURO-DOLLAR AND U.S. MONEY MARKET RATES

OVERNIGHT EURO-DOLLAR DEPOSITS	JULY 20	9.35
U.S. FEDERAL FUNDS	JULY 20	9.43
DIFFERENTIAL ADJ. FOR RESERVE REQUIREMENTS	JULY 20	-0.08
3-MONTH EURO-DOLLAR DEPOSIT RATE	JULY 20	10.04
U.S. 90-DAY CD'S, SECONDARY MARKET	JULY 20	9.55
DIPPERENTIAL	JULY 20	0.49

		ALUS FLUIIS
SERIES NAME	DATE	VALUB
CHART 8. INTEREST ARBITRAGE, 3-MONTH FUNDS		
EURO-DOLLAR DEPOSIT	JULY 2	0 10-04
INTERBANK STERLING (LONDON), COVERED		
DIFFERENTIAL	JULY 2	0 -0.10
U.S. COMMERCIAL PAPER	JULY 2	0 9.30
CANADIAN FINANCE PAPER, COVERED	JULY 2	0 10-05
DIFFERENTIAL	JULY 2	0 -0.75
EURO-DOLLAR DEPOSIT	JULY 2	0 10-04 0 10-63 0 -0-60
INTERBANK DA (FRANKFURT), COVERED	JULY 2	0 10.63
DIFFERENTIAL	JULY 2	0 -0.60
EURO-DOLLAR DEPOSIT	JULY 2	0 10-04
SWISS INTERBANK, COVERED	JULY 2	0 10.23
DIFFERENTIAL	JULY 2	0 10.23 0 -0.19
CHART 9. LONG TERM GOVERMENT BOND VIELDS		
UNITED STATES		5 11_40
GERMANY		8 8_07
JAPAN (NONTHLY)		7.49
SWITZERLAND		8 4.53
CANADA	JUNE 1	
FRANCE	APRIL	
NETHERLANDS (MONTHLY)	FEB.	8.20
UNITED KINGDOM	BAY 2	7 9.74
U.S. CORPORATE		
AAA BONDS	JUNE	11.74
EURO-DOLLAR BONDS	APRIL	9.90

LAST VALUE PLOTTED

CHART 10. STOCK INDICES

UNITED STATES	JULY	13	172.30
UNITED KINGDOM	JULY	13	148.82
CANADA	JULY	6	245.67
GERMANY	JULY	6	140.06
SWITZ ER LAND	JULY	13	113.13
NETHERLANDS	MAY	25	123.83
FRANCE	JUNE	29	124-67
JAPAN	JULY	6	174.97