# Selected Interest & Exchange Rates Weekly Series of Charts

April 4, 1983

Prepared by the FINANCIAL MARKETS SECTION DIVISION OF INTERNATIONAL FINANCE

BOARD OF GOVERNORS FEDERAL RESERVE SYSTEM Washington, D.C. 20551

# Table of Contents

#### TABLES

- **1. LATEST FIGURES PLOTTED**
- 2. DAILY CERTIFIED SPOT EXCHANGE RATES--H.10 RELEASE

#### CHARTS

- **1. SPOT EXCHANGE RATE INDICES**
- 2. 3-MONTH FORWARD EXCHANGE RATES
- 3. GOLD PRICE-LONDON
- 4. CALL MONEY RATES
- 5. 3-MONTH INTEREST RATES
- 6. EURO-DOLLAR DEPOSIT RATES
- 7. SELECTED EURO-DOLLAR AND U.S. MONEY MARKET RATES
- 8. INTEREST ARBITRAGE: 3-MONTH FUNDS
- 9. LONG-TERM GOVERNMENT BOND YIELDS
- **10. INDUSTRIAL STOCK INDICES**

#### SUBSCRIPTION RATES:

Weekly \$15.00 per year or \$.40 each in the United States. its possessions, Canada, and Mexico; 10 or more of the same issue to one address, \$13.50 per year or \$.35 each. Elsewhere, \$20.00 per year or \$.50 each. Address requests to Publications Services, Division of Administrative Services, and make payment remittance payable to the order of the Board of Governors of the Federal Reserve System in a form collectible at par in U.S. Currency.

#### CHART 1

### SPOT EXCHANGE INDICES

DOLLAR PRICES OF FOREIGN CURRENCIES AND WEIGHTED AVERAGE VALUES (THIN LINE) AVERAGES FOR WEEK ENDING WEDNESDAY

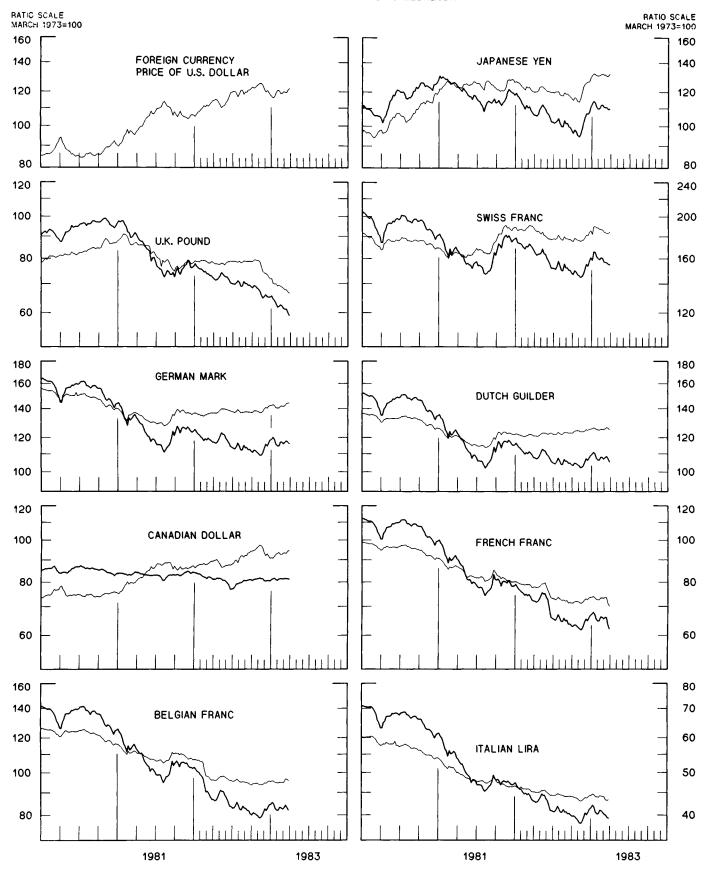


CHART 2 3-MONTH FORWARD EXCHANGE RATES

PREMIUM (+) OR (-) AVERAGES FOR WEEK ENDING WEDNESDAY

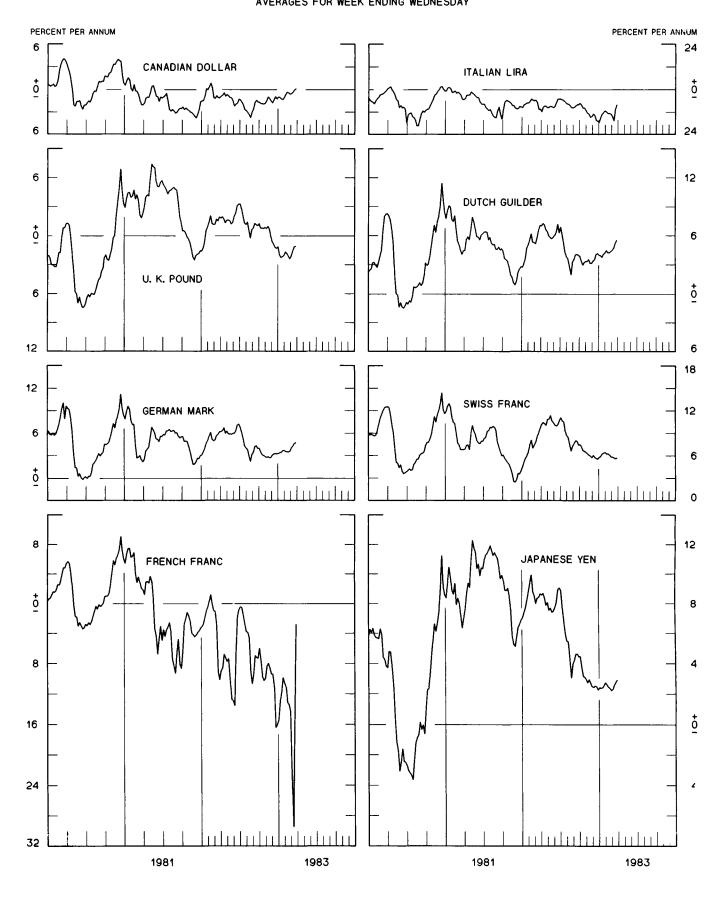
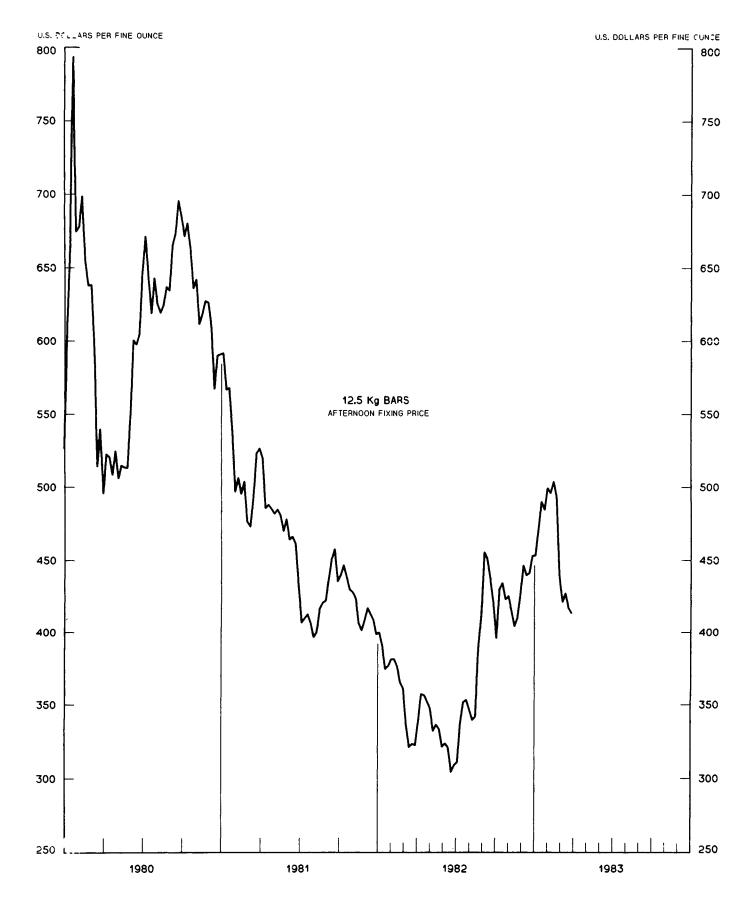


CHART 3 PRICE OF GOLD IN LONDON AVERAGES FOR WEEK ENDING WEDNESDAY



CALL MONEY RATES

WEEKLY SERIES

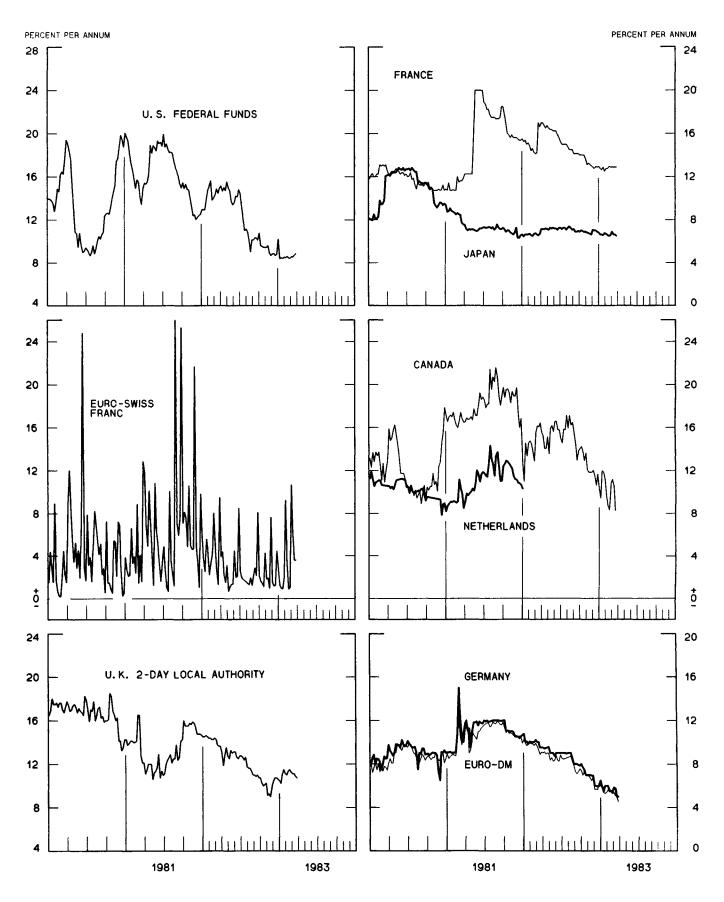
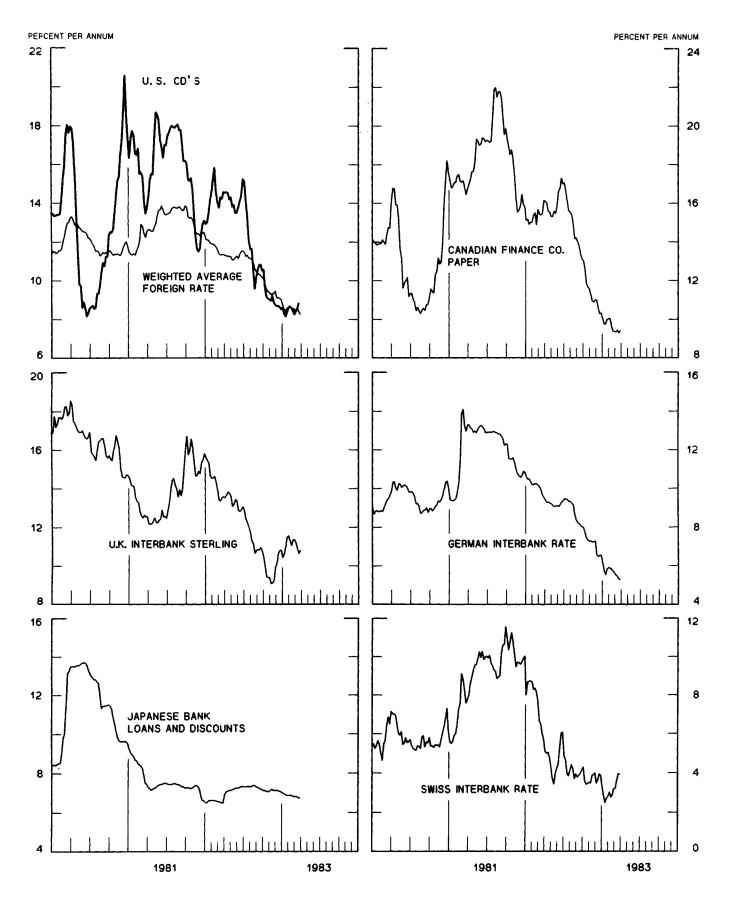


CHART 5 3-MONTH INTEREST RATES WEEKLY SERIES





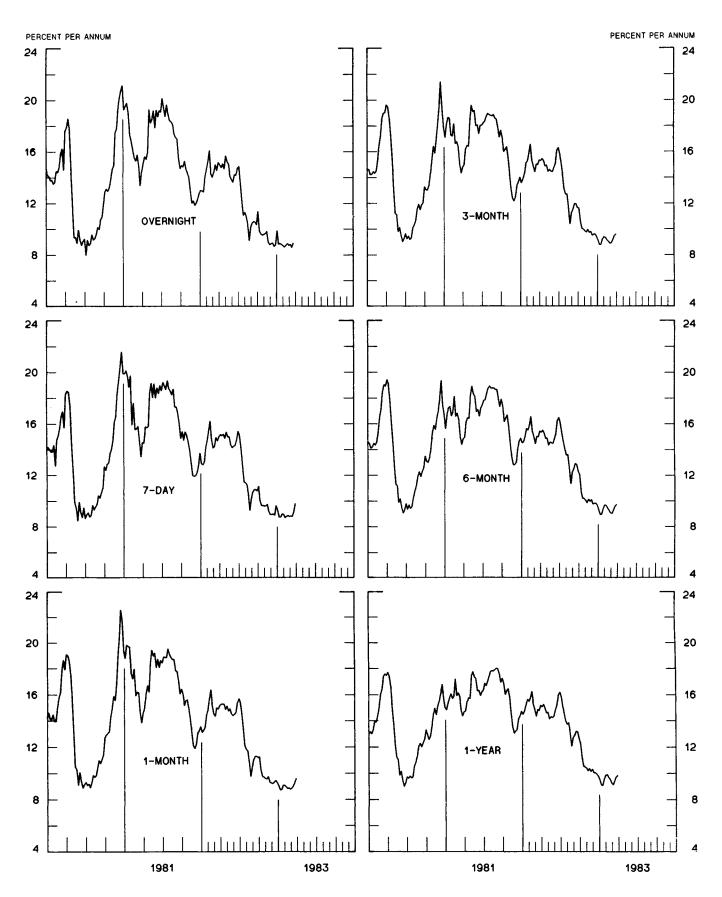
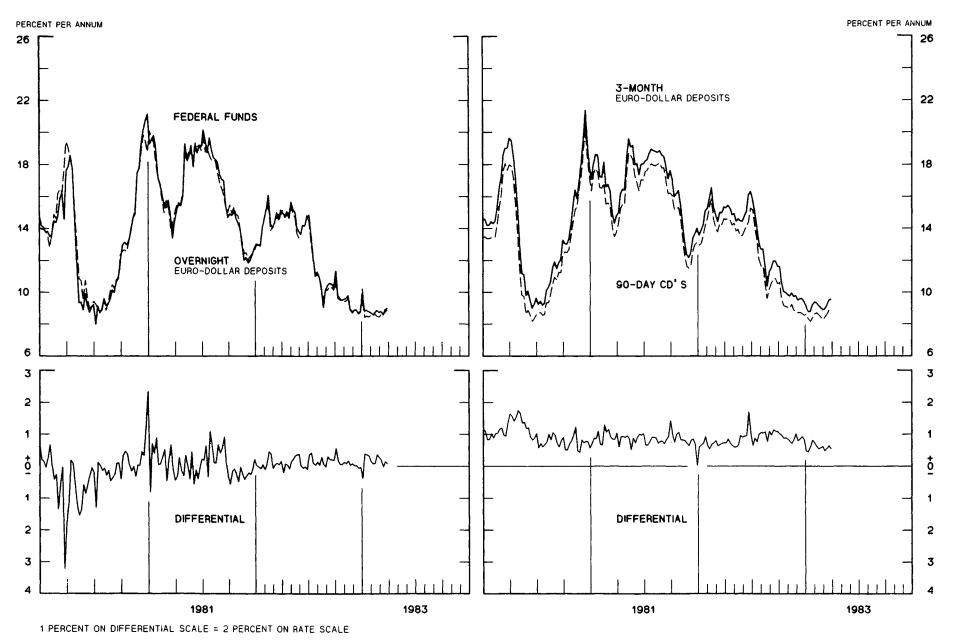


CHART 7

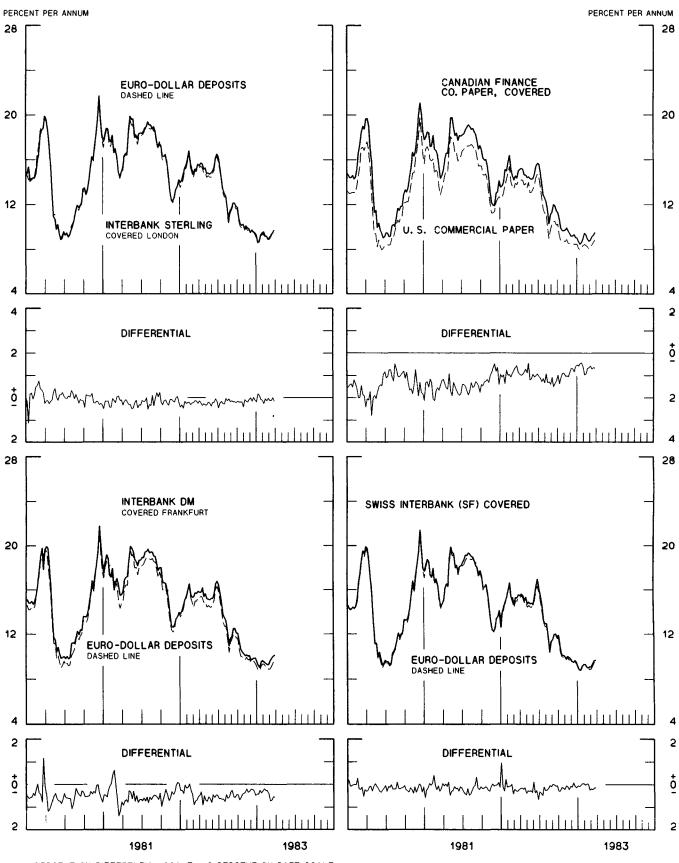
# SELECTED EURO-DOLLAR AND U.S. MONEY MARKET RATES

DIFFERENTIAL: PLUS(+), FAVORS BORROWING IN U.S. AVERAGES FOR WEEK ENDING WEDNESDAY



# CHARI B INTEREST ARBITRAGE: 3-MONTH FUNDS

DIFFERENTIAL: PLUS(+), INDICATES FAVOR DOLLAR ASSETS AVERAGES FOR WEEK ENDING WEDNESDAY



1 PERCENT ON DIFFERENTIAL SCALE = 2 PERCENT ON RATE SCALE



WEEKLY SERIES

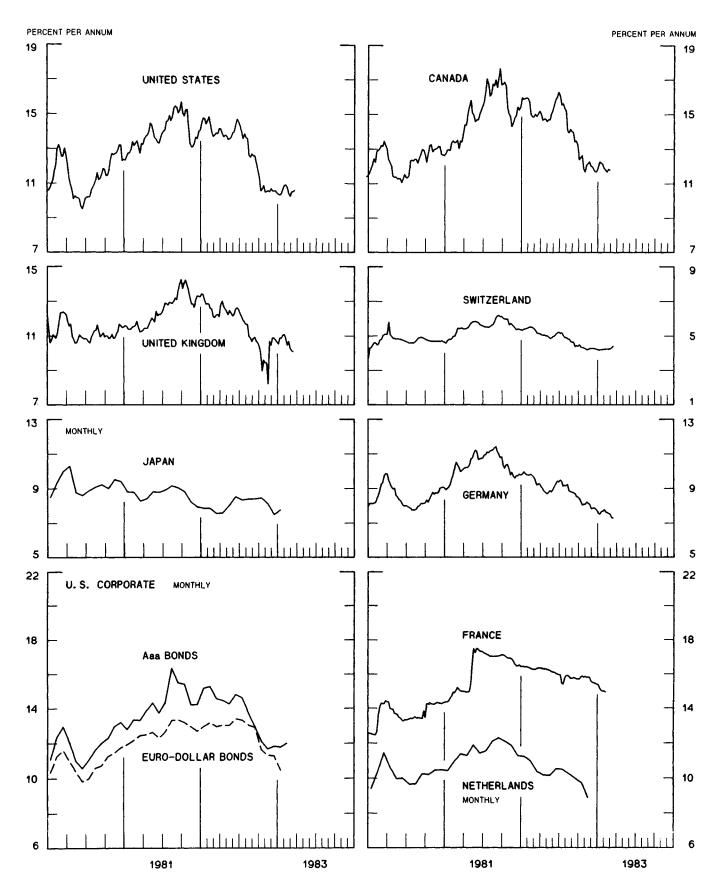
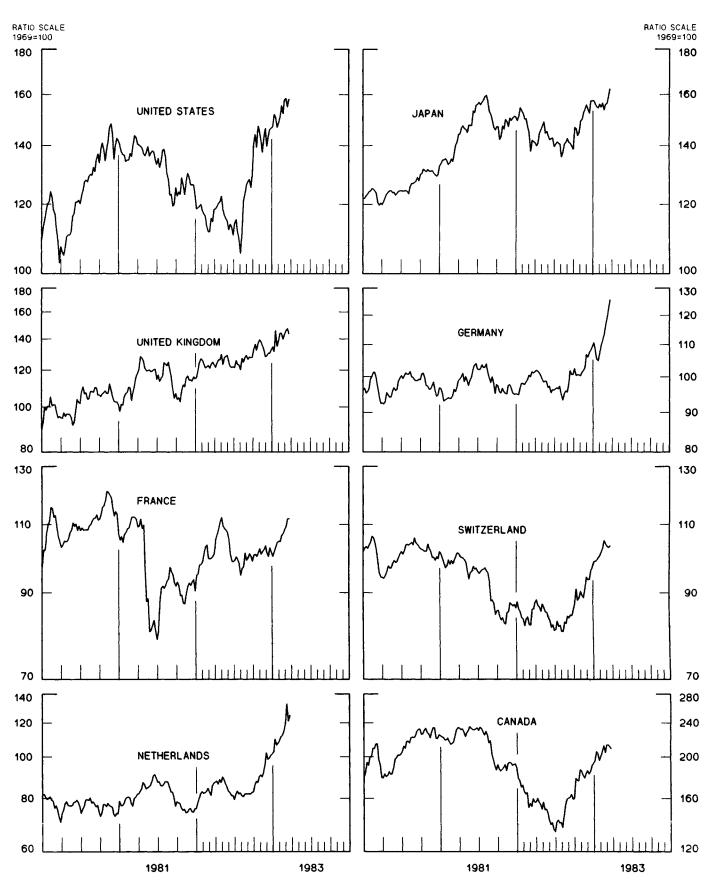


CHART 10 INDUSTRIAL STOCK INDICES WEEKLY SERIES



#### SERIES NAME

#### CHART 1. SPOT EXCHANGE RATES AND INDICES

WEEKLY AVERAGES, NOON BUYING RATES (U.S. CENTS)

GERMAN MARK	MARCH 30	41.22
JAPANESE YEN	MARCH 30	0.41867
DUTCH GUILDER	MARCH 30	3669
U.K. POUND	MARCH 30	145.94
CANADIAN DOLLAR	MARCH 30	81.34
FRENCH FRANC	MARCH 30	13.75
SWISS FRANC	MARCH 30	48., 14
BELGIAN FRANC	MARCH 30	2.08163
ITALIAN LIRA	MARCH 30	0.,06915
INDICES, MARCH 1973 BASE RATES = 100		
GERMAN MARK	MARCH 30	115.94
JAPANESE YEN	MARCH 30	109., 62
DUTCH GUILDER	MARCH 30	105.32

DUICH GUILDER	HAACA	30	103632
U.K. POUND	MARCH	30	59-03
CANADIAN DOLLAR	MARCH	30	81.07
FRENCH FRANC	MARCH	30	61.96
SWISS FRANC	MARCH	30	154.87
BELGIAN FRANC	MARCH	30	82.03
ITALIAN LIRA	MARCH	30	<b>39.</b> 28

WEIGHTED AVERAGE EXCHANGE VALUE INDICES, MAR 1973 = 100(G-10 COUNTRIES PLUS SWITZERLAND)

U.S. DOLLAR	MARCH 3	0 122.24
GERMAN MARK	MARCH 3	0 144-20
JAPANESE YEN	MARCH 3	0 132.29
DUTCH GUILDER	MARCH 3	0 125.16
U.K. POUND	MARCH 3	66.54
CANADIAN DOLLAR	MARCH 3	0 94.58
FRENCH FRANC	MARCH 3	69.94
SWISS FRANC	MARCH 3	0 184.52
BELGIAN FRANC	MARCH 3	95.87
ITALIAN LIRA	MARCH 3	0 43.36
SWEDISH KRONA	MARCH 3	67.96

CHART 2. 3-MONTH FORWARD EXCHANGE RATES, PREMIUM OR DISCOUNT

FRENCH FRANCMARCH 30-2.SWISS FRANCMARCH 305.DUTCH GUILDERMARCH 305.JAPANESE YENMARCH 302.TTALLÀN LIPAMARCH 30-8.
ITALIÀN LIRA MARCH 30 -8.

LAST	VAI	UE	PLOTTED
DA	TE	VA	LUE

#### SERIES NAME

# CHART 3. GOLD PRICE IN LONDON, AFTERNOON FIXING

U.S. DOLLARS PER FINE OUNCE MA	CH 3(	0 41	13.35
--------------------------------	-------	------	-------

CHART 4. CALL MONEY RATES

U.S. FEDERAL FUNDS	MARCH	30	8. 88
OVERNIGHT EURO-DOLLAR DEPOSITS	MARCH	30	8.96
U.K. 2-DAY LOCAL AUTHORITY DEPOSITS	MARCH	25	10. 75
CANADA	MARCH	18	8.30
GERMANY	MARCH	25	5.,00
EURO-DM	MARCH	25	4., 58
JAPAN	MARCH	25	6. 50
FRANCE	MARCH	25	12.88
NETHERL ANDS	JAN_	9	10. 30
EURO-SWISS FRANC	MARCH	25	3., 59

#### CHART 5. 3-MONTH INTEREST RATES

U.S. 90-DAY CD'S, SECONDARY MARKET	MARCH 3	0 8.99
GERMAN INTERBANK LOAN	MARCH 3	0 5.28
JAPANESE BANK LOANS & DISCOUNTS	MARCH 3	0 6.75
CANADIAN FINANCE PAPER	MARCH 3	0 9.40
INTERBANK STERLING	MARCH 3	0 10.81
SWISS INTERBANK LOAN	MARCH 3	0 3.92
WEIGHTED AVERAGE FOREIGN INTEREST RATE	MARCH 3	0 8.27
(G-10 COUNTRIES PLUS SWITZERLAND)		

#### CHART 6.. EURO-DOLLAR DEPOSIT RATES: LONDON

OVERNIGHT	MARCH 30	8.96
7-DAY	MARCH 30	9.76
1-Month	MARCH 30	9.59
3-Month	MARCH 30	954
6-NONTH	MARCH 30	9.70
1-YEAR	MARCH 30	9.83

#### CHART 7.. SELECTED EURO-DOLLAR AND U.S. MONEY MARKET RATES

OVERNIGHT EURO-DOLLAR DEPOSITS	MARCH 30	8.96
U.S. FEDERAL FUNDS	March 30	8.88
DIFFERENTIAL ADJ. FOR RESERVE REQUIREMENTS	March 30	0.08
3-MONTH EURO-DOLLAR DEPOSIT RATE	MARCH 30	9.54
U.S. 90-DAY CD'S, SECONDARY MARKET	March 30	8.99
DIFFERENTIAL	March 30	0.55

#### SERIES NAME

# CHART 8. INTEREST ARBITRAGE, 3-MONTH FUNDS

EURO-DOLLAR DEPOSIT INTERBANK STERLING (LONDON), COVERED DIFFERENTIAL	MARCH 30 MARCH 30 NARCH 30	
U.S. COMMERCIAL PAPER CANADIAN FINANCE PAPER, COVERED	MARCH 30 MARCH 30	8., 82 9., 50
DIFFERENTIAL	MARCH 30	-0-68
EURO-DOLLAR DEPOSIT Interbank DM (Frankfurt), Covered	MARCH 30 MARCH 30	<b>9.</b> 54 10 <b>.</b> 10
DIFFERENTIAL	MARCH 30	-0.56
EURO-DOLLAR DEPOSIT	MARCH 30	954
SWISS INTERBANK, COVERED DIFFERENTIAL	MARCH 30 MARCH 30	9-67 -0-14

#### CHART 9. LONG TERM GOVERMENT BOND YIELDS

UNITED STATES	MARCH	25	10.60
G ER MA NY	MARCH	18	7.30
JAPAN (MONTHLY)	JAN.		7.77
SWITZER LAND	MARCH	18	4.41
CANADA	MARCH	18	11., 79
FRANCE	FEB.	11	14.94
NETHERLANDS	JAN.	1	11. 12
UNITED KINGDOM	MARCH	18	10-09

U.S. CORPORATE

AAA BONDS	FEB.	12.01
EURO-DOLLAR BONDS	JAN.	10-46

# CHART 10. STOCK INDICES

UNITED STATES	MARCH 23	158., 27
UNITED KINGDOM	MARCH 23	143.85
CANADA	MARCH 23	209.41
GERMANY	MARCH 23	125., 78
SWITZERLAND	MARCH 23	103.48
NETHERLANDS	MARCH 23	125., 27
FRANCE	MARCH 23	111.89
JAPAN	MARCH 23	162.46