December 27, 2001

USFinancialData

THE WEEK'S HIGHLIGHTS:

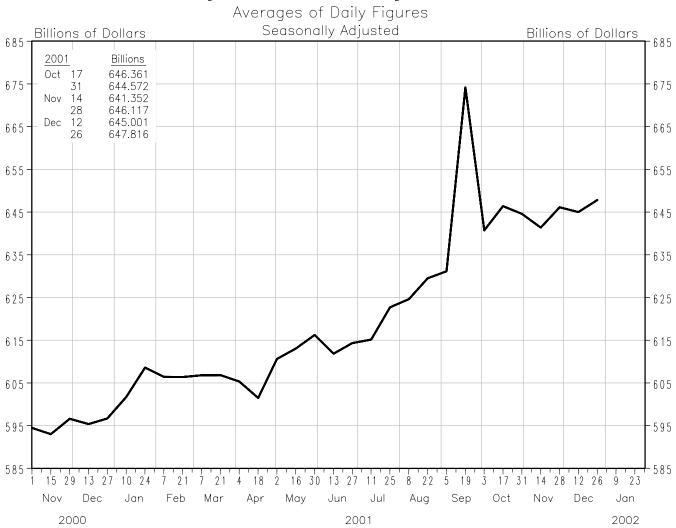
Because of the Christmas holiday, United States Financial Data will not be published this week.

All data are seasonally adjusted unless otherwise indicated.

U.S. Financial Data is published weekly by the Research Division of the Federal Reserve Bank of St. Louis. For more information on data, please call (314) 444-8590. To be added to the mailing list, please call (314) 444-8809.

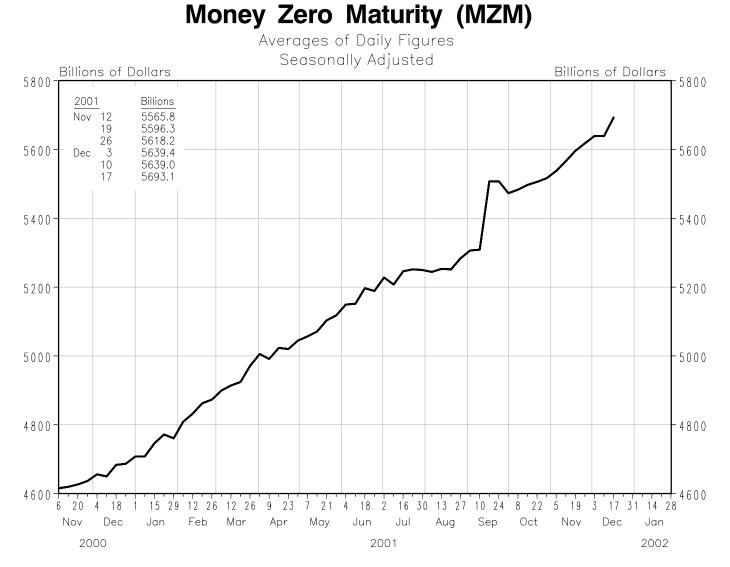
Information in this publication is also included in the Federal Reserve Economic Data (FRED) data base on the internet at www.stls.frb.org/fred.

Adjusted Monetary Base



The adjusted monetary base is the sum of Federal Reserve deposits and vault cash held by domestic depository institutions, currency held by the public, and an adjustment for the effect of changes in reserve requirement ratios. The monetary base series includes Federal Reserve deposits used to satisfy clearing balance contracts. Data are computed by this bank. A detailed description of the adjusted monetary base is available from this bank. Recent data are preliminary.

		Adjusted Monetary Base							
T 11 (Compounded annual rates of change, average of two maintenance periods ending:								
To the average of two maintenance periods ending:	12/27/00	3/21/01	5/30/01	6/27/01	7/25/01	8/22/01	9/19/01	10/31/01	
5/30/01	7.5								
6/27/01	5.8	3.9							
7/25/01	6.8	5.9	4.6						
8/22/01	8.1	8.1	9.1	15.8					
9/19/01	13.2	15.7	21.5	31.1	41.2				
10/31/01	9.9	10.6	12.3	16.0	16.9	16.2			
11/28/01	8.7	8.9	9.7	12.2	12.0	10.2	-6.9		
12/26/01	8.5	8.6	9.1	11.2	10.8	9.2	-3.5	1.0	

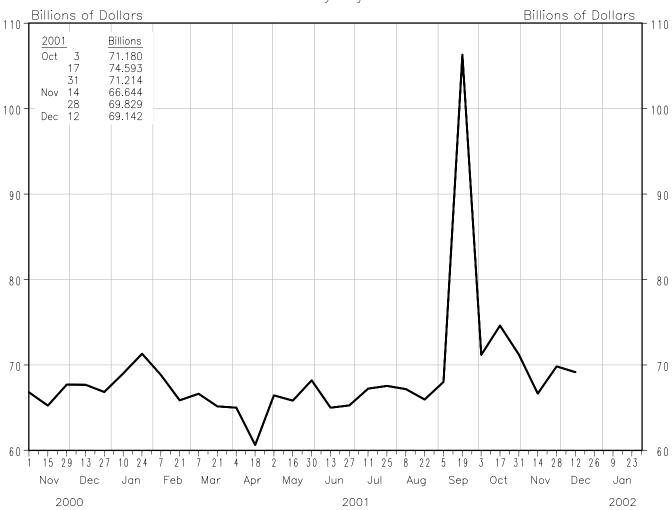


MZM is M2 (seasonally adjusted) minus total small denomination time deposits (seasonally adjusted), plus institutional money funds (seasonally adjusted), which are included in the non-M2 component of M3.

		Money	/ Zero	Matur	ity (M	ZM)			
-	Compour	Compounded annual rates of change, average of four weeks ending:							
To the average of four weeks ending:	12/18/00	3/19/01	5/14/01	6/18/01	7/16/01	8/20/01	9/17/01	10/15/01	
5/14/01	22.2								
6/18/01	22.5	22.1							
7/16/01	21.8	21.0	21.1						
8/20/01	19.5	17.5	15.7	11.2					
9/17/01	20.4	19.2	18.4	16.3	15.8				
10/15/01	22.1	21.7	22.0	21.3	22.6	33.8			
11/19/01	21.1	20.4	20.2	19.3	19.8	25.3	23.9		
12/17/01	21.3	20.8	20.7	20.1	20.6	25.0	24.0	17.7	

Adjusted Reserves

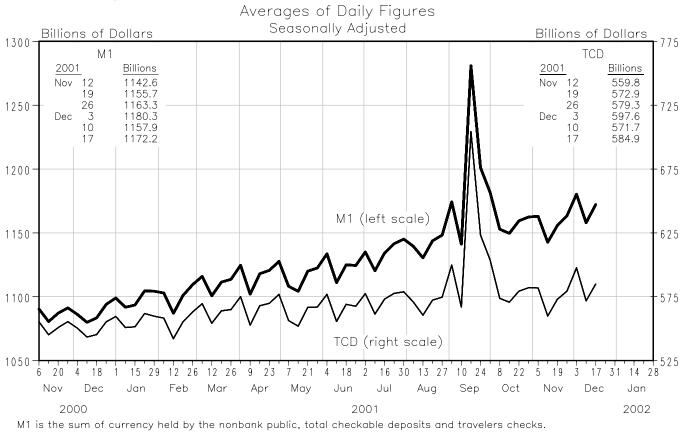
Seasonally Adjusted



Adjusted reserves is the difference between the adjusted monetary base and the currency component of M1.

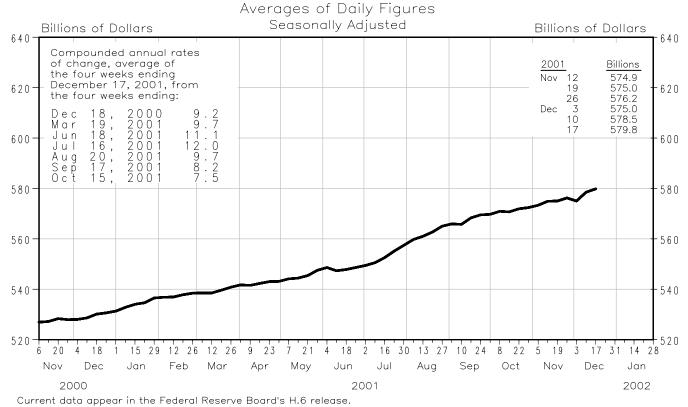
		Ac	ljusted	Rese	rves			
Τ	Compoun	Compounded annual rates of change, average of two maintenance periods ending:						
To the average of two maintenance periods ending:	12/13/00	3/7/01	5/16/01	6/13/01	7/11/01	8/8/01	9/5/01	10/17/01
5/16/01	-5.4							
6/13/01	-3.2	2.0						
7/11/01	-3.7	0.0	1.2					
8/8/01	-0.8	4.0	8.3	7.7				
9/5/01	-1.4	2.2	4.3	2.5	7.4			
10/17/01	9.1	16.8	25.9	29.8	42.6	50.8		
11/14/01	2.0	5.9	8.7	8.5	12.2	9.0	16.1	
12/12/01	2.7	6.4	9.0	8.9	12.0	9.4	14.6	-26.7

Money Stock(M1) and Total Checkable Deposits



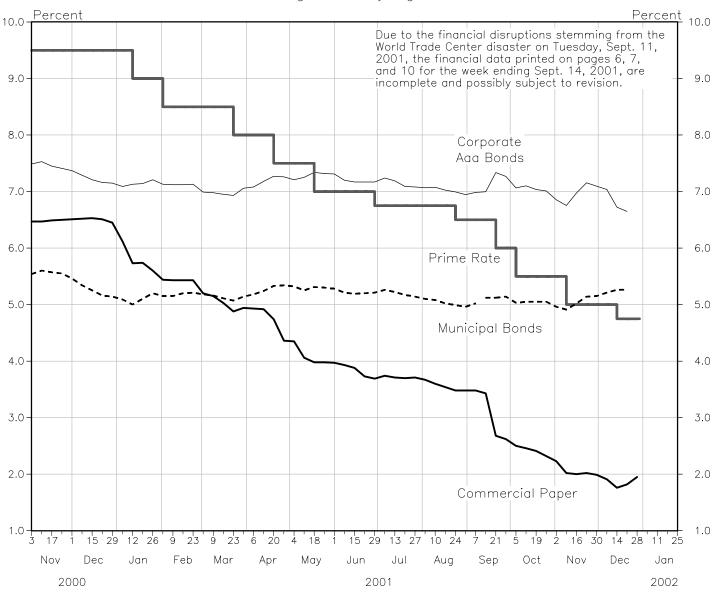
Total checkable deposits is the sum of demand deposits and other checkable deposits at depository institutions. Institutions. Current data appear in the Federal Reserve Board's H.6 release.

Currency Component of M1



Yields on Selected Securities

Averages of Daily Figures

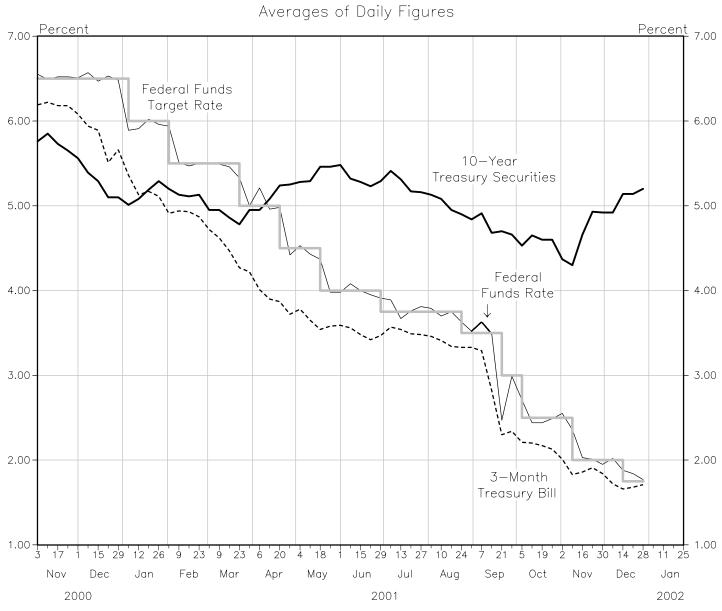


2001	30–Day Commercial Paper	90–Day CDs	90–Day Euro Dollars	Corporate Aaa Bonds	Corporate Baa Bonds	Municipal Bonds **
Oct 5	2.50	2.46	2.46	7.06	7.94	5.03
12	2.46	2.37	2.37	7.10	7.98	5.05
19	2.41	2.32	2.32	7.04	7.92	5.05
26	2.32	2.22	2.22	7.01	7.89	5.05
Nov 2	2.23	2.11	2.14	6.86	7.73	4.96
9	2.02	1.96	1.98	6.75	7.62	4.91
16	2.00	1.99	2.00	6.97	7.81	5.02
23	2.02	2.06	2.07	7.16	7.96	5.14
30	1.99	2.07	2.03	7.10	7.95	5.15
Dec 7	1.91	1.88	1.89	7.04	7.99	5.21
14	1.76	1.79	1.80	6.73	8.13	5.26
21	1.82	1.82	1.83	6.65	8.07	5.26
28	1.95	1.83	1.85	N.A.	N.A.	N.A.

Current data are from the Federal Reserve Board's H.15 release, and are averages of rates available for the week ending on December 28, 2001 .

** Bond Buyer's Average Index of 20 municipal bonds, Thursday data

Selected Interest Rates

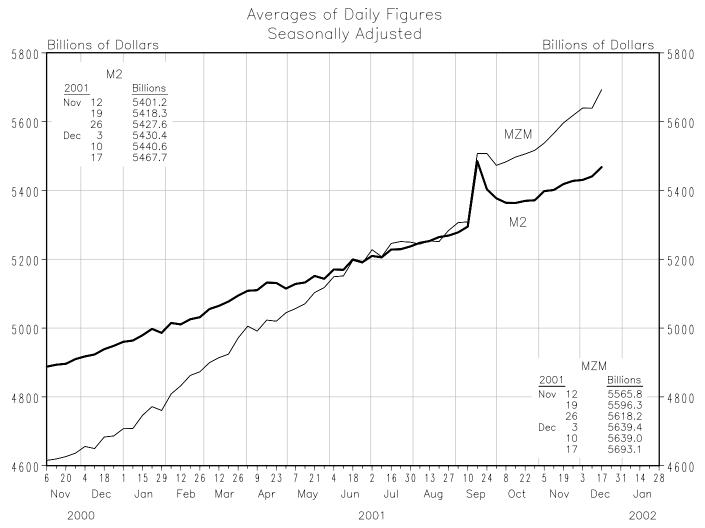


2001	Federal Funds **	3—Month Treasury Bill	2-Year Treasury Securities	5-Year Treasury Securities	10-Year Treasury Securities	30-Year Treasury Securities
Oct 5	2.71	2.21	2.76	3.88	4.53	5.33
12	2.44	2.20	2.80	3.99	4.65	5.40
19	2.44	2.17	2.78	3.94	4.60	5.35
26	2.49	2.13	2.72	3.94	4.60	5.32
Nov 2	2.55	2.01	2.49	3.73	4.37	5.02
9	2.36	1.83	2.40	3.58	4.30	4.85
16	2.03	1.86	2.83	3.97	4.66	5.12
23	2.01	1.91	3.05	4.25	4.93	5.32
30	1.95	1.84	3.03	4.25	4.92	5.33
Dec 7	2.02	1.72	3.02	4.23	4.92	5.38
14	1.88	1.66	3.08	4.41	5.14	5.54
21	1.84	1.68	3.15	4.45	5.14	5.49
28 *	1.77	1.71	3.24	4.52	5.20	5.51

Current data appear in the Federal Reserve Board's H.15 release, except for the federal funds target rate. * Averages of rates available

** Seven-day averages for week ending two days earlier than date shown

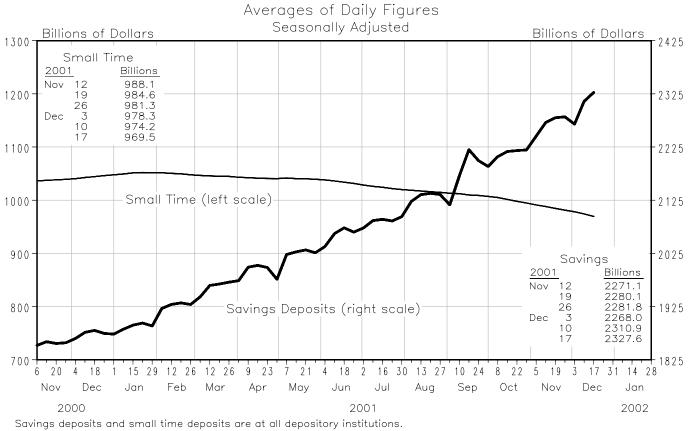
Money Stock(M2) and Money Zero Maturity



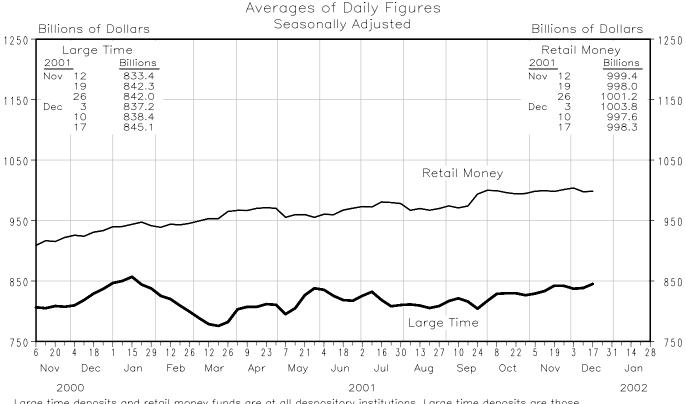
M2 is the sum of M1, savings (including money market deposit accounts), small time deposits and retail money funds. Current data appear in the Federal Reserve Board's H.6 release.

Money Stock (M2)									
Compounded annual rates of change, average of four weeks ending:									
To the average of four weeks ending:	12/18/00	3/19/01	5/14/01	6/18/01	7/16/01	8/20/01	9/17/01	10/15/01	
5/14/01	10.6								
6/18/01	10.3	9.3							
7/16/01	10.3	9.5	9.6						
8/20/01	10.1	9.3	9.3	9.3					
9/17/01	11.2	11.2	12.0	13.1	14.4				
10/15/01	11.3	11.2	11.9	12.7	13.6	16.7			
11/19/01	10.5	10.2	10.4	10.7	10.8	11.6	7.3		
12/17/01	10.6	10.3	10.5	10.8	10.9	11.5	8.5	7.1	

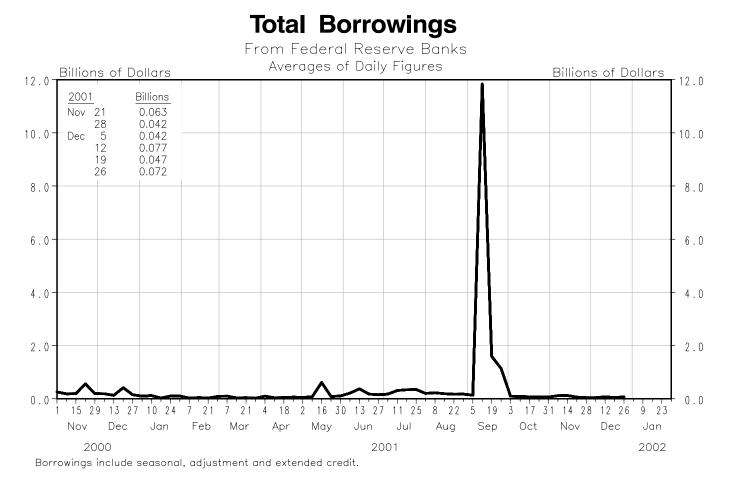
Savings and Small Time Deposits



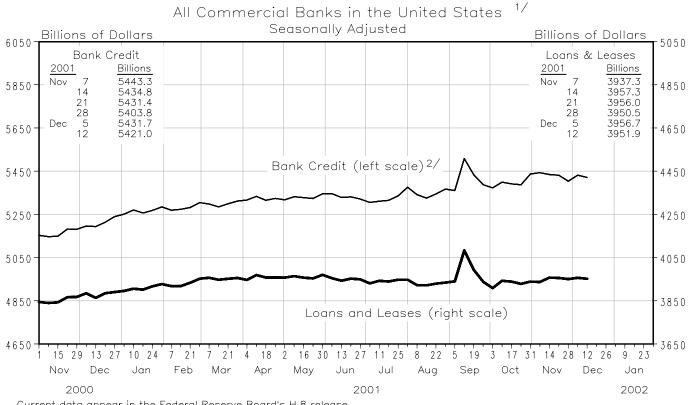
Large Time Deposits and Retail Money Funds



Large time deposits and retail money funds are at all despository institutions. Large time deposits are those issued in denominations of \$100,000 or more. Retail money funds were originally called general purpose and broker/dealer money market funds.



Bank Loans and Credit

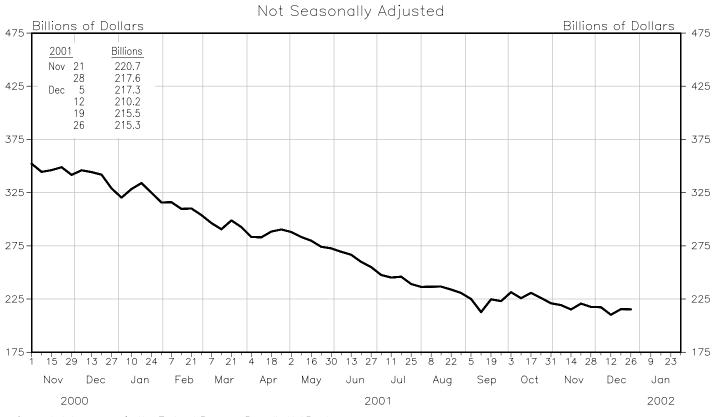


Current data appear in the Federal Reserve Board's H.8 release.

1/ Includes foreign-related institutions

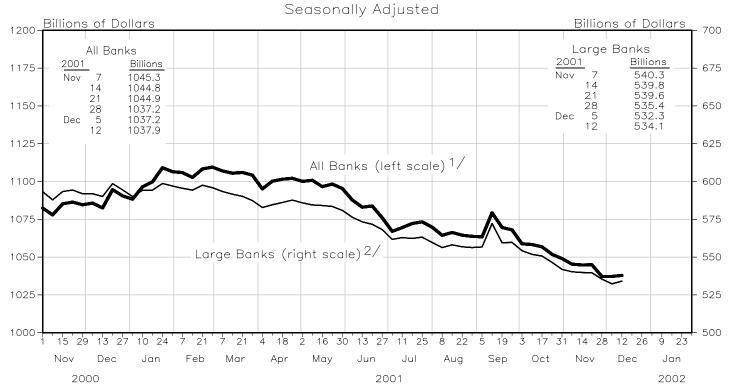
2/ Includes loans and leases and securities

Commercial Paper of Nonfinancial Companies



Current data appear in the Federal Reserve Board's H.15 release.

Commercial and Industrial Loans



Current data appear in the Federal Reserve Board's H.8 release.

1/ Includes foreign-related institutions

2/ Weekly reporting, domestically chartered banks

Trade-Weighted Exchange Rate Indexes

