

"U.S. Financial Data

DEC 31 1990

December 20, 1990

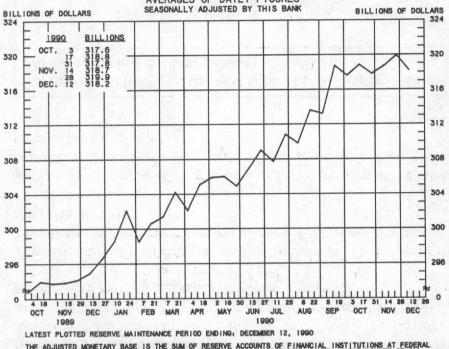
THE WEEK'S HIGHLIGHTS:

- The Federal Reserve Board approved a cut in the discount rate effective December 19 from 7 percent to 6.50 percent. This is the first change in the rate since February 1989.
- Industrial production fell at a 19 percent annual rate in November, following a 10.3 percent rate of decline in October. The capacity utilization rate dropped 1.5 percentage points in November to 80.9 percent, 2.9 percentage points below its July peak.
- The seasonally adjusted consumer price index rose at a 3.7 percent annual rate in November, after rising at an 8.9 percent rate during the previous three months.
- The producer price index rose at a 6.1 percent annual rate in November, following a 16.2 percent rate of increase during the previous three months.

Because of the holidays, the next issue of U.S. Financial Data will be published Friday, January 4, 1991.





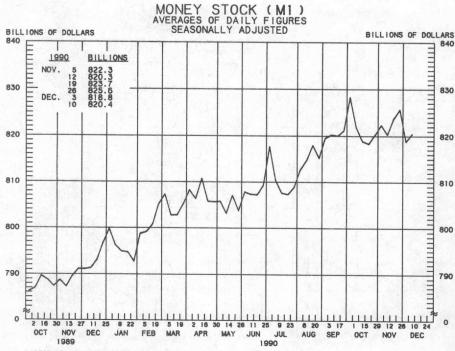


THE ADJUSTED MONETARY BASE IS THE SUM OF RESERVE ACCOUNTS OF FINANCIAL INSTITUTIONS AT FEDERAL RESERVE BANKS, CURRENCY IN CIRCULATION COURRENCY HELD BY THE PUBLIC AND IN THE VALUE OF ALL DEPOSITORY INSTITUTIONS) AND AN ADJUSTED MOSERVE RESERVE REQUIREMENT RATIO CHANGES. THE MAJOR SOURCE OF THE ADJUSTED MONETARY BASE IS FEDERAL RESERVE CREDIT. DATA ARE COMPUTED BY THIS BANK. A DETAILED DESCRIPTION OF THE ADJUSTED MONETARY SASE IS AVAILABLE FROM THIS BANK.

RECENT DATA ARE PRELIMINARY.

	A		UNDED AN		RY BASE ES OF CH E PERIOD			
	12/13/89	3/7/90	5/16/90	6/13/90	7/11/90	8/8/90	9/5/90	10/17/90
TO THE AVERAGE TWO MAINTENANCE PERIODS ENDING:	OF		75		+			
5/16/90 6/13/90 7/11/90 8/ 8/90 9/ 5/90 10/17/90 11/14/90 12/12/90	9.5 7.9 8.3 8.9 9.6 8.8	6.2 7.3 7.5 8.4 9.5 8.4 7.9	5.2 6.2 8.1 9.7 8.2 7.5	9.7 11.1 12.1 9.8 8.8	11.0 12.3 9.6 8.4	14.0 9.9 8.4	8.4 6.9	1.9





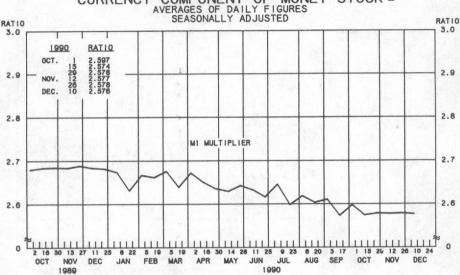
LATEST DATA PLOTTED WEEK ENDING: DECEMBER 10, 1990

CURRENT DATA APPEAR IN THE BOARD OF GOVERNORS' H.6 RELEASE.

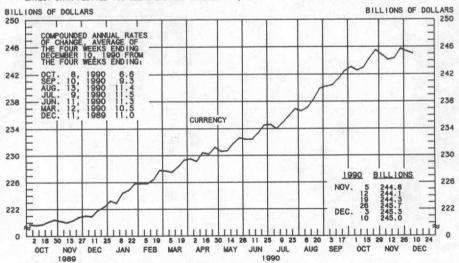
M1 IS THE SUM OF CURRENCY HELD BY THE NONBANK PUBLIC, DEMAND DEPOSITS, OTHER CHECKABLE
DEPOSITS AND TRAVELERS CHECKS.

	MONEY STOCK (MI)									
	COMPOUNDE	COMPOUNDED ANNUAL RATES OF CHANGE, AVERAGE OF FOUR WEEKS ENDING:								
	12/11/89	3/12/90	5/7/90	6/11/90	7/9/90	8/13/90	9/10/90	10/8/90		
TO THE AVERAGE OF FOUR WEEKS ENDING:										
5/ 7/90	5.1							9		
6/11/90 7/ 9/90	4.0	1.3	3.0							
8/13/90	3.8	2.1	1.9	3.2						
9/10/90	4.6	3.6	4.1	5.9	5.2					
10/ 8/90	4.9	3.0	4.7	6.3	5.9	9.9				
12/10/90	4.0	3.0	3.2	4.1 3.9	3.3	4.7	1.5	-0.5		
								0.0		





LATEST DATA PLOTTED TWO WEEKS ENDING: DECEMBER 10, 1990



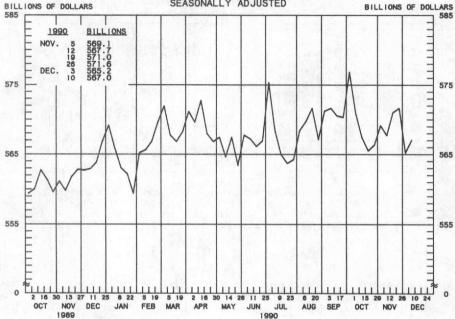
LATEST DATA PLOTTED WEEK ENDING: DECEMBER 10, 1990

1/ RATIO OF MONEY STOCK (MI) TO ADJUSTED MONETARY BASE

2/ CURRENT DATA APPEAR IN THE BOARD OF GOVERNORS' H.6 RELEASE.





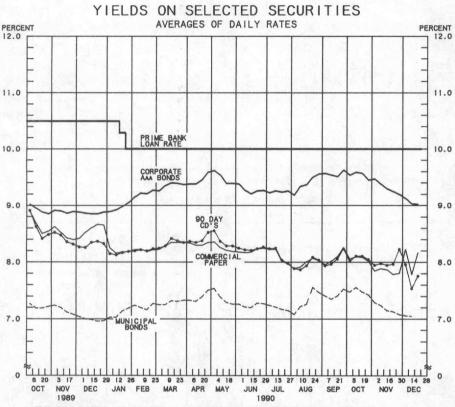


LATEST DATA PLOTTED WEEK ENDING: DECEMBER 10, 1990
TOTAL CHECKABLE DEPOSITS IS THE SUM OF DEMAND DEPOSITS AND OTHER CHECKABLE DEPOSITS AT ALL
DEPOSITORY INSTITUTIONS.

TOTAL CHECKABLE DEPOSITS

COMPOUNDED ANNUAL RATES OF CHANGE, AVERAGE OF FOUR WEEKS ENDING: 12/11/89 3/12/90 5/7/90 6/11/90 7/9/90 8/13/90 9/10/90 10/8/90

			0			0, 10, 00	0, 10, 00	10/0/00
TO THE AVERAGE OF FOUR WEEKS	E							
5/ 7/90	2.7							
6/11/90	1.4	-1.8						
7/ 9/90	2.0	0.1	0.5					
8/13/90	1.0	-1.0	-1.4	0.1				
9/10/90	1.9	0.5	0.9	2.9	1.2			
10/ 8/90	2.0	0.9	1.4	3.1	2.1	6.6		
11/12/90	0.9	-0.5	-0.5	0.3	-1.0	0.5	-3.2	
12/10/90	1.1	-0.1	0.0	0.8	-0.2	1.2	-1.2	-3.4



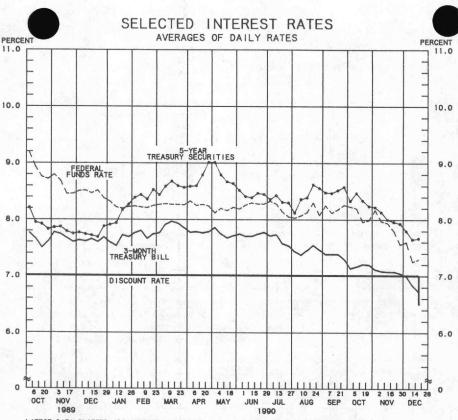
LATEST DATA PLOTTED	ARE	AVERAGES	OF	RATES	AVAILABLE	FOR	THE	WEEK	END ING t	DECEMBER	21,	1990.

1990	90 DAY CD"S	30-DAY COMMERCIAL PAPER	90-DAY BANKERS' ACCEPTANCES	CORPORATE AAA BONDS	CORPORATE BAA BONDS	MUNICIPAL BONDS #8K
OCT. 5 12 19 26 NOV. 2 9 16 23 30 DEC. 7 14 21 28	8.02 8.11 8.11 8.05 7.95 7.98 7.97 8.23 7.54 7.76	8.06 8.10 8.09 8.02 7.85 7.89 7.87 7.79 7.81 8.23 7.79 8.17	7.80 7.97 7.92 7.82 7.71 7.74 7.78 7.78 7.99 7.68 7.33	9.54 9.59 9.57 9.45 9.47 9.30 9.25 9.20 9.13 9.03 9.02	10.65 10.74 10.79 10.75 10.76 10.64 10.52 10.53 10.46 10.37	7.48 7.56 7.48 7.43 7.29 7.24 7.15 7.13 7.06 7.05 N.A.

NOTE: CURRENT DATA APPEAR IN THE BOARD OF GOVERNORS' H.15 RELEASE. # AVERAGES OF RATES AVAILABLE MODEX OF 20 MUNICIPAL BONDS, THURSDAY DATA MODE BOND BUTER'S AVERAGE INDEX OF 20 MUNICIPAL BONDS, THURSDAY DATA

N.A. - NOT AVAILABLE

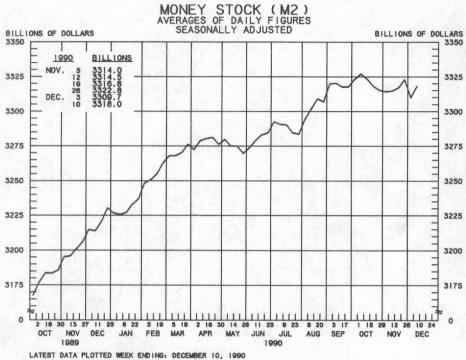




LATEST DATA PLOTTED ARE AVERAGES OF RATES AVAILABLE FOR THE WEEK ENDING: DECEMBER 21, 1990.

1990	FEDERAL FUNDS ###	3-MONTH TREASURY BILL	6-MONTH TREASURY BILL #989#	1-YEAR TREASURY BILL	5-YEAR TREASURY SECURITIES	LONG-TERM TREASURY SECURITIES
OCT. 5 12 19 26 NOV. 2 9 16 23 30 DEC. 7 14 21 **	8.23 8.20 7.96 7.99 8.17 7.97 7.94 7.80 7.56 7.60 7.25 7.29	7.13 7.16 7.20 7.19 7.11 7.08 7.07 7.07 7.04 6.83 6.72	7.21 7.21 7.22 7.16 7.13 7.05 7.05 7.05 6.96 6.96 6.74 6.77	7.07 7.12 7.09 7.02 6.93 6.84 6.84 6.83 6.78 6.64 6.55	8.33 8.47 8.34 8.24 8.22 8.13 8.00 7.96 7.93 7.80 7.65 7.67	8.87 9.07 8.92 8.82 8.71 8.54 8.50 8.48 8.35 8.16 8.22

NOTE: CURRENT DATA APPEAR IN THE BOARD OF GOVERNORS' H.15 RELEASE EXCLUDING LONG-TERM TREASURY SECURITIES WHICH ARE COMPUTED BY THIS BANK. TREASURY BILL YIELDS ARE ON A DISCOUNT BASIS. ### AVERAGES OF RATES AVAILABLE ENDING TWO DAYS EARLIER THAN DATE SHOWN #### FOR WEEK ENDING TWO DAYS EARLIER THAN DATE SHOWN

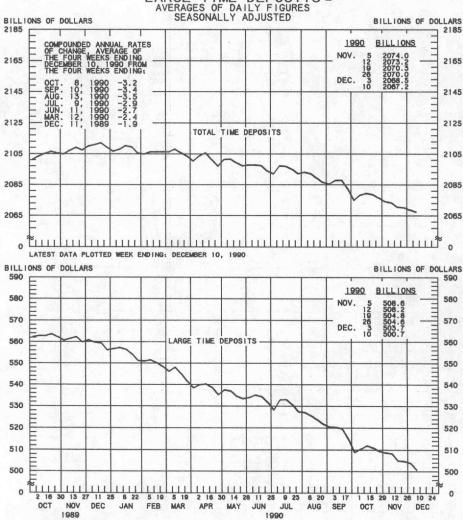


CURRENT DATA APPEAR IN THE BOARD OF GOVERNORS' H.6 RELEASE
M2 IS THE SUM OF MI, OVERNIGHT RPS ISSUED BY ALL COMMERCIAL BANKS, OVERNIGHT EURODOLLARS ISSUED
TO U.S. RESIDENTS BY FOREIGN BRANCHES OF U.S. BANKS, MONEY MARKET DEPOSIT ACCOUNTS, SAVINGS AND
SMALL TIME DEPOSITS, AND GENERAL PURPOSE AND BROKER/DEALER MONEY MARKET MUTUAL FUNDS. FOR MORE
DETAIL, SEE THE H.6 RELEASE.

	MONEY STOCK (M2)									
	COMPOUND	ED ANNUAL	RATES	OF CHANGE	, AVERA	GE OF FO	UR WEEKS	END ING:		
	12/11/89	3/12/90	5/7/90	6/11/90	7/9/90	8/13/90	9/10/90	10/8/90		
THE AVERAGE F FOUR WEEKS NO ING:										
5/ 7/90 6/11/90 7/ 9/90 8/13/90 9/10/90 10/ 8/90 11/12/90	5.5 4.1 4.3 3.8 4.4 4.3 3.6 3.4	1.3 2.3 2.0 3.1 3.1 2.4 2.2	1.5 1.4 3.1 3.1 2.1	3.0 4.9 4.5 3.0 2.6	4.7 4.2 2.5 2.1	6.1 3.0 2.4	0.2	-0.8		



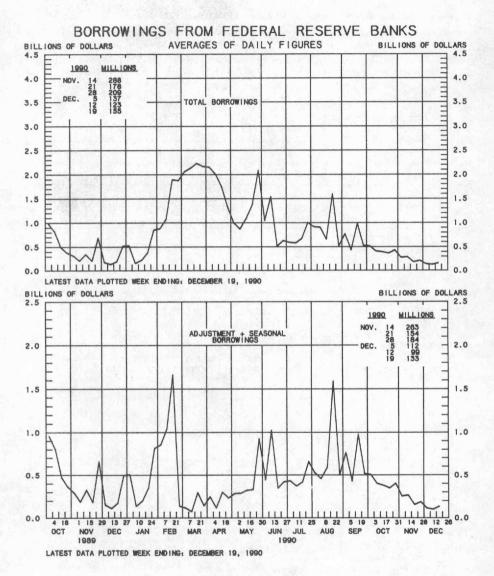
ALL DEPOSITORY INSTITUTIONS TOTAL TIME DEPOSITS 1/ LARGE TIME DEPOSITS 2/



LATEST DATA PLOTTED WEEK ENDING: DECEMBER 10, 1990

1/ TOTAL TIME IS THE SUM OF SAVINGS DEPOSITS, SMALL TIME DEPOSITS AND LARGE TIME DEPOSITS.

2/ TIME DEPOSITS ISSUED IN DENOMINATIONS OF \$100,000 OR MORE

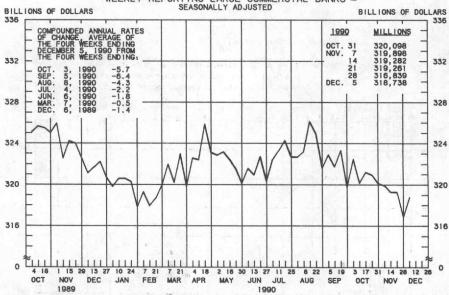






LATEST DATA PLOTTED WEEK ENDING: DECEMBER 12, 1990

BUSINESS LOANS ** (COMMERCIAL AND INDUSTRIAL) WEEKLY REPORTING LARGE COMMERCIAL BANKS **

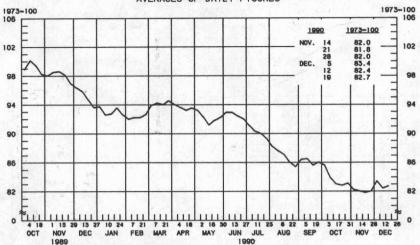


LATEST DATA PLOTTED WEEK ENDING: DECEMBER 5, 1990

1/ BUSINESS LOANS INCLUDE BANKERS' ACCEPTANCES AND COMMERCIAL PAPER.

2/ BANKS WITH DOMESTIC ASSETS GREATER THAN \$1.4 BILLION

DOLLAR'S TRADE-WEIGHTED EXCHANGE INDEX AVERAGES OF DAILY FIGURES



LATEST DATA PLOTTED WEEK ENDING: DECEMBER 19, 1990

NOTE: CURRENT DATA APPEAR IN THE BOARD OF GOVERNOR'S H. 10 RELEASE.

DATA ARE WEIGHTED AVERAGES OF THE FOREIGN-CURRENCY PRICE OF THE U.S. DOLLAR, COMPUTED USING 10 INDUSTRIAL COUNTRY CURRENCIES.

PREPARED BY FEDERAL RESERVE BANK OF ST. LOUIS

FIT LIBRA