RESEARCH LIBRARY

Federal Reserve_Bank Financial Data

JUL 1 9 1988

of St

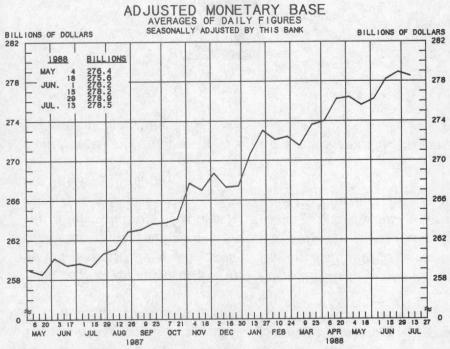
July 14, 1988

THE WEEK'S HIGHLIGHTS:

- On July 14, the major commercial banks raised their prime lending ~ rate from 9 percent to 9.50 percent.
- Retail sales rose at a 6.7 percent annual rate in June, following an 1 increase of 3.1 percent in May, and were up 5 percent from June of last year.
- The unemployment rate declined 0.3 percentage points to 5.3 percent 1 in June, down from 6.1 percent in June 1987.
- Total civilian employment rose at a 9 percent rate in June and was ~ up 2.4 percent from a year earlier. The unusually large gain was partly the result of a household survey week that occurred relatively late in June, allowing more time for students, graduates and seasonal workers to find jobs. About 75 percent of the June increase was in the 16-24 age group.
- Nonfarm payroll employment rose at a 4 percent rate in June, up 3.7 percent from June 1987.



Views expressed do not necessarily reflect official positions of the Federal Reserve System. Digitized for FRASER http://fraser.stlouisfed.org eral Reserve Bank of St. Louis



LATEST PLOTTED RESERVE MAINTENANCE PERIOD ENDING: JULY 13, 1988

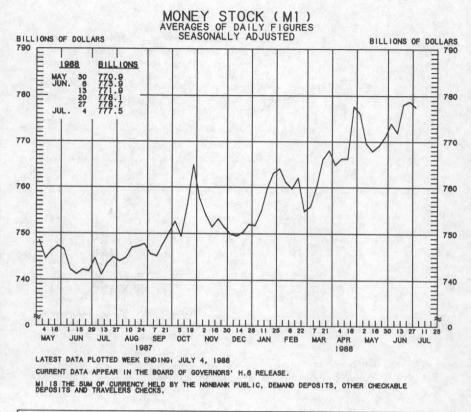
THE ADJUSTED MONETARY BASE IS THE SUM OF RESERVE ACCOUNTS OF FINANCIAL INSTITUTIONS AT FEDERAL RESERVE BANKS, CURRENCY IN CIRCULATION CURRENCY HELD BY THE PUBLIC AND IN THE VALITS OF ALL DEPOSITORY INSTITUTIONS) AND AN ADJUSTEMENT FOR RESERVE REQUIREMENT RATIO CHANGES. THE MAJOR SOURCE OF THE ADJUSTED MONETARY BASE IS FEDERAL RESERVE CREDIT. DATA ARE COMPUTED BY THIS BANK. A DETAILED DESCRIPTION OF THE ADJUSTED MONETARY BASE IS AVAILABLE FROM THIS BANK.

RECENT DATA ARE PRELIMINARY.

ADJUSTED MONETARY BASE

	P	VERAGE C	F TWO MA	INTENANC	E PERIOD	SENDING	•	
	7/15/87	10/7/87	12/16/87	1/13/88	2/10/88	3/9/88	4/6/88	5/18/88
TWO MAINTENANG	E							
12/16/87 1/13/88 2/10/88 3/ 9/88 4/ 6/88 5/18/88	7.9 7.5 8.9 7.5 7.6 7.6	7.8 10.1 7.6 7.8 7.7	11.7 6.6 7.2 7.2	7.2 7.8 7.6	2.9 4.7	7.9		
6/15/88 7/13/88	7.4 7.4	7.5 7.5	7.0 7.0	7.3 7.3	5.0 5.4	7.3 7.3	6.6 6.8	6.5

PREPARED BY FEDERAL RESERVE BANK OF ST. LOUIS



				IONEY STOC	SK (MI)			
「「「「「	COMPOUNDED	ANNUAL	RATES	OF CHANGE	E, AVERA	GE OF FO	UR WEEKS	ENDING
	7/6/87	0/5/87	12/7/87	1/4/88	2/1/88	3/7/88	4/4/88	5/2/88
TO THE AVERAGE OF FOUR WEEKS ENDING:								
12/ 7/87 1/ 4/88 2/ 1/88 3/ 7/88 4/ 4/88 5/ 2/88 6/ 6/88 7/ 4/88	2.9 2.2 4.2 3.1 4.0 4.7 4.1 4.6	1.0 4.8 2.9 4.3 5.3 4.3 5.0	8.0 3.6 5.6 6.8 5.1 5.9	5.7 7.7 8.7 6.3 7.0	3.4 6.0 3.8 5.1	12.1 6.6 7.7	4.3	3.9

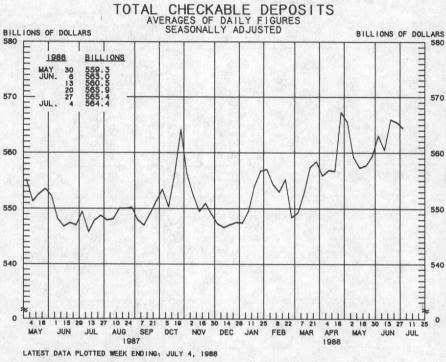
PREPARED BY FEDERAL RESERVE BANK OF ST. LOUIS

MONEY MULTIPLIER V COMPONENT OF MONEY STOCK 2/ AVERAGES OF DAILY FIGURES SEASONALLY ADJUSTED CURRENCY RATIO RATIO 3.1 3.1 1988 RATIO 2.775 2.811 2.790 2.788 2.779 2.791 APR. 18 1030 3.0 JUN. 3.0 2.9 MI MULTIPLIER 2.9 2.8 2.8 111 111 1111 111 111 LILL 111 111 1111 111 111 11 0 0 7 21 5 19 2 16 30 14 28 11 25 8 22 7 21 4 18 16 30 13 27 11 25 10 24 1 15 29 13 27 4 18 JUN JUL SEP NOV DEC JAN FEB MAR APR MAY MAY JUN JUL AUG OCT 1988 1987 LATEST DATA PLOTTED TWO WEEKS ENDING: JUNE 27, 1988 BILLIONS OF DOLLARS BILLIONS OF DOLLARS 212 212 COMPOUNDED ANNUAL RATES OF CHANGE, AVERAGE OF THE FOUR WEEKS ENDING JULY 4, 1988 FROM THE FOUR WEEKS ENDING: 208 208 7797899 2471456 204 204 JAN 200 200 CURRENCY 196 196 192 BILLIONS 1988 192 204.2 203.5 204.1 204.9 MAY JUN. 30 132027 188 188 206.1 JUL. mhunhuhu 7 21 5 19 2 16 30 14 28 11 25 1111 111 111 ĨШ 1111 111 1111 0 0 4 18 APR 25 8 22 7 21 16 13 27 30 13 4 18 15 29 27 10 24 AUG SEP OCT NOV DEC JAN FEB MAR MAY JUN JUL MAY JUN JUL 1988 1987 LATEST DATA PLOTTED WEEK ENDING: JULY 4, 1988

1/ RATIO OF MONEY STOCK (MI) TO ADJUSTED MONETARY BASE

2/ CURRENT DATA APPEAR IN THE BOARD OF GOVERNORS" H.6 RELEASE.

PREPARED BY FEDERAL RESERVE BANK OF ST. LOUIS



TOTAL CHECKABLE DEPOSITS IS THE SUM OF DEMAND DEPOSITS AND OTHER CHECKABLE DEPOSITS AT ALL DEPOSITORY INSTITUTIONS.

			TOTAL	CHECKABL	E DEPOS	ITS		
	COMPOUNDED	ANNUAL	RATES O	F CHANGE	AVERAG	E OF FO	JR WEEKS	ENDING:
	7/6/87 1	0/5/87	12/7/87	1/4/88	2/1/88	3/7/88	4/4/88	5/2/88
O THE AVERAGE F FOUR WEEKS								
12/ 7/87 1/ 4/88 2/ 1/88 3/ 7/88 4/ 4/88 5/ 2/88	0.6 -0.2 2.1 1.0 2.1 3.1 2.3	-2.2 2.3 0.6 2.2 3.6 2.5 3.4	6.3 1.8 4.0 5.7 3.7 4.8	4.6 6.7 8.3 5.3 6.3	1.9 5.4 2.6 4.2	12.5 5.8 7.2	3.4 5.9	2.6

PREPARED BY FEDERAL RESERVE BANK OF ST. LOUIS

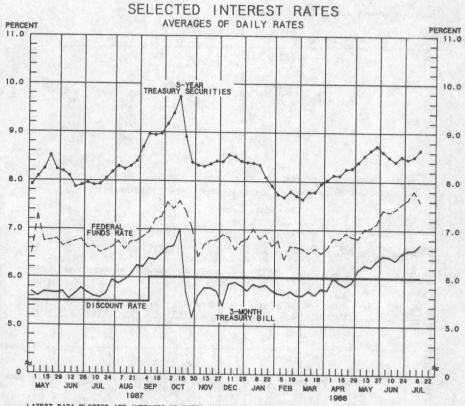
YIELDS ON SELECTED SECURITIES AVERAGES OF DAILY RATES PERCENT PERCENT 12.0 12.0 11.0 CORPORATE AAA BONDS 11.0 10.0 10.0 9.0 PRIME BANK 9.0 MUNICIPAL 8.0 8.0 7.0 90 DAY 7.0 COMMERCIAL PAPER 6.0 6.0 0 ĽI 111 1111 11 11 1111 111 1 1 111 11 0 15 29 12 26 10 24 7 21 4 18 2 18 30 13 27 22 5 19 4 18 1 15 13 2 10 24 8 29 22 MAY JUN JUL AUG SEP OCT NOV DEC JAN FEB MAR APR MAY JUN JUL 1987 1988 LATEST DATA PLOTTED ARE AVERAGES OF RATES AVAILABLE FOR THE WEEK ENDING: JULY 15, 1988.

1988	90 DAY CD*S	30-DAY COMMERCIAL PAPER	90-DAY BANKERS" ACCEPTANCES	CORPORATE AAA BONDS	CORPORATE BAA BONDS	MUNICIPAL BONDS NOK
MAY 6 13 20 27 JUNE 3 10 17 JULY 1 24 15 25 29	7.09 7.22 7.25 7.34 7.50 7.45 7.45 7.45 7.62 7.76 7.87	6.89 7.06 7.08 7.38 7.36 7.35 7.43 7.56 7.60 7.84	6.96 7.11 7.22 7.34 7.33 7.33 7.43 7.43 7.48 7.59 7.72	9.78 9.85 9.94 10.01 10.00 9.93 9.80 9.79 9.82 9.84 9.90	10.96 11.01 11.07 11.11 11.08 10.97 10.94 10.97 11.02 11.08	7.84 7.85 7.97 7.96 7.87 7.78 7.78 7.73 7.77 7.74 7.75 N.A.

NOTE: CURRENT DATA APPEAR IN THE BOARD OF GOVERNORS' H.15 RELEASE. * AVERAGES OF RATES AVAILABLE *** BOND BUYER'S AVERAGE INDEX OF 20 MUNICIPAL BONDS, THURSDAY DATA

N.A. - NOT AVAILABLE

PREPARED BY FEDERAL RESERVE BANK OF ST. LOUIS



LATEST DATA PLOTTED ARE AVERAGES OF RATES AVAILABL	FOR	THE	WEEK	ENDING:	JULY	15.	1988	8.
--	-----	-----	------	---------	------	-----	------	----

1988	FEDERAL FUNDS ###	3-MONTH TREASURY BILL	6-MONTH TREASURY BILL MORE	I-YEAR TREASURY BILL	5-YEAR TREASURY SECURITIES	LONG-TERM TREASURY SECURITIES
MAY 6 13 20 27 JUNE 3 10 17 24 JULY 1 8 15 29	6.82 7.02 7.14 7.14 7.37 7.43 7.54 7.63 7.81 7.59	6.16 6.22 6.35 6.43 6.36 6.50 6.57 6.58 6.69	6.41 6.51 6.70 6.71 6.83 6.72 6.67 6.83 6.75 6.71 6.99	6.75 6.85 6.91 7.07 7.08 6.97 6.97 6.91 7.02 7.01 7.11 7.23	8.39 8.53 8.64 8.73 8.61 8.50 8.41 8.52 8.46 8.51 8.65	9.15 9.23 9.38 9.44 9.25 9.15 9.08 9.12 9.06 9.17 9.29

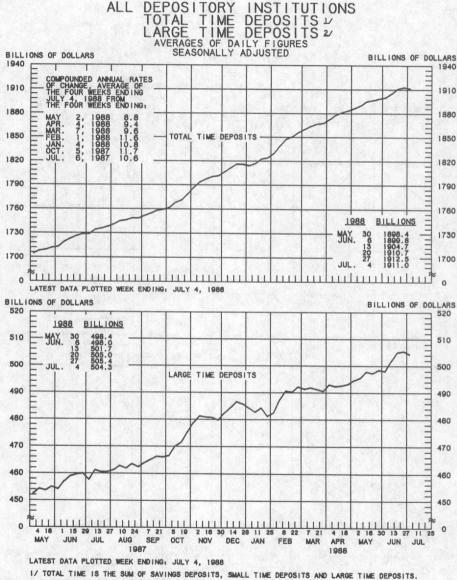
NOTE: CURRENT DATA APPEAR IN THE BOARD OF GOVERNORS' H.IS RELEASE EXCLUDING LONG-TERM TREASURY SECURITIES WHICH ARE COMPUTED BY THIS BANK. TREASURY BILL YIELDS ARE ON A DISCOUNT BASIS. WAR SEVEN-DAY AVERAGES FOR WEEK ENDING TWO DAYS EARLIER THAN DATE SHOWN WARK AUCTION AVERAGES FOR WEEK ENDING TWO DAYS EARLIER THAN DATE SHOWN

PREPARED BY FEDERAL RESERVE BANK OF ST. LOUIS

MONEY STOCK (M2) AVERAGES OF DAILY FIGURES SEASONALLY ADJUSTED BILLIONS OF DOLLARS BILLIONS OF DOLLARS 3050 3050 1 T 1988 BILLIONS 3010.3 3018.2 3013.2 3017.7 3019.2 3022.9 30 6 13 20 27 3025 MAY JUN. 3025 3000 3000 JUL . 2975 2975 -2950 2950 2925 2925 -2900 2900 2875 2875 2850 2850 $\overline{\mathcal{L}}$ 27 10 24 7 21 5 19 2 16 30 14 28 11 25 8 22 7 21 4 18 AUG SEP OCT NOV DEC JAN FEB MAR APR IIIT 1111 111 1 15 29 13 27 0 11 0 4 18 2 16 30 13 27 11 25 4 18 MAY JUN JUL JUN JUL MAY 1987 1988 LATEST DATA PLOTTED WEEK ENDING: JULY 4, 1988 CURRENT DATA APPEAR IN THE BOARD OF GOVERNORS' H.6 RELEASE M2 IS THE SUM OF MI, OVERNIGHT RPS ISSUED BY ALL COMMERCIAL BANKS, OVERNIGHT EURODOLLARS ISSUED TO U.S. RESIDENTS BY FOREIGN BRANCHES OF U.S. BANKS, MONEY MARKET DEPOSIT ACCOUNTS, SAVINGS AND SMALL TIME DEPOSITS, AND GENERAL PURPOSE AND BROKER/DEALER MONEY MARKET MUTUAL FUNDS. FOR MORE DETAIL, SEE THE H.6 RELEASE. MONEY STOCK (M2)

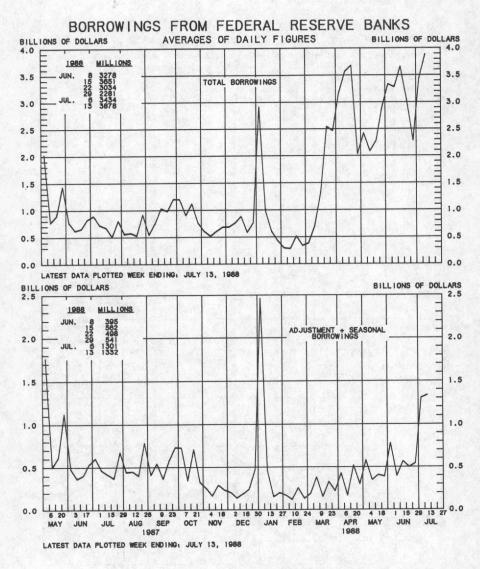
COMPOUNDED ANNUAL RATES OF CHANGE, AVERAGE OF FOUR WEEKS ENDING: 10/5/87 12/7/87 1/4/88 2/1/88 3/7/88 4/4/88 5/2/88 7/6/87 TO THE AVERAGE OF FOUR WEEKS ENDING: 12/ 7/87 3.8 3.7 4.7 5.8 6.1 5.9 2.6 4.8 5.4 6.3 6.6 6.5 6.2 1/ 4/88 7.4 7.5 8.4 8.5 7.9 7.4 2/ 1/88 9.6 3/ 7/88 4/ 4/88 5/ 2/88 6/ 6/88 7/ 4/88 10.1 9.8 9.3 10.1 8.3 7.3 9.1 8.1 7.0 8.9 4.9 8.1 7.4

PREPARED BY FEDERAL RESERVE BANK OF ST. LOUIS

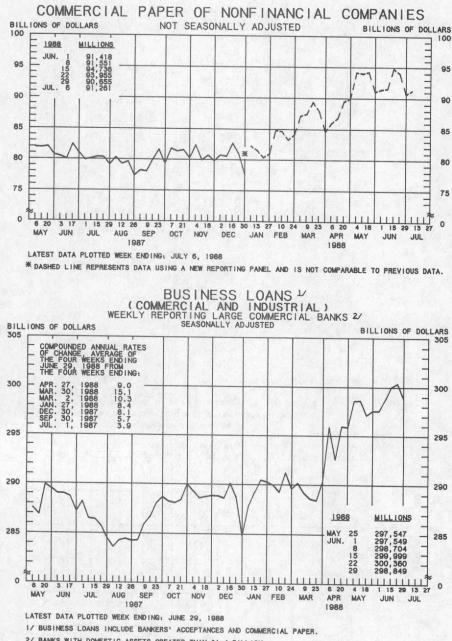


2/ TIME DEPOSITS ISSUED IN DENOMINATIONS OF \$100,000 OR MORE

PREPARED BY FEDERAL RESERVE BANK OF ST. LOUIS

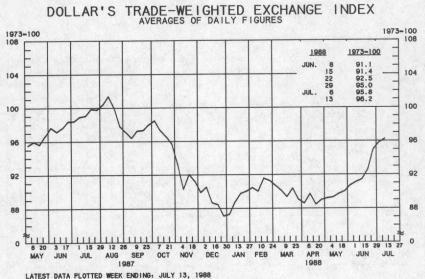


PREPARED BY FEDERAL RESERVE BANK OF ST. LOUIS



2/ BANKS WITH DOMESTIC ASSETS GREATER THAN \$1.4 BILLION

PREPARED BY FEDERAL RESERVE BANK OF ST. LOUIS



NOTE: CURRENT DATA APPEAR IN THE BOARD OF GOVERNOR'S H. 10 RELEASE.

DATA ARE WEIGHTED AVERAGES OF THE FOREIGN-CURRENCY PRICE OF THE U.S. DOLLAR, COMPUTED USING 10 INDUSTRIAL COUNTRY CURRENCIES.

PREPARED BY FEDERAL RESERVE BANK OF ST. LOUIS

Digitized for FRASER http://fraser.stlouisfed.org ederal Reserve Bank of St. Louis

1