

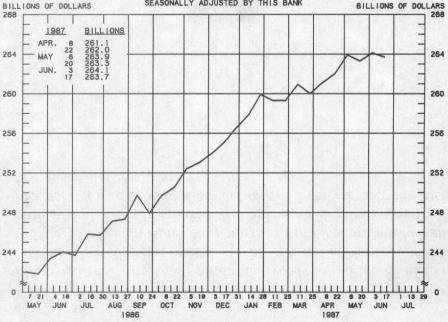
# THE WEEK'S HIGHLIGHTS:

- M1 fell by \$1 billion during the week ending June 15.
- The U.S. consumer price index (CPI) increased 0.3 percent in May or at a 4 percent compounded annual rate. The CPI has risen at an average annual rate of 5.6 percent during the first five months of 1987. This compares to a 1.2 percent annual rate of increase for all of 1986.
- Manufacturers' new orders for durable goods were \$106.85 billion in May. This followed a revised estimate of new durable goods orders of \$106.93 billion in April. New orders in April had previously been estimated at \$106.23 billion. New orders for durable goods have increased at a compounded annual rate of 2 percent over the first five months of this year.



Views expressed do not necessarily reflect official positions of the Federal Reserve System. http://fraser.stlouisfed.org Federal Reserve Bank of St. Louis





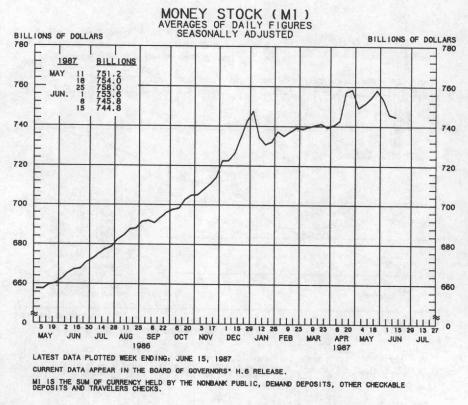
LATEST PLOTTED RESERVE MAINTENANCE PERIOD ENDING: JUNE 17, 1987

THE ADJUSTED MONETARY BASE IS THE SUM OF RESERVE ACCOUNTS OF FINANCIAL INSTITUTIONS AT FEDERAL RESERVE BANKS, CURRENCY IN CIRCULATION (CURRENCY HELD BY THE PUBLIC AND IN THE VAULTS OF ALL DEPOSITORY INSTITUTIONS) AND AN ADJUSTED MORE RESERVE REGUIREMENT RATIO CHANGES. THE MAJOR SOURCE OF THE ADJUSTED MONETARY BASE IS FEDERAL RESERVE CREDIT. DATA ARE COMPUTED BY THIS BANK. A DETAILED DESCRIPTION OF THE ADJUSTED MONETARY BASE IS AVAILABLE FROM THIS BANK.

RECENT DATA ARE PRELIMINARY.

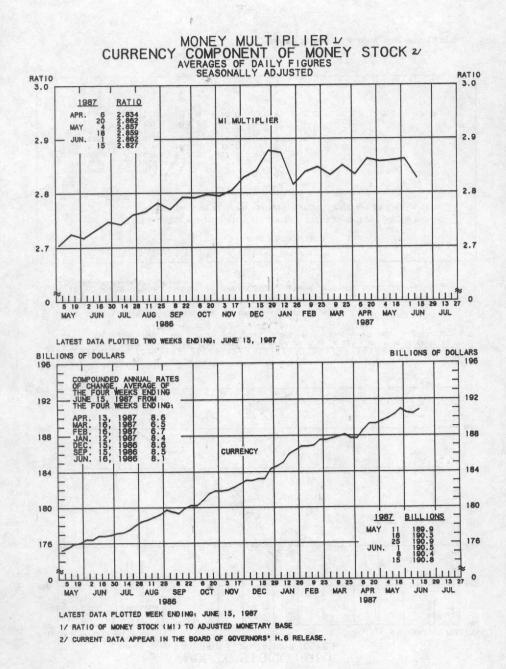
# ADJUSTED MONETARY BASE COMPOUNDED ANNUAL RATES OF CHANGE, AVERAGE OF TWO MAINTENANCE PERIODS ENDING: 6/18/86 9/10/86 11/19/86 12/17/86 1/14/87 2/11/87 3/11/87 4/22/87 TO THE AVERAGE TWO MAINTENANCE PERIODS ENDING: OF 8.9 9.1 9.8 11/19/86 9.3 12/17/86 12.2 1/14/87 13.8 9.9 8.3 8.7 7.5 10.1 2/11/87 9.3 9.6 7.6 6.5 7.4 6.3 3/11/87 8.5 8.8 7.8 4.1 5.8 4.9 4/22/87 5/20/87 8.9 8.9 7.2 6/17/87 5.9 8.1

PREPARED BY FEDERAL RESERVE BANK OF ST. LOUIS

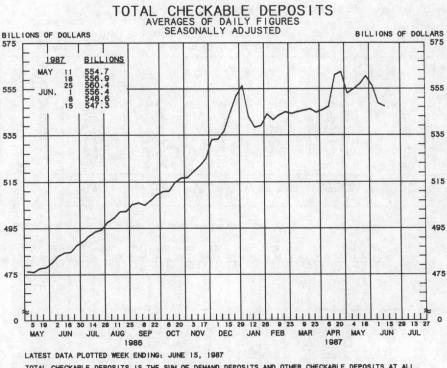


			1	NONEY STO	CK (M1)			
	COMPOUND	ED ANNUA	L RATES	OF CHANG	E, AVERA	GE OF FO	OUR WEEKS	ENDING:
	6/16/86	9/15/86	11/17/86	12/15/86	1/12/87	2/16/87	3/16/87	4/13/87
TO THE AVERAGE OF FOUR WEEKS ENDING:								
11/17/86 12/15/86 1/12/87 2/16/87	16.1 18.1 20.6	19.1 23.3	33.9					
3/16/87	16.4	16.0	17.0	11.7	-0.1			
4/13/87 5/18/87	14.2	13.0 13.8	12.3 13.5	8.5 10.8	0.7 5.4	5.0 10.1	11.3	
6/15/87	13.1	11.8	10.9	8.3	3.6	6.5	6.2	7.9

PREPARED BY FEDERAL RESERVE BANK OF ST. LOUIS



PREPARED BY FEDERAL RESERVE BANK OF ST. LOUIS



TOTAL CHECKABLE DEPOSITS IS THE SUM OF DEMAND DEPOSITS AND OTHER CHECKABLE DEPOSITS AT ALL DEPOSITORY INSTITUTIONS.

			TOTA	L CHECKAE	BLE DEPOS	SITS		
	COMPOUND	ED ANNUA	L RATES	OF CHANG	E, AVERA	GE OF FO	OUR WEEKS	S ENDING:
	6/16/86	9/15/86	11/17/86	12/15/86	1/12/87	2/16/87	3/16/87	4/13/87
TO THE AVERAGE OF FOUR WEEKS ENDING:	E							
11/17/86 12/15/86 1/12/87	19.3 22.1 25.6	23.5 29.4	44.6					
2/16/87 3/16/87 4/13/87	19.3 18.0 16.5	18.4 16.6 14.6	19.3 16.3 13.6	11.5 10.1 8.3	-4.1	4.9		
5/18/87 6/15/87	17.1 14.9	15.7 13.0	15.2 11.8	11.4 8.2	4.2 1.9	11.3 6.5	13.2 6.2	7.9

PREPARED BY FEDERAL RESERVE BANK OF ST. LOUIS

.

AVERAGES OF DAILY RATES PERCENT PERCENT 11.0 11.0 10.0 10.0 9.0 CORPORATE AAA BONDS 9.0 8.0 8.0 PRIME BANK 1 7.0 7.0 MUNICIPAL COMMERCIAL 6.0 6.0 90 DAY 5.0 5.0 111 0 0 2 16 30 13 27 8 22 5 19 14 28 12 10 24 11 25 3 17 31 21 6 20 Ř 3 1 15 12 MAY JUN JUL AUG SEP OCT NOV DEC JAN MAR APR MAY FEB JUN JUL 1986 1987 LATEST DATA PLOTTED ARE AVERAGES OF RATES AVAILABLE FOR THE WEEK ENDING: JUNE 26, 1987.

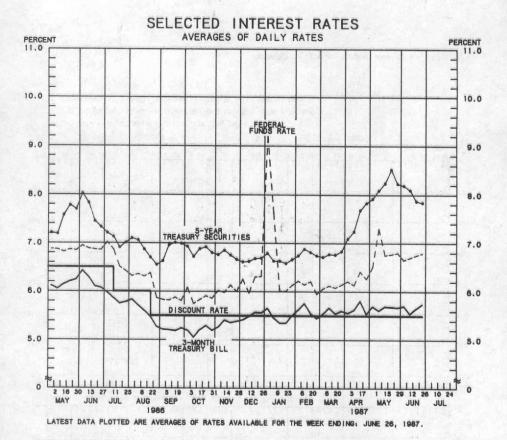
1987	90 DAY CD"S	30-DAY COMMERCIAL PAPER	90-DAY BANKERS" ACCEPTANCES	CORPORATE AAA BONDS	CORPORATE BAA BONDS	MUNICIPAL BONDS ###
MAY 1 8 22 29 JUNE 5 12 19 26 # JULY 3 17 24 31	6.78 6.85 6.89 7.23 7.03 6.98 6.98 6.88 6.89	6.59 6.76 6.78 6.94 6.88 6.85 6.85 6.85 6.87	6.70 6.84 7.16 6.98 6.98 6.90 6.83 6.79 6.80	9.21 9.25 9.49 9.40 9.38 9.36 9.29 9.25	10.37 10.45 10.62 10.58 10.61 10.58 10.48 10.43	7.85 7.86 7.82 8.03 8.03 7.97 7.83 7.63 N.A.

NOTE: CURRENT DATA APPEAR IN THE BOARD OF GOVERNORS\* H.15 RELEASE. # AVERAGES OF RATES AVAILABLE sm BOND BUYER'S AVERAGE INDEX OF 20 MUNICIPAL BONDS, THURSDAY DATA

N.A. - NOT AVAILABLE

PREPARED BY FEDERAL RESERVE BANK OF ST. LOUIS

YIELDS ON SELECTED SECURITIES



1987	FEDERAL FUNDS NEW	3-MONTH TREASURY BILL	6-MONTH TREASURY BILL MON	1-YEAR TREASURY BILL	5-YEAR TREASURY SECURITIES	LONG-TERM TREASURY SECURITIES
MAY 1 8 222 29 JUNE 5 12 12 19 26 <b>*</b> 10 10 17 24 31	6.50 7.305 6.77 6.80 6.65 6.70 6.75 6.79	5.69 5.61 5.68 5.67 5.57 5.55 5.65 5.74	6.14 6.16 5.74 6.34 6.18 6.10 5.99 5.95 5.93	6.31 6.39 6.54 6.71 6.48 6.44 6.36 6.29 6.31	7.92 8.09 8.24 8.52 8.23 8.19 8.10 7.87 7.84	8.63 8.73 9.10 8.79 8.85 8.77 8.55 8.55 8.56

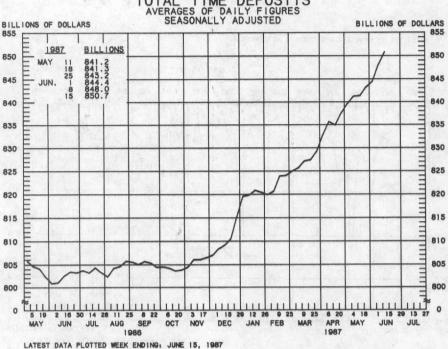
NOTE: CURRENT DATA APPEAR IN THE BOARD OF GOVERNORS" H.IS RELEASE EXCLUDING LONG-TERM TREASURY SECURITIES WHICH ARE COMPUTED BY THIS BANK. TREASURY BILL YIELDS ARE ON A DISCOUNT BASIS. WAY SECURING AVERAGES FOR WEEK ENDING TWO DAYS EARLIER THAN DATE SHOWN WARK AUCTION AVERAGES FOR WEEK ENDING TWO DAYS EARLIER THAN DATE SHOWN

PREPARED BY FEDERAL RESERVE BANK OF ST. LOUIS

## COMMERCIAL BANK SMALL TIME DEPOSITS 1/ LARGE TIME DEPOSITS 2/ AVERAGES OF DAILY FIGURES SEASONALLY ADJUSTED BILLIONS OF DOLLARS BILLIONS OF DOLLARS 410 410 BILLIONS 1987 MAY 356.5 356.9 357.3 357.9 358.6 359.7 11 400 400 18 JUN. . 15 390 390 . SMALL TIME DEPOSITS 380 380 -\_ 370 370 360 360 350 350 111 1 111 1111 11 1111 111 0 0 LATEST DATA PLOTTED WEEK ENDING: JUNE 15, 1987 BILLIONS OF DOLLARS BILLIONS OF DOLLARS 320 320 BILLIONS 1987 310.5 310.0 311.1 311.3 313.9 315.7 MAY 315 315 18 25 . JUN. -15 310 310 305 305 -LARGE TIME DEPOSITS 300 300 295 295 290 290 13 27 111 111 1111 111 111 111 1111 Ľ 0 0 8 22 6 20 3 17 1 15 29 12 26 9 23 9 23 6 20 4 18 15 29 13 5 19 30 14 28 11 25 2 16 SEP OCT NOV DEC JAN FEB MAR APR MAY JUN JUL MAY JUN JUL AUG 1987 1986

LATEST DATA PLOTTED WEEK ENDING: JUNE 15, 1987 1/ TIME DEPOSITS ISSUED IN DENOMINATIONS OF LESS THAN \$100,000 2/ TIME DEPOSITS ISSUED IN DENOMINATIONS OF \$100,000 OR MORE

PREPARED BY FEDERAL RESERVE BANK OF ST. LOUIS

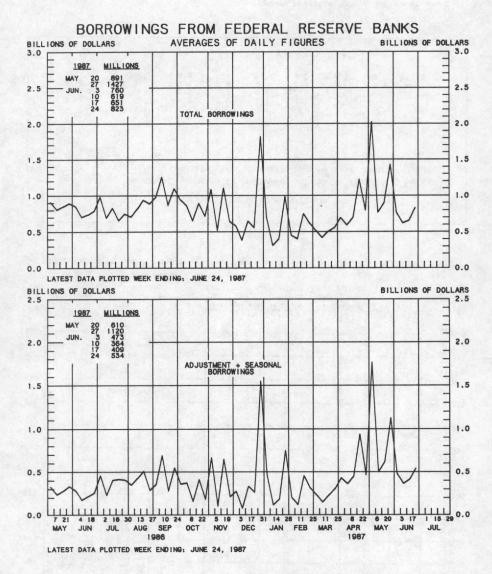


# COMMERCIAL BANK TOTAL TIME DEPOSITS AVERAGES OF DAILY FIGURES SEASONALLY ADJUSTED

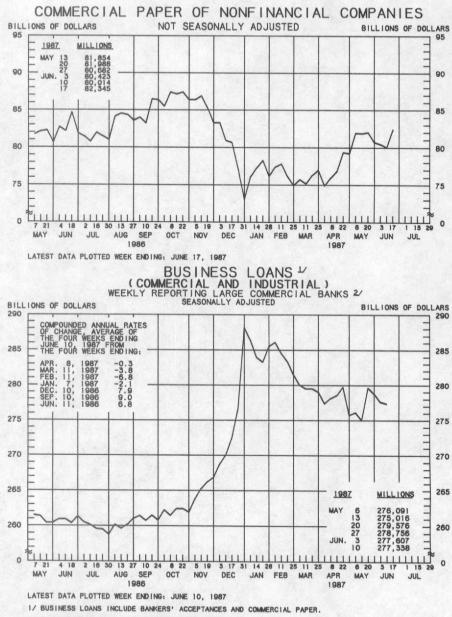
TOTAL TIME IS THE SUM OF SAVINGS DEPOSITS, SMALL TIME DEPOSITS AND LARGE TIME DEPOSITS.

	TOTAL TIME DEPOSITS							
	COMPOUND	ED ANNUAL	RATES	OF CHANG	E, AVERA	GE OF FO	OUR WEEKS	ENDING:
	6/16/86	9/15/86 1	1/17/86	12/15/86	1/12/87	2/16/87	3/16/87	4/13/87
TO THE AVERAGE OF FOUR WEEKS ENDING:								
11/17/86 12/15/86	1.0 1.5 3.2 3.7	1.1		*				
1/12/87 2/16/87 3/16/87 4/13/87	3.2 3.7 4.0 4.5	4.1 4.7 5.0 5.6	9.3 8.2 7.9 8.2 8.8	10.1	6.7 7.6	8.2		
5/18/87 6/15/87	5.2 5.6	6.4 6.9	8.8	9.2 9.7 9.9	8.6 9.0	9.4 9.8	10.6 10.7	11.2

PREPARED BY FEDERAL RESERVE BANK OF ST. LOUIS



PREPARED BY FEDERAL RESERVE BANK OF ST. LOUIS



2/ BANKS WITH DOMESTIC ASSETS GREATER THAN \$1.4 BILLION

PREPARED BY FEDERAL RESERVE BANK OF ST. LOUIS

Digitized for FRASER http://fraser.stlouisfed.org Federal Reserve Bank of St. Louis 11