

OCT 1 4 1986

October 9, 1986

Interest rates have generally followed a downward trend since late last summer; this pattern was interrupted only by a brief rise in rates during April and May of this year. During most of that period, as the table below shows, average interest rate spreads between the yield on three-month Treasury bills and those on longer-term Treasury securities narrowed noticeably as long-term interest rates fell faster than short-term rates. Since early May, however, average interest rate spreads have widened substantially; in recent weeks, these spreads have returned to levels similar to those observed last year.

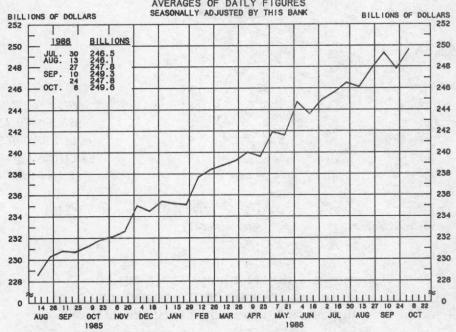
## Average Spread Between Interest Rates on Selected U.S. Treasury Securities and the Three-Month Treasury Bill Rate (basis points)

	Treasur	y bills	Treasu	ry securities
Period	6-month	1-year	5-year	Long-term
8/2/85-11/1/85	18	34	263	358
11/8/85-12/13/85	1	9	. 194	286
12/20/85-2/21/86	3	9	151	241
2/28/86-5/9/86	2	2	98	160
5/16/86-9/5/86	3	9	135	212
9/12/86-10/10/86	14	26	175	294

-Courtenay C. Stone







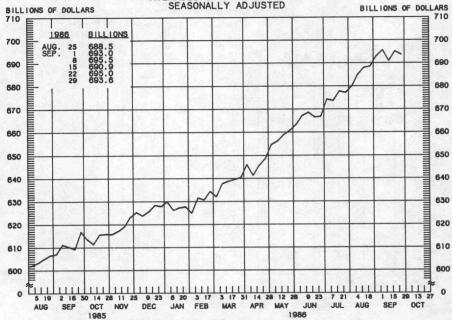
LATEST PLOTTED RESERVE MAINTENANCE PERIOD ENDING: OCTOBER 8, 1988

THE ADJUSTED MONETARY BASE IS THE SUM OF RESERVE ACCOUNTS OF FINANCIAL INSTITUTIONS AT FEDERAL RESERVE BANKS, CURRENCY IN CIRCULATION COURRENCY HELD BY THE PUBLIC AND IN THE VALLES OF ALL DEPOSITORY INSTITUTIONS) AND AN ADJUSTED WITHOUT STATEMENT FOR RESERVE REQUIREMENT RATIO CHANGES. THE MAJOR SOURCE OF THE ADJUSTED MONETARY BASE IS FEDERAL RESERVE CREDIT. DATA ARE COMPUTED BY THIS BANK.

RECENT DATA ARE PRELIMINARY.

			ADJUSTE	MONETAL	RY BASE			
		COMPO	UNDED AN	NUAL RATI	ES OF CH	ANGE,		
	A	VERAGE OF	F TWO MA	INTENANCI	E PERIOD	S ENDING	:	
	10/9/85	1/1/86	3/12/86	4/9/86	5/7/86	6/4/86	7/2/88	8/13/88
TO THE AVERAGE TWO MAINTENANCE PERIODS ENDING:	OF							
3/12/86 4/ 9/86 5/ 7/86	8.0 7.6 7.5	7.5 7.3	6.1					
6/ 4/86 7/ 2/86 8/13/86 9/10/88	8.2 8.0 7.9 8.3	8.4 8.1 7.9 8.5	8.6 8.0 7.8 8.6	10.2 8.8 8.3 9.1	9.8 8.8 9.6	6.8	9.5	
10/ 8/86	7.7	7.6	7.5	7.7	7.9	6.7	6.9	6.5



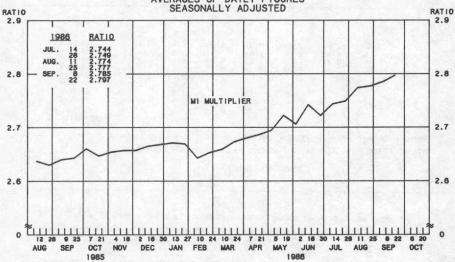


LATEST DATA PLOTTED WEEK ENDING: SEPTEMBER 29, 1986 CURRENT DATA APPEAR IN THE BOARD OF GOVERNORS\* H.6 RELEASE.

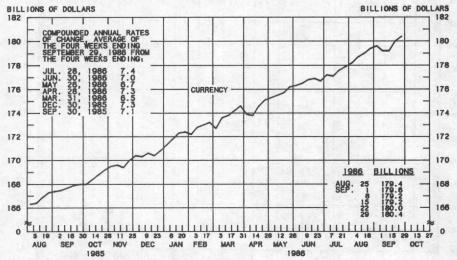
MI IS THE SUM OF CURRENCY HELD BY THE NONBANK PUBLIC, DEMAND DEPOSITS, OTHER CHECKABLE DEPOSITS AND TRAVELERS CHECKS.

		MONEY STOCK (MI)							
	COMPOUN	DED ANNUAL	RATES	OF CHANG	E, AVERA	GE OF FO	OUR WEEKS	ENDING	
	9/30/85	12/30/85	3/3/86	3/31/86	4/28/86	5/26/86	6/30/86	7/28/86	
TO THE AVERAGE OF FOUR WEEKS ENDING:	11								
3/ 3/86 3/31/86 4/28/86 5/26/86	8.0 9.1 9.7 11.7	8.4 9.5 12.8	14.4	20.4					
6/30/86 7/28/86 9/ 1/86	12.3 12.8 13.7	13.5 14.0 15.1	18.0 18.0 18.7	18.8 18.6 19.3	21.3 20.2 20.6	17.0 18.7	20.0	16.5	
9/29/88	13.4	14.6	17.5	17.9	18.7	16.7	16.9	10.5	





LATEST DATA PLOTTED TWO WEEKS ENDING: SEPTEMBER 22, 1986

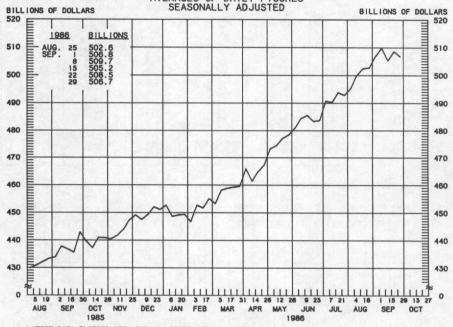


LATEST DATA PLOTTED WEEK ENDING: SEPTEMBER 29, 1986

1/ RATIO OF MONEY STOCK (MI) TO ADJUSTED MONETARY BASE

2/ CURRENT DATA APPEAR IN THE BOARD OF GOVERNORS\* H. 6 RELEASE.

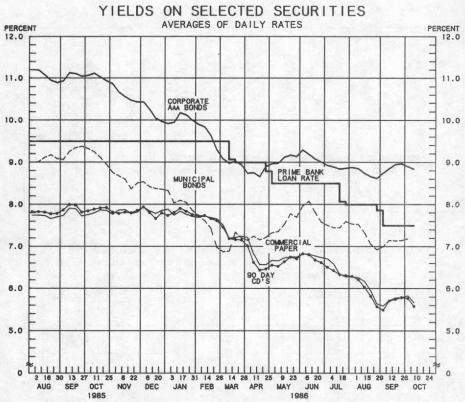




LATEST DATA PLOTTED WEEK ENDING: SEPTEMBER 29, 1986

TOTAL CHECKABLE DEPOSITS IS THE SUM OF DEMAND DEPOSITS AND OTHER CHECKABLE DEPOSITS AT ALL DEPOSITORY INSTITUTIONS.

		TOTAL CHECKABLE DEPOSITS							
	COMPOUN	DED ANNUAL	RATES	OF CHANG	E, AVERA	GE OF FO	OUR WEEKS	ENDING:	
	9/30/85	12/30/85	3/3/86	3/31/86	4/28/88	5/26/86	6/30/86	7/28/86	
TO THE AVERAGE OF FOUR WEEKS ENDING:	32								
3/ 3/86 3/31/86 4/28/86 5/26/86	8.3 9.7 10.8 13.4	8.1 10.5 14.8	18.0	26.5					
6/30/86 7/28/86	14.3 15.0	15.8 16.7	22.5	24.0 23.7	26.6 25.3	21.2			
9/ 1/86 9/29/86	16.1	18.0 17.4	23.1	24.2 22.3	25.5 23.0	22.8	24.3	19.8	



LATEST DATA PLOTTED	ARE AVERAGES	OF RATES	AVAILABLE FOR	THE WEEK	END ING:	OCTOBER 1	10,	1986.

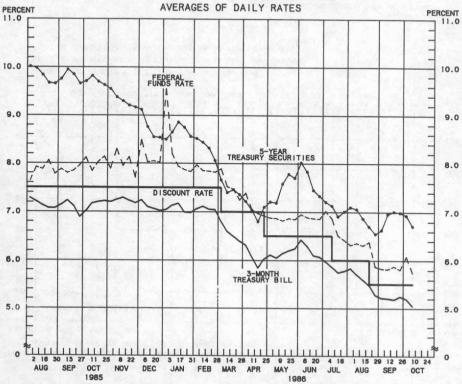
1986	90 DAY CD*S	30-DAY COMMERCIAL PAPER	90-DAY BANKERS* ACCEPTANCES	CORPORATE AAA BONDS	CORPORATE BAA BONDS	MUNICIPAL BONDS 36%
AUG. 1 8 15 22 29 SEP. 5 12 19 26 OCT. 3 10 ** 17 24	6.29 6.21 6.03 5.57 5.71 5.75 5.77 5.77 5.78	6.28 6.26 6.17 5.95 5.59 5.72 5.78 5.78 5.67	6.17 6.08 5.94 5.72 5.43 5.66 5.66 5.66 5.44	8.88 8.85 8.74 8.66 8.62 8.85 8.95 8.997 8.90 8.84	10.28 10.29 10.26 10.12 10.04 10.08 10.21 10.24 10.24 10.21	7.54 7.53 7.33 7.06 6.93 7.00 7.15 7.14 7.15 7.19 N.A.

NOTE: CURRENT DATA APPEAR IN THE BOARD OF GOVERNORS\* H.15 RELEASE.

\* AVERAGES OF RATES AVELAGE INDEX OF 20 MUNICIPAL BONDS, THURSDAY DATA

N.A. - NOT AVAILABLE

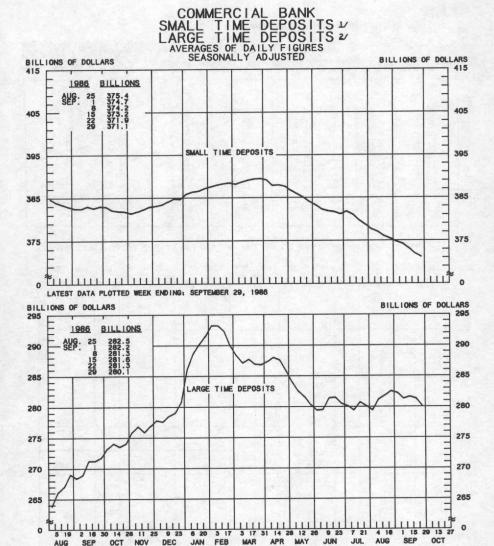




LATEST DATA PLOTTED ARE AVERAGES OF RATES AVAILABLE FOR THE WEEK ENDING: OCTOBER 10, 1986.

1986	FEDERAL FUNDS XXX	3-MONTH TREASURY BILL	6-MONTH TREASURY BILL MINER	1-YEAR TREASURY BILL	5-YEAR TREASURY SECURITIES	LONG-TERM TREASURY SECURITIES
AUG. 1 8 15 22 29 SEP. 5 12 19 26 OCT. 3 10 ** 17	6.32 6.36 6.31 6.38 5.87 5.83 5.82 5.88 5.88 5.81 6.08 5.75	5.83 5.71 5.60 5.48 5.21 5.21 5.18 5.21 5.29 5.05	5.89 5.73 5.60 5.65 5.35 5.35 5.35 5.34 5.39 5.37 5.13	5.91 5.87 5.57 5.36 5.35 5.46 5.48 5.47 5.47	7.10 7.06 6.87 6.70 6.55 6.96 6.93 6.93 6.71	8.09 8.01 7.73 7.61 7.61 7.80 8.11 8.24 8.20 8.05 7.96

NOTE: CURRENT DATA APPEAR IN THE BOARD OF GOVERNORS" H.15 RELEASE EXCLUDING LONG-TERM TREASURY SECURITIES WHICH ARE COMPUTED BY THIS BANK. TREASURY BILL YIELDS ARE ON A DISCOUNT BASIS. SHE SEVEN-DAY AVERAGES FOR WEEK ENDING TWO DAYS EARLIER THAN DATE SHOWN SHEWER AUCTION AVERAGES FOR WEEK ENDING TWO DAYS EARLIER THAN DATE SHOWN



LATEST DATA PLOTTED WEEK ENDING: SEPTEMBER 29, 1986

1/ TIME DEPOSITS ISSUED IN DENOMINATIONS OF LESS THAN \$100,000

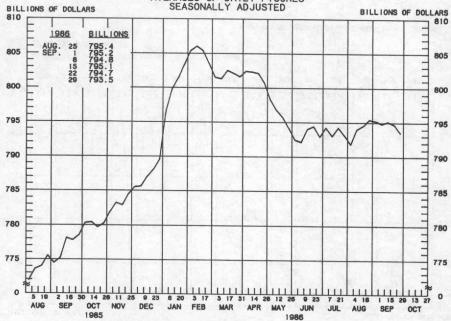
2/ TIME DEPOSITS ISSUED IN DENOMINATIONS OF \$100,000 OR MORE

1985

PREPARED BY FEDERAL RESERVE BANK OF ST. LOUIS

1986

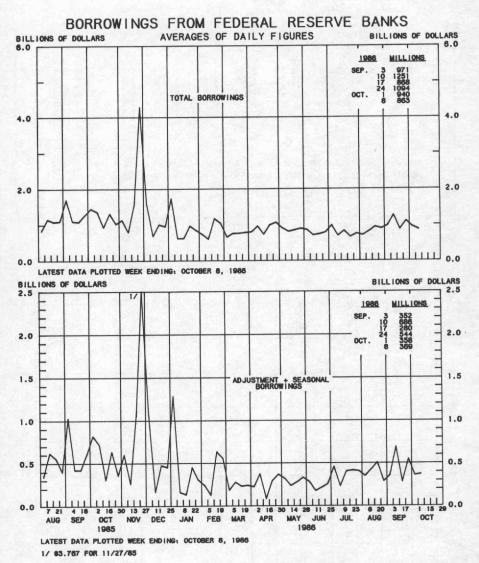
## COMMERCIAL BANK TOTAL TIME DEPOSITS AVERAGES OF DAILY FIGURES SEASONALLY ADJUSTED

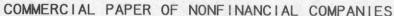


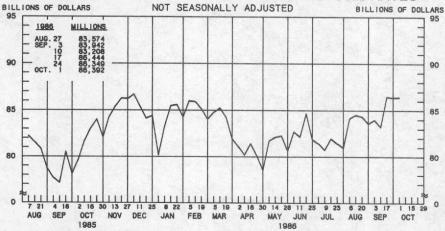
LATEST DATA PLOTTED WEEK ENDING: SEPTEMBER 29, 1986

TOTAL TIME IS THE SUM OF SAVINGS DEPOSITS, SMALL TIME DEPOSITS AND LARGE TIME DEPOSITS.

		TOTAL TIME DEPOSITS								
		COMPOUNE	COMPOUNDED ANNUAL RATES OF CHANGE, AVERAGE OF FOUR WEEKS ENDING:							
		9/30/85	12/30/85		3/31/86			6/30/88		
	TO THE AVERAGE OF FOUR WEEKS ENDING:									
1	3/ 3/86 3/31/86 4/28/86	8.3 6.4 5.5	7.5 5.7	-1.8						
	5/26/86 6/30/86 7/28/86 9/ 1/86	3.7 2.8 2.5 2.4	2.8 1.5 1.3	-4.2 -4.0 -3.2 -2.3	-4.5 -4.2 -3.1 -2.1	-6.0 -4.1 -2.5	-1.9 -0.7	1.0		
	9/29/86	2.2	1.2	-2.1	-1.8	-2.2	-0.6	0.6	0.7	

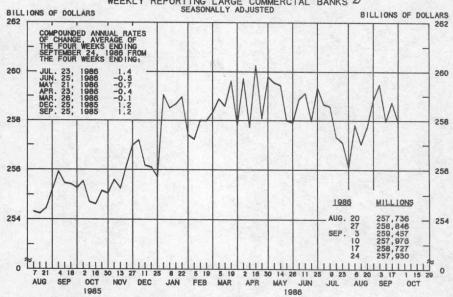






LATEST DATA PLOTTED WEEK ENDING: OCTOBER 1, 1986

BUSINESS LOANS \*\*
(COMMERCIAL AND INDUSTRIAL)
WEEKLY REPORTING LARGE COMMERCIAL BANKS \*\*
SEASONALLY ADJUSTED



LATEST DATA PLOTTED WEEK ENDING: SEPTEMBER 24, 1986

1/ BUSINESS LOANS INCLUDE BANKERS' ACCEPTANCES AND COMMERCIAL PAPER.

2/ BANKS WITH DOMESTIC ASSETS GREATER THAN \$1.4 BILLION