U.S. Financial Data

DEC 0 4 1985

November 29, 1985

The growth rate of the adjusted monetary base has fluctuated substantially over the past year. Changes in its growth rate during this period have been associated with corresponding changes in M1 growth, as the table below illustrates. For example, after a moderate 6.2 percent base growth from the end of November 1984 to mid-May 1985, base growth accelerated to 10.9 percent through early September. The faster base growth is reflected in faster M1 growth over the same period, as M1 growth increased from 9.3 percent to 17.8 percent. Since the beginning of September, M1 growth has slowed to 5.4 percent, reflecting reduced base growth over the same period.

Growth Rates of Monetary Aggregates 1/

Period	Adjusted monetary base 2/	_M1
11/26/84 - 5/13/85	6.28	9.3%
5/13/85 - 9/2/85	10.9	17.8
9/2/85 - 11/18/85	5.5	5.4

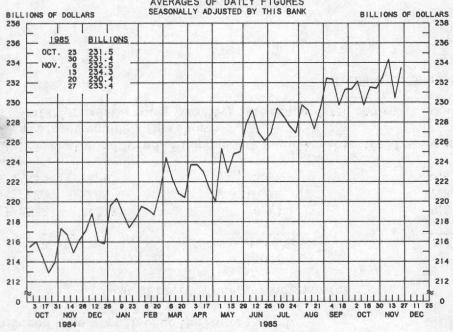
1/ Seasonally adjusted compounded annual rates for four-week averages ending dates shown

2/ Data for week ending two days later than dates shown

-Richard G. Sheehan





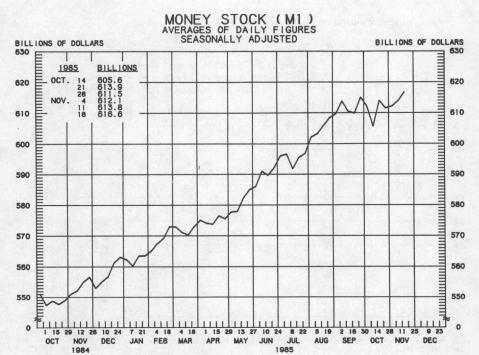


LATEST DATA PLOTTED WEEK ENDING: NOVEMBER 27, 1985

THE ADJUSTED MONETARY BASE IS THE SUM OF RESERVE ACCOUNTS OF FINANCIAL INSTITUTIONS AT FEDERAL RESERVE BANKS, CURRENCY IN CIRCULATION CURRENCY HELD BY THE FUBLIC AND IN THE VAULTS OF ALL DEPOSITORY INSTITUTIONS) AND AN ADJUSTMENT FOR RESERVE REQUIREMENT RATIO CHANGES. THE MAJOR SOURCE OF THE ADJUSTED MONETARY BASE IS FEDERAL RESERVE CREDIT. DATA ARE COMPUTED BY THIS BANK. A DOTAILED DESCRIPTION OF THE ADJUSTED MONETARY BASE IS AVAILABLE FROM THIS BANK.

RECENT DATA ARE PRELIMINARY.

			ADJU	ISTED MON	ETARY B	SE		
	COMPOUND	ED ANNUAL	RATES	OF CHANG	E, AVERA	GE OF FO	OUR WEEKS	END ING
	11/28/84	2/27/85	4/24/85	5/29/85	6/26/85	7/24/85	8/28/85	9/25/85
TO THE AVERA OF FOUR WEEK ENDING:								
4/24/85 5/29/85	7.7 7.7 9.1	9.2	12.5					
6/26/85 7/24/85 8/28/85	8.5 7.8	9.9	9.7	10.9	3.6			
9/25/85 10/30/85	8.5 7.5	9.5 7.9	9.2	9.7	7.0	5.1	5.9	
11/27/85	7.6	8.0	7.5	7.4	5.5	5.9	6.8	3.3



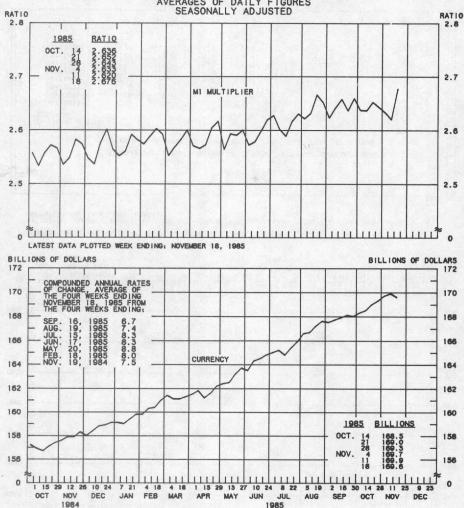
LATEST DATA PLOTTED WEEK ENDING: NOVEMBER 18, 1985

CURRENT DATA APPEAR IN THE BOARD OF GOVERNORS* M.6 RELEASE.

MI IS THE SUM OF CURRENCY HELD BY THE NONBANK PUBLIC, DEMAND DEPOSITS, OTHER CHECKABLE DEPOSITS AND TRAVELERS CHECKS.

			N	IONEY STO	CK (M1)			
	COMPOUND	ED ANNUA	L RATES	OF CHANG	E, AVERA	GE OF FO	UR WEEKS	ENDING:
	11/19/84	2/18/85	4/15/85	5/20/85	6/17/85	7/15/85	8/19/85	9/16/85
O THE AVERAGE FOUR WEEKS								
4/15/85 5/20/85 6/17/85	10.3 9.9 11.6	8.8	14.9					
7/15/85 8/19/85	12.0 12.3 13.0	12.6 13.0 13.9	14.8 14.8 15.7	19.0 17.3 18.0	14.7	17.0		
9/16/85 10/21/85 11/18/85	11.8	12.1	13.1	14.1	12.1	11.5	9.7	2.9

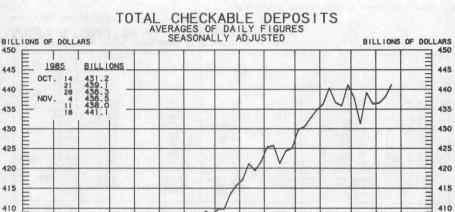




LATEST DATA PLOTTED WEEK ENDING: NOVEMBER 18, 1985

1/ RATIO OF MONEY STOCK (M1) TO ADJUSTED MONETARY BASE

2/ CURRENT DATA APPEAR IN THE BOARD OF GOVERNORS* H.6 RELEASE.



LATEST DATA PLOTTED WEEK ENDING: NOVEMBER 18, 1985 TOTAL CHECKABLE DEPOSITS IS THE SUM OF DEMAND DEPOSITS AND OTHER CHECKABLE DEPOSITS AT ALL DEPOSITORY INSTITUTIONS.

15 29 12 26 10 24 7 21 4 18 4 18 1 15 29 13 27 10 24 6 22 5 19 2 16
OCT NOV DEC JAN FEB MAR APR MAY JUN JUL AUG SEP

			TOTAL	. CHECKAE	BLE DEPOS	SITS		
	COMPOUND	ED ANNUA	L RATES	OF CHANG	E, AVERA	GE OF FO	UR WEEKS	ENDING:
	11/19/84	2/18/85	4/15/85	5/20/85	6/17/85	7/15/85	8/19/85	9/16/85
TO THE AVERA OF FOUR WEEK ENDING:	GE S							
4/15/85 5/20/85 6/17/85 7/15/85 8/19/85 9/16/85	11.9 11.2 13.4 13.9 14.1 15.1	9.6 13.9 14.5 14.8 16.1 13.8	17.1 17.2 16.8 18.3 14.8	23.0 20.2 21.4 16.3	16.5 19.1 13.7	19.9 12.6	11.0	
10/21/85	12.6	12.5		14.0	11.5	10.2	8.2	1.3

PREPARED BY FEDERAL RESERVE BANK OF ST. LOUIS

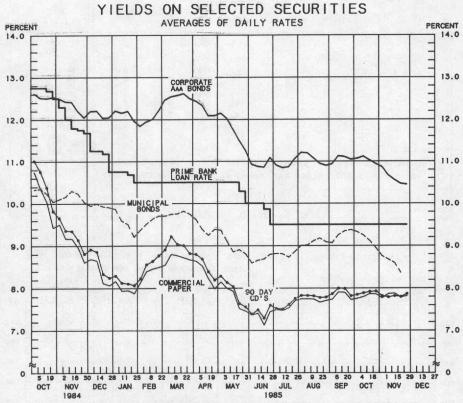
DEC

OCT NOV

OCT NOV DEC

OCT. 14

NOV.



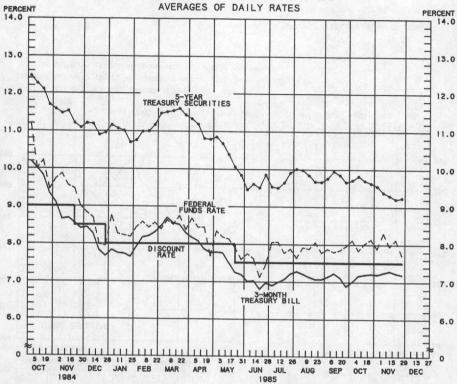
LATEST DATA PLOTTED ARE AVERAGES OF RATES AVAILABLE FOR THE WEEK ENDING: NOVEMBER 29, 1985.

1985	90 DAY CD*S	30-DAY COMMERCIAL PAPER	90-DAY BANKERS* ACCEPTANCES	CORPORATE AAA BONDS	CORPORATE BAA BONDS	MUNICIPAL BONDS XXX
OCT. 4 11 18 25 NOV. 1 8 15 22 29 # DEC. 6 13 20 27	7.85 7.89 7.92 7.93 7.82 7.79 7.82 7.80 7.87	7.76 7.80 7.87 7.86 7.77 7.87 7.88 7.79 7.82	7.72 7.82 7.81 7.80 7.71 7.70 7.73 7.72 7.74	11.07 11.12 11.03 10.94 10.87 10.67 10.56 10.47	12.46 12.39 12.38 12.31 12.24 12.02 12.02 11.91	9.33 9.25 9.125 8.95 8.76 8.68 8.60 8.37 N.A.

NOTE: CURRENT DATA APPEAR IN THE BOARD OF GOVERNORS' H.15 RELEASE. M AVERAGES OF RATES AVAILABLE MINE OND BUYER'S AVERAGE INDEX OF 20 MUNICIPAL BONDS, THURSDAY DATA MINE BOND BUYER'S AVERAGE INDEX OF 20 MUNICIPAL BONDS, THURSDAY DATA

N.A. - NOT AVAILABLE

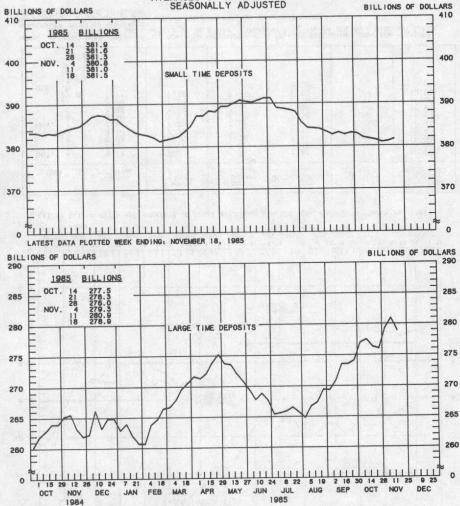




LATEST DATA PLOTTED ARE AVERAGES OF RATES AVAILABLE FOR THE WEEK ENDING: NOVEMBER 29, 1985.

1985	FEDERAL FUNDS #8#	3-MONTH TREASURY BILL	6-MONTH TREASURY BILL #96#	1-YEAR TREASURY BILL	5-YEAR TREASURY SECURITIES	LONG-TERM TREASURY SECURITIES
OCT. 4 11 18 25 NOV. 1 15 22 29 ** DEC. 6 13 20 27	8.12 7.84 8.03 8.14 7.89 8.30 7.95 8.13 7.71	7.01 7.17 7.20 7.22 7.20 7.25 7.25 7.29 7.23 7.19	7. 24 7. 32 7. 36 7. 32 7. 37 7. 30 7. 23 7. 26 7. 26	7.41 7.49 7.44 7.47 7.41 7.36 7.34 7.30 7.33	9.71 9.82 9.70 9.63 9.55 9.30 9.21 9.24	10.73 10.81 10.67 10.57 10.48 10.31 10.21 10.08



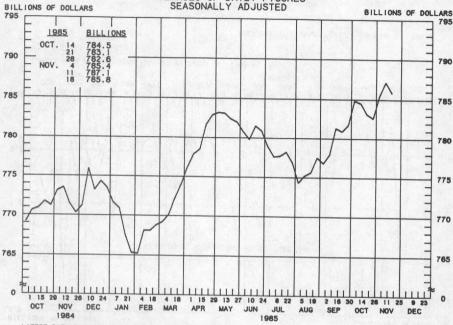


LATEST DATA PLOTTED WEEK ENDING: NOVEMBER 18, 1985

1/ TIME DEPOSITS ISSUED IN DENOMINATIONS OF LESS THAN \$100,000

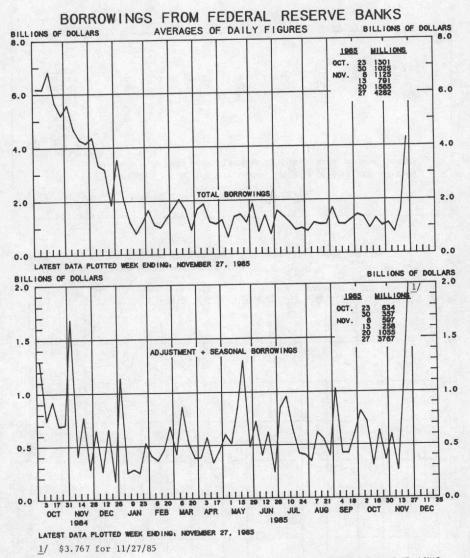
2/ TIME DEPOSITS ISSUED IN DENOMINATIONS OF \$100,000 OR MORE

COMMERCIAL BANK TOTAL TIME DEPOSITS AVERAGES OF DAILY FIGURES SEASONALLY ADJUSTED



LATEST DATA PLOTTED WEEK ENDING: NOVEMBER 18, 1985
TOTAL TIME IS THE SUM OF SAVINGS DEPOSITS, SMALL TIME DEPOSITS AND LARGE TIME DEPOSITS.

			TO	TAL TIME	DEPOSIT	S		
	COMPOUND	ED ANNUA	L RATES	OF CHANG	E, AVERA	GE OF FO	UR WEEKS	ENDING:
TO THE AVERAGE OF FOUR WEEKS ENDING:	11/19/84 E	2/18/85			6/17/85		8/19/85	
4/15/85 5/20/85 6/17/85 7/15/85 8/19/85 9/16/85 10/21/85 11/18/85	1.4 2.8 2.0 1.3 0.6 1.0 1.6	8.7 5.8 4.0 2.3 2.7 3.3 3.2	3.2 1.1 -0.4 0.5 1.7	-3.4 -3.7 -1.7 0.2 0.6	-4.0 -1.3 0.9 1.3	-0.3 2.3 2.4	6.1 5.1	5.2



MMDAS, MMMFS AND SUPER NOWS

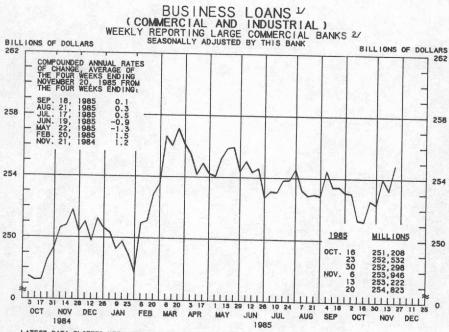
(BILLIONS OF DOLLARS, NOT SEASONALLY ADJUSTED)

		MMDAs 1/	MMMFs 2/	Super NOWs 3/
September	23	\$320.5	\$239.0	\$59.2
	30	321.1	238.4	58.7
October	7	322.8	238.5	61.1
	14	324.1	240.8	61.0
	21	324.3	240.5	61.0
	28	325.2	240.0	60.1
November	4	327.0	241.1	61.7
	11	328.4	240.4	62.5
	18	329.4	239.5	62.5

^{1/} Money market deposit accounts at commercial banks

2/ Total money market mutual fund balances

^{3/} NOW accounts at all depository institutions, requiring a \$1,000 minimum balance and eligible to earn more than 5.25 percent, effective 1/5/85



LATEST DATA PLOTTED WEEK ENDING: NOVEMBER 20, 1985

1/ BUSINESS LOANS INCLUDE BANKERS' ACCEPTANCES AND COMMERCIAL PAPER.

2/ BANKS WITH DOMESTIC ASSETS GREATER THAN \$1.4 BILLION