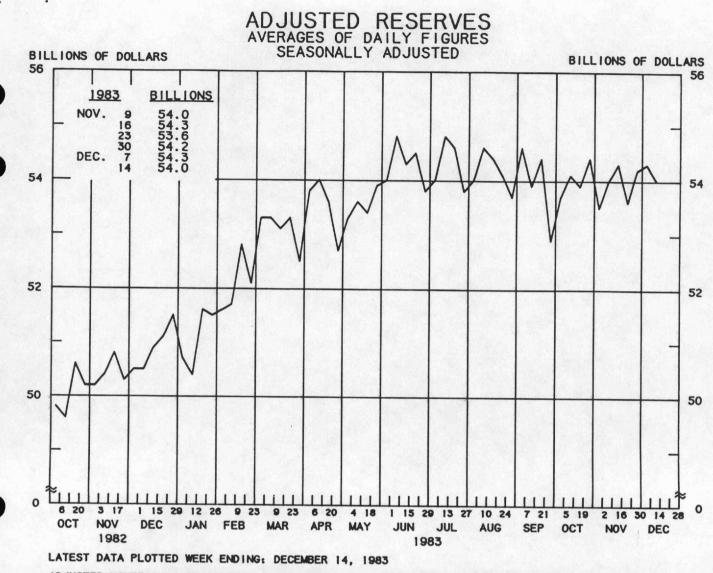


## LATEST DATA PLOTTED WEEK ENDING: DECEMBER 21, 1983

THE ADJUSTED MONETARY BASE CONSISTS OF: (1) RESERVE ACCOUNTS OF FINANCIAL INSTITUTIONS AT FEDERAL RESERVE BANKS, (2) CURRENCY IN CIRCULATION (CURRENCY HELD BY THE PUBLIC AND IN THE VAULTS OF ALL DEPOSITORY INSTITUTIONS), AND (3) AN ADJUSTMENT FOR RESERVE REQUIREMENT RATIO CHANGES. THE MAJOR SOURCE OF THE ADJUSTED MONETARY BASE IS FEDERAL RESERVE CREDIT. DATA ARE COMPUTED BY THIS BANK. A DETAILED DESCRIPTION OF THE ADJUSTED MONETARY BASE IS AVAIL-ABLE FROM THIS BANK.

|   |          |          | ADJI    | USTED MON | NETARY BA | ASE      |         |           |
|---|----------|----------|---------|-----------|-----------|----------|---------|-----------|
|   | COMPOUND | ED ANNUA | L RATES | OF CHANG  | E, AVERA  | GE OF FO | UR WEEK | S ENDING: |
|   | 12/22/82 | 3/23/83  | 5/18/83 | 6/22/83   | 7/20/83   | 8/24/83  | 9/21/83 | 10/19/83  |
| TO THE AVERAG<br>OF FOUR WEEKS<br>ENDING: | E        |          |         |           |           |          |         |           |
| 5/18/83                                   | 12.5     |          |         |           |           |          |         |           |
| 6/22/83                                   | 12.8     | 10.3     |         |           |           |          |         |           |
| 7/20/83                                   | 11.4     | 8.4      | 9.0     |           |           |          |         |           |
| 8/24/83                                   | 10.5     | 7.6      | 7.5     | 3.9       |           |          |         |           |
| 9/21/83                                   | 10.0     | 7.4      | 7.2     | 4.6       | 5.5       |          |         |           |
| 10/19/83                                  | 9.4      | 6.9      | 6.6     | 4.5       | 5.0       | 5.1      |         |           |
| 11/23/83                                  | 9.4      | 7.2      | 7.0     | 5.4       | 6.0       | 6.5      | 6.6     |           |
| 12/21/83                                  | 9.2      | 7.2      | 7.0     | 5.6       | 6.2       | 6.5      | 6.7     | 7.9       |
|   |          |          |         |           |           |          |         |           |

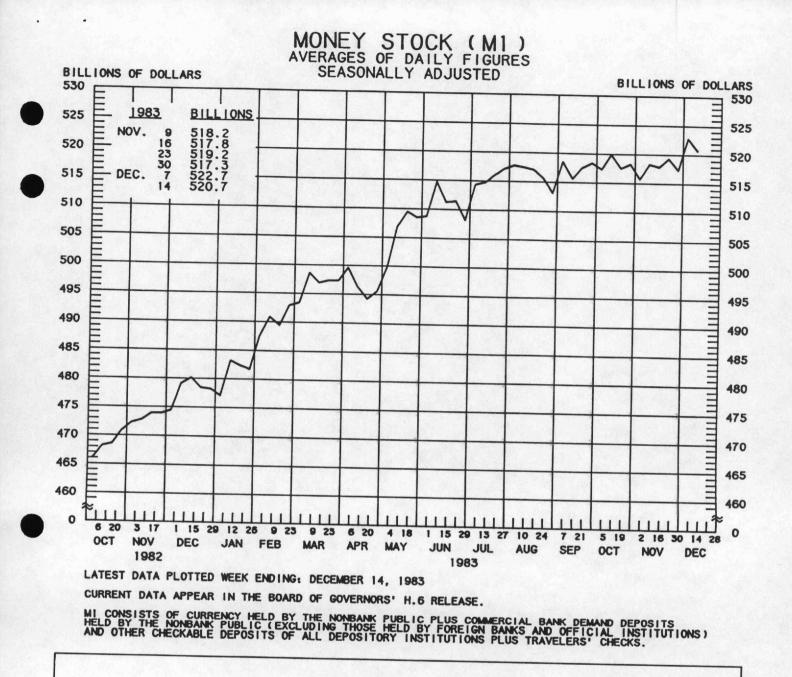
Digitized for FRASER http://fraser.stlouisfed.org Federal Reserve Bank of St. Louis



ADJUSTED MONETARY BASE (RESERVE ACCOUNTS OF FINANCIAL INSTITUTIONS AT FEDERAL RESERVE BANKS PLUS CURRENCY IN CIRCULATION) LESS CURRENCY HELD BY THE NONBANK PUBLIC.

|   |                              |                          | A                        | DJUSTED                      | RESERVES                     | 5                    |         |           |
|---|------------------------------|--------------------------|--------------------------|------------------------------|------------------------------|----------------------|---------|-----------|
|   | COMPOUND                     |                          | L RATES                  | OF CHANG                     | E, AVERA                     | GE OF FO             | UR WEEK | S ENDING: |
|   | 12/15/82                     | 3/16/83                  | 5/11/83                  | 6/15/83                      | 7/13/83                      | 8/17/83              | 9/14/83 | 10/12/83  |
| TO THE AVERA<br>OF FOUR WEEK<br>ENDING:     | AGE<br>(S                    |                          |                          |                              |                              |                      |         |           |
| 5/11/83<br>6/15/83<br>7/13/83<br>8/17/83    | 13.7<br>15.2<br>13.0<br>10.8 | 10.2<br>7.7<br>5.4       | 11.3                     | -1.1                         |                              |                      |         |           |
| 9/14/83<br>10/12/83<br>11/16/83<br>12/14/83 | 9.3<br>7.7<br>7.5<br>6.7     | 4.2<br>2.6<br>3.1<br>2.5 | 4.4<br>2.2<br>2.9<br>2.2 | -1.5<br>-2.8<br>-0.9<br>-1.1 | -2.1<br>-3.6<br>-1.1<br>-1.3 | -4.7<br>-0.7<br>-1.1 | 0.0     | 2.2       |

Digitized for FRASER http://fraser.stlouisfed.org Federal Reserve Bank of St. Louis

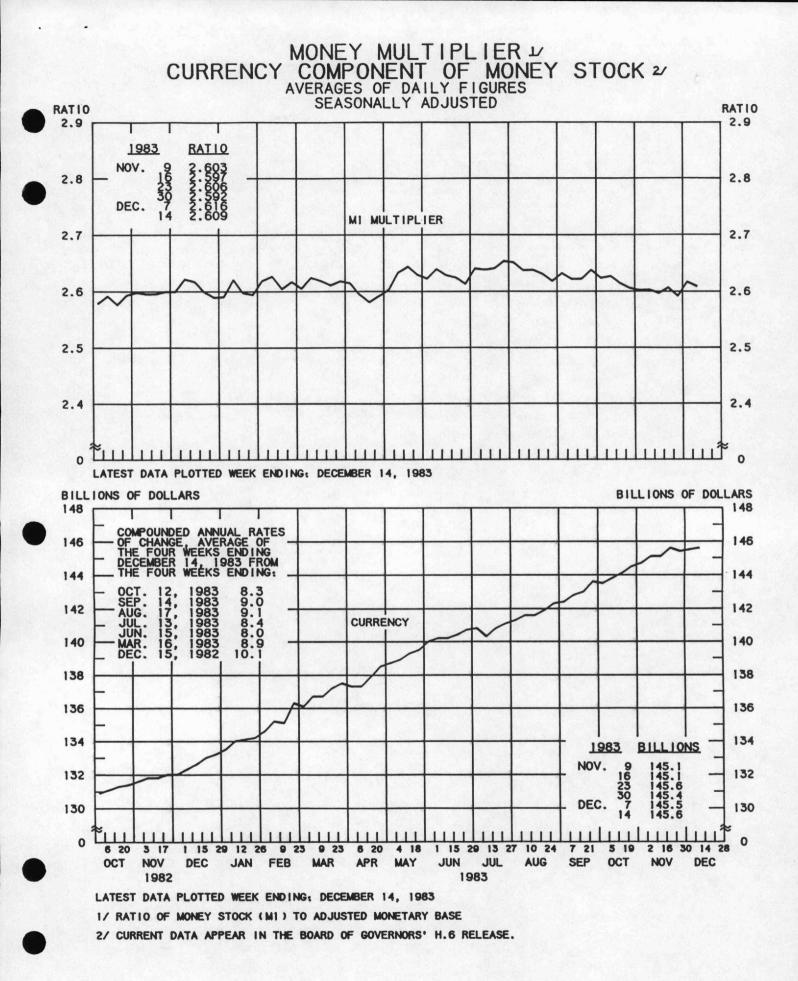


| MONEY | STOCK | ( | MI | ) |
|-------|-------|---|----|---|
|       |       |   |    |   |

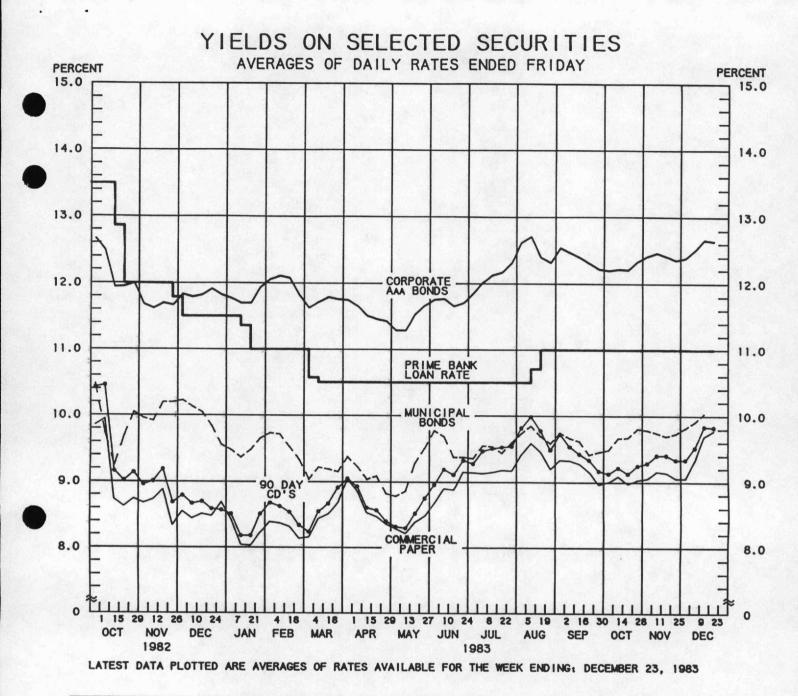
COMPOUNDED ANNUAL RATES OF CHANGE, AVERAGE OF FOUR WEEKS ENDING: 12/15/82 3/16/83 5/11/83 6/15/83 7/13/83 8/17/83 9/14/83 10/12/83

TO THE AVERAGE OF FOUR WEEKS ENDING:

| ENDING:   |  |  |  |                                 |                          |                   |            |     |  |
|---|--|--|--|---------------------------------|--------------------------|-------------------|------------|-----|--|
| 5/11/83<br>6/15/83<br>7/13/83<br>8/17/83<br>9/14/83<br>10/12/83<br>11/16/83<br>12/14/83 | 11.9<br>14.7<br>13.2<br>12.8<br>11.0<br>10.6<br>9.3<br>9.0 | 13.0<br>10.7<br>10.8<br>8.4<br>8.1<br>6.7<br>6.7 | 16.1<br>14.2<br>9.9<br>9.3<br>7.2<br>7.1 | 7.6<br>3.9<br>4.5<br>3.1<br>3.6 | 4.0<br>4.8<br>3.0<br>3.6 | 1.1<br>0.2<br>1.6 | 2.0<br>3.4 | 2.0 |  |
|   |  |  |  |                                 |                          |                   |            |     |  |



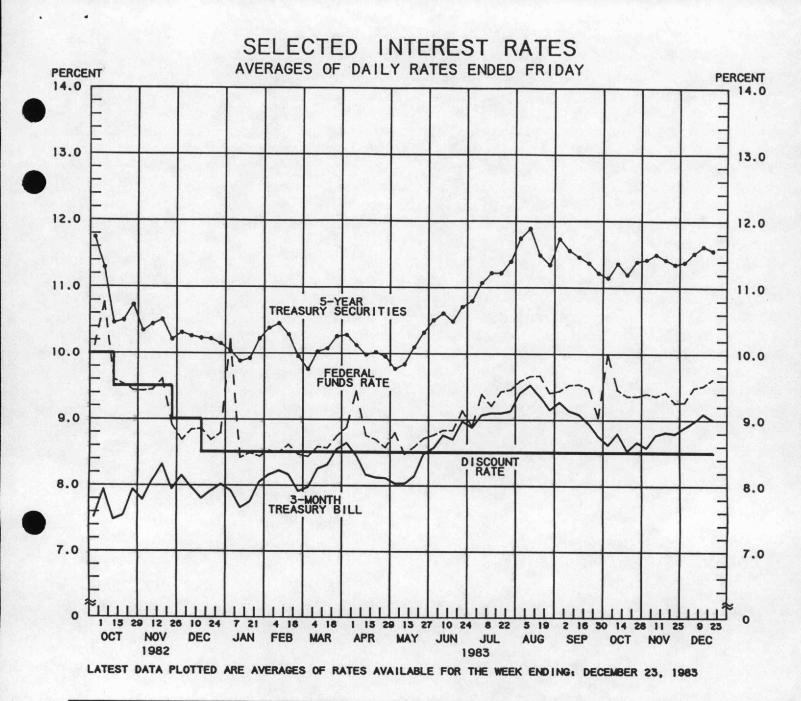
Digitized for FRASER http://fraser.stlouisfed.org Federal Reserve Bank of St. Louis



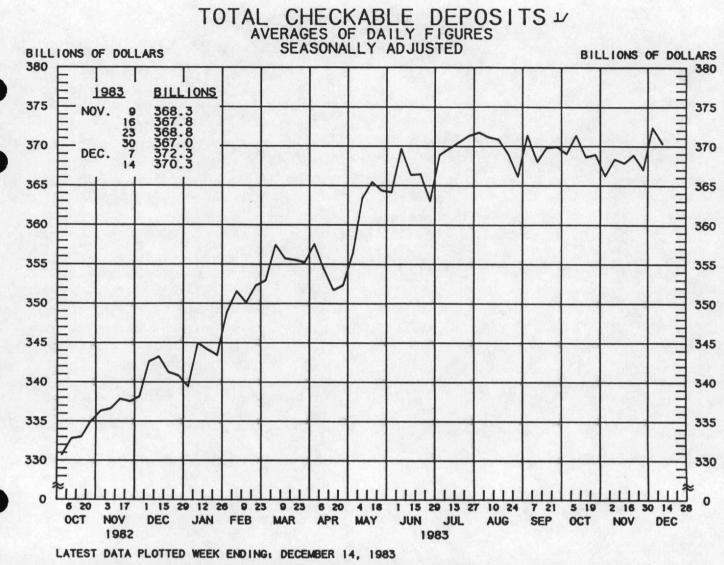
| 1983  | 90 DAY<br>CD'S   | 30-DAY<br>COMMERCIAL<br>PAPER  | 90-DAY<br>BANKERS'<br>ACCEPTANCES  | CORPORATE<br>AAA BONDS  | CORPORATE<br>BAA BONDS  | MUNICIPAL<br>BONDS HER  |
|---|--|--|--|---|---|---|
| OCT. 7<br>14<br>21<br>28<br>NOV. 4<br>11<br>18<br>25<br>DEC. 2<br>9<br>16<br>23 *<br>30 | 9.13<br>9.22<br>9.13<br>9.25<br>9.29<br>9.41<br>9.41<br>9.34<br>9.34<br>9.52<br>9.83 | 9.01<br>9.09<br>8.98<br>9.06<br>9.16<br>9.14<br>9.06<br>9.06<br>9.33<br>9.70<br>9.78 | 9.02<br>9.13<br>9.00<br>9.11<br>9.13<br>9.22<br>9.25<br>9.19<br>9.21<br>9.21<br>9.21<br>9.74<br>9.73 | 12.20<br>12.22<br>12.21<br>12.34<br>12.42<br>12.42<br>12.42<br>12.42<br>12.36<br>12.39<br>12.51<br>12.66<br>12.64 | 13.44<br>13.42<br>13.42<br>13.52<br>13.58<br>13.63<br>13.64<br>13.59<br>13.63<br>13.69<br>13.69<br>13.79<br>13.81 | 9.49<br>9.67<br>9.68<br>9.81<br>9.79<br>9.75<br>9.70<br>9.74<br>9.82<br>9.91<br>10.04<br>N.A. |

\* AVERAGES OF RATES AVAILABLE. \*\*\* BOND BUYER'S AVERAGE INDEX OF 20 MUNICIPAL BONDS, THURSDAY DATA.

N.A. - NOT AVAILABLE



| 1983  | FEDERAL<br>FUNDS ###  | 3-MONTH<br>TREASURY<br>BILL  | 6-MONTH<br>TREASURY<br>BILL MONER  | 1-YEAR<br>TREASURY<br>BILL   | 5-YEAR<br>TREASURY<br>SECURITIES   | LONG-TERM<br>TREASURY<br>SECURITIES  |
|---|---|--|--|--|--|--|
| OCT. 7<br>14<br>21<br>28<br>NOV. 4<br>11<br>18<br>25<br>DEC. 2<br>9<br>16<br>23 *<br>30 | 10.00<br>9.46<br>9.36<br>9.40<br>9.36<br>9.42<br>9.26<br>9.27<br>9.49<br>9.52<br>9.62 | 8.62<br>8.79<br>8.53<br>8.66<br>8.58<br>8.77<br>8.81<br>8.79<br>8.88<br>8.97<br>9.09<br>9.00 | 8.92<br>8.97<br>8.79<br>8.91<br>8.68<br>9.02<br>8.91<br>8.96<br>9.05<br>9.16<br>9.12<br>9.24 | 8.93<br>9.10<br>8.89<br>9.02<br>9.05<br>9.09<br>9.08<br>9.07<br>9.15<br>9.23<br>9.23<br>9.28<br>9.25 | 11.15<br>11.36<br>11.20<br>11.39<br>11.42<br>11.50<br>11.42<br>11.35<br>11.38<br>11.52<br>11.62<br>11.56 | 11.37<br>11.62<br>11.50<br>11.69<br>11.74<br>11.79<br>11.69<br>11.59<br>11.61<br>11.78<br>11.90<br>11.85 |



1/ DEMAND DEPOSITS PLUS OTHER CHECKABLE DEPOSITS AT ALL DEPOSITORY INSTITUTIONS

## TOTAL CHECKABLE DEPOSITS

COMPOUNDED ANNUAL RATES OF CHANGE, AVERAGE OF FOUR WEEKS ENDING:

12/15/82 3/16/83 5/11/83 6/15/83 7/13/83 8/17/83 9/14/83 10/12/83

| то | THE    | AVERAGE |
|----|--------|---------|
| OF | FOUR   | WEEKS   |
| EN | ) ING: |         |

| 5/11/83  | 11.7 |      |      |     |     |      |      |      |
|----------|------|------|------|-----|-----|------|------|------|
| 6/15/83  | 15.7 | 13.6 |      |     |     |      |      |      |
| 7/13/83  | 13.9 | 11.1 | 19.4 |     |     |      |      |      |
| 8/17/83  | 13.7 | 11.4 | 16.9 | 8.3 |     |      |      |      |
| 9/14/83  | 11.2 | 8.1  | 10.7 | 2.8 | 2.5 |      |      |      |
| 10/12/83 | 10.6 | 7.6  | 9.6  | 3.3 | 3.3 | -2.1 |      |      |
| 11/16/83 | 8.7  | 5.6  | 6.5  | 1.1 | 0.6 | -3.6 | -1.2 |      |
| 12/14/83 | 8.6  | 5.7  | 6.5  | 1.9 | 1.7 | -1.3 | 1.1  | -0.6 |
|          |      |      |      |     |     |      |      |      |



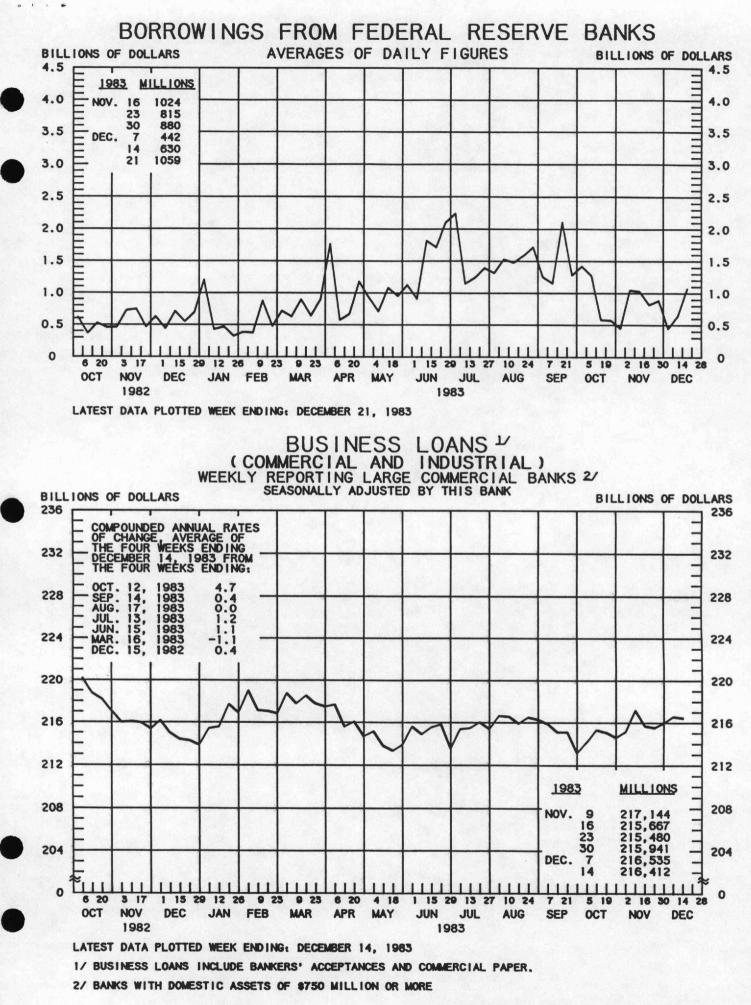
1/ SAVINGS DEPOSITS PLUS SMALL TIME DEPOSITS PLUS LARGE TIME DEPOSITS

|                  |           | MMDAs 1/        | MMMFs 2/ | SUPER NOWS 3/              |
|------------------|-----------|-----------------|----------|----------------------------|
| November         | 2         | \$366.4         | \$178.7  | \$35.9                     |
|                  | 9         | 368.3           | 179.8    | 36.8                       |
|                  | 16        | 369.1           | 179.8    | 36.8                       |
|                  | 23        | 369.5           | 179.2    | 36.4                       |
|                  | 30        | 370.1           | 178.6    | 36.4                       |
| December         | 7         | 372.3           | 178.6    | 37.7                       |
|                  | 14        | 372.7           | 178.7    | 37.4                       |
| / Monoy mankat d | opocit ac | counte et ell d |          | tutions, effective 12/14/8 |

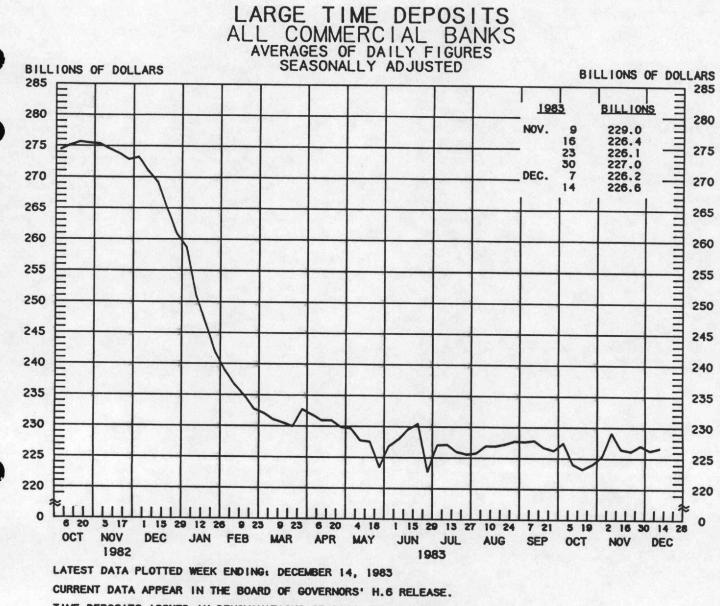
## SMALL TIME DEPOSITS V COMMERCIAL BANK SAVINGS DEPOSITS AVERAGES OF DAILY FIGURES SEASONALLY ADJUSTED

| 16<br>23<br>DEC. 7<br>14           |                      |        |        |         | S DEP  | 0SITS   |             |                       | 7 10 24 |     | 5 19   | 2 16 3                                   |      |
|------------------------------------|----------------------|--------|--------|---------|--------|---------|-------------|-----------------------|---------|-----|--------|--|------|
| DEC. 70                            |                      |        |        | SAVING  | S DEP  | OS I TS |             |                       |         |     |        |  |      |
| DEC. 70                            |                      |        |        | SAVING  | S DEP  | OSITS   |             |                       |         |     |        |  |      |
| DEC. 30                            |                      |        |        | SAVING  | S DEP  | 051TS   |             |                       |         |     |        |  |      |
| DEC. 30                            |                      |        |        | SAVING  | S DEP  | 051TS   |             |                       |         |     |        |  |      |
| DEC. 30                            | 153.1                |        |        | SAVING  | S DEP  | OSITS   |             |                       |         |     |        |  | 1. 1 |
| DEC. 30                            |                      |        |        | SAVING  | s dep  | OSITS   |             |                       |         |     |        |  | 1. 1 |
| DEC. 30                            |                      |        |        |         |        |         |             |                       |         |     |        |  |      |
| DEC. 30                            | 133.1                |        |        |         |        |         |             |                       |         |     |        |  |      |
| DEC. 77                            | 133.                 |        |        |         |        |         |             |                       |         |     |        |  |      |
| DEC. 7                             | 133.                 |        |        |         |        |         |             |                       |         |     |        |  |      |
| DEC. 7                             | 133.                 | Ī      |        |         |        |         |             | and the second second |         | 1   |        |  |      |
| DEC. 7                             | 133.                 | -      |        |         |        |         |             |                       |         |     | 24.0.1 | 12.25                                    |      |
| 30                                 | 134.                 | 4      |        |         |        |         | 1919        |                       |         |     |        |  |      |
| = 23                               | 135.                 | ī<br>9 | DH -   |         |        |         |             |                       |         |     |        |  |      |
| E NOV. 9                           | 135.                 | 4      |        |         | 1      |         |             |                       | 1999    | 14  |        |  |      |
| 1983                               | BILLI                | ONS    |        |         |        |         |             | -                     | -       |     |        |  | -    |
| = !                                | 1                    | 1      |        |         |        |         |             | T                     |         |     |        |  |      |
| ONS OF DOL                         | LARS                 |        |        |         |        |         |             |                       |         |     | BIL    | LIONS                                    | OF D |
| ATEST DATA                         | PLOTTE               | D WEEK | ENDIN  | G: DECE | MBER 1 | 4, 198  | 13          |                       |         |     |        | W. M.                                    |      |
| ·                                  | IIII                 | lu     | lui    | luu     | 111    | lui     | 1111        | 1111                  | 1111    | 111 | ш      | 1111                                     |      |
|                                    |                      |        |        | N.S.    |        |         |             | 1                     | Cara a  |     |        |  |      |
|                                    |                      |        |        |         |        |         |             |                       |         |     |        |  |      |
|                                    |                      | NU.    | 196.20 |         |        |         |             |                       |         |     |        |  |      |
|                                    |                      |        |        |         |        |         |             |                       |         |     |        |  |      |
| =                                  |                      |        | N      | 1000    |        |         |             |                       |         |     | /      |  |      |
|                                    |                      |        | 1.4    | SMALL   | TIME   | DEPOSI  | TS          |                       |         |     |        |  | -    |
|                                    |                      | 1      |        |         |        |         |             |                       |         |     |        |  |      |
|                                    |                      | 1      |        |         | 1999   |         |             |                       |         |     |        |  |      |
|                                    |                      |        |        |         |        |         |             |                       | 1       |     |        |  |      |
|                                    |                      |        | 1.16   | -       |        |         |             |                       |         |     |        |  | 130  |
|                                    |                      |        |        |         | 1.4.8. |         |             |                       |         |     |        |  |      |
|                                    | 352.                 | 1      |        |         |        | 1       |             |                       |         |     |        |  |      |
| <u> </u>                           | 350.<br>351.<br>352. | 04     |        |         |        |         | Congress of | 1999                  | 2 - St. |     |        | 1. 19                                    |      |
| DEC. 7                             | 350.                 | 2      | 12     |         |        |         |             | 1.0.00                | 1.200   |     | 1.1.1  | 1. |      |
| DEC. 7                             | 010.                 | 1      |        |         |        |         |             | 1.00                  |         |     |        |  | -    |
| NOV. 9<br>16<br>23<br>0EC. 7<br>14 | 349.                 |        |        |         |        |         |             | -                     |         |     | -      |  | -    |

1/ COMMERCIAL BANK TIME DEPOSITS ISSUED IN DENOMINATIONS OF LESS THAN \$100,000.



Digitized for FRASER http://fraser.stlouisfed.org Eederal Reserve Bank of St. Louis



TIME DEPOSITS ISSUED IN DENOMINATIONS OF \$100,000 OR MORE.

PREPARED BY FEDERAL RESERVE BANK OF ST. LOUIS