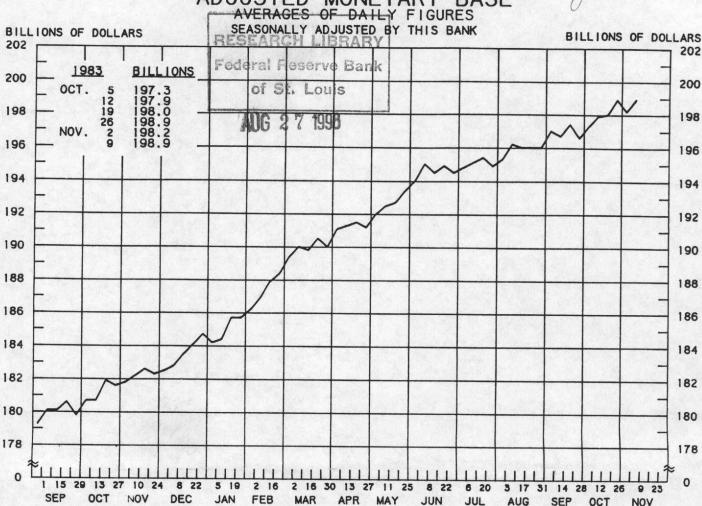
Didn't publish 11/11/83 Veterans Day
ADJUSTED MONETARY BASE



LATEST DATA PLOTTED WEEK ENDING: NOVEMBER 9, 1983

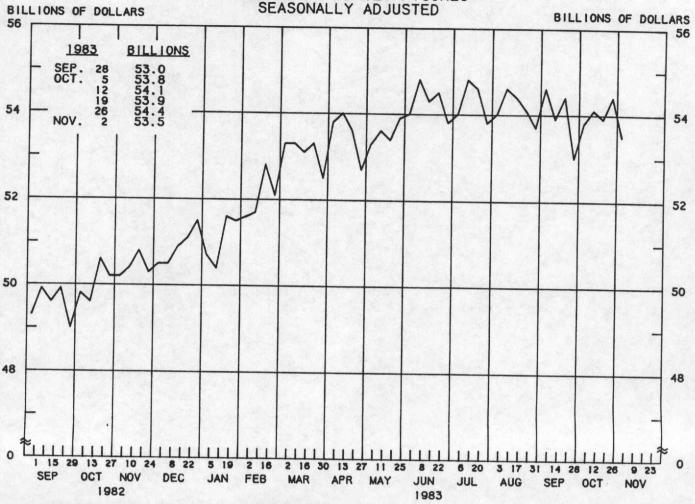
1982

THE ADJUSTED MONETARY BASE CONSISTS OF: (1) RESERVE ACCOUNTS OF FINANCIAL INSTITUTIONS AT FEDERAL RESERVE BANKS, (2) CURRENCY IN CIRCULATION (CURRENCY HELD BY THE PUBLIC AND IN THE VAULTS OF ALL DEPOSITORY INSTITUTIONS), AND (3) AN ADJUSTMENT FOR RESERVE REQUIREMENT RATIO CHANGES. THE MAJOR SOURCE OF THE ADJUSTED MONETARY BASE IS FEDERAL RESERVE CREDIT. DATA ARE COMPUTED BY THIS BANK. A DETAILED DESCRIPTION OF THE ADJUSTED MONETARY BASE IS AVAILABLE FROM THIS BANK.

1983

	ADJUSTED MONETARY BASE								
	COMPOUNDED	ANNUAL	RATES	OF CHANGE	, AVERAG	E OF FO	UR WEEKS	ENDING:	
	11/10/82	2/9/83	4/6/83	5/11/83	6/8/83	7/6/83	8/10/83	9/7/83	
TO THE AVERAGE OF FOUR WEEKS ENDING:									
4/ 6/83	12.0								
5/11/83	11.2	12.8							
6/ 8/83	11.6	13.2	10.8						
7/ 6/83	11.0	11.8	9.3	10.2					
8/10/83	10.1	10.4	7.9	7.9	5.2				
9/ 7/83 10/12/83	9.7 9.2	9.7	7.5	7.4	5.3	4.8			
11/ 9/83	9.1	9.1	7.1	6.9	5.3	5.1	5.4		
117 3700	3.1	3.0	1.2	1.1	5.8	5.7	6.3	6.7	

## ADJUSTED RESERVES AVERAGES OF DAILY FIGURES SEASONALLY ADJUSTED

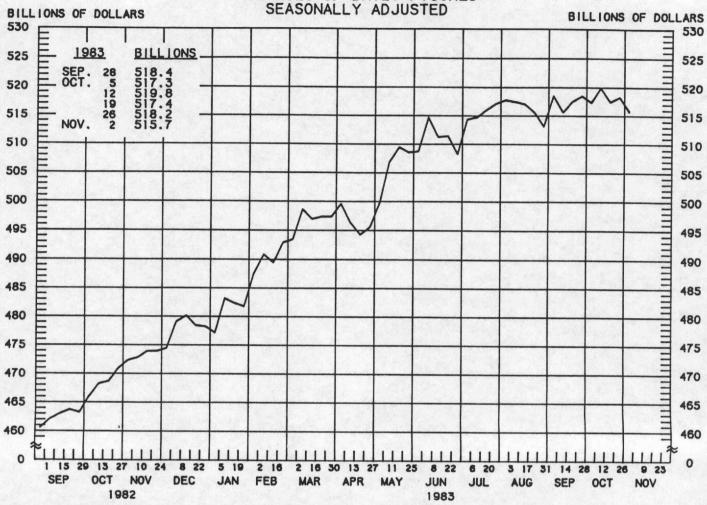


LATEST DATA PLOTTED WEEK ENDING: NOVEMBER 2, 1983

ADJUSTED MONETARY BASE (RESERVE ACCOUNTS OF FINANCIAL INSTITUTIONS AT FEDERAL RESERVE BANKS PLUS CURRENCY IN CIRCULATION) LESS CURRENCY HELD BY THE NONBANK PUBLIC.

	ADJUSTED RESERVES									
	COMPOUNDED ANNUAL RATES OF CHANGE, AVERAGE OF FOUR WEEKS ENDING:									
TO THE AVERAGE OF FOUR WEEKS ENDING:	11/3/82		3/30/83	5/4/83		6/29/83		8/31/83		
3/30/83 5/ 4/83 6/ 1/83 6/29/83 8/ 3/83 8/31/83 10/ 5/83 11/ 2/83	14.9 13.2 12.4 13.1 11.0 9.7 7.8 7.6	17.4 15.0 15.6 12.0 10.0 7.3 7.1	6.7 10.2 6.7 5.0 2.6 2.9	12.8 6.9 4.7 1.8 2.3	6.6 3.8 0.5 1.3	-2.1 -4.0 -2.1	-5.2 -2.2	-2.1		

#### MONEY STOCK (M1) AVERAGES OF DAILY FIGURES



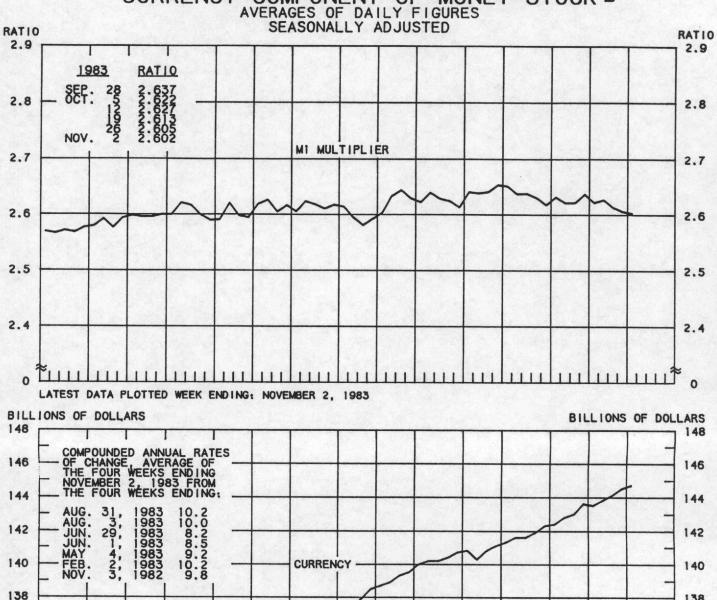
LATEST DATA PLOTTED WEEK ENDING: NOVEMBER 2, 1983

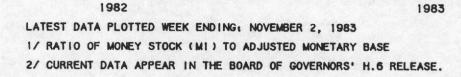
CURRENT DATA APPEAR IN THE BOARD OF GOVERNORS' H.6 RELEASE.

MI CONSISTS OF CURRENCY HELD BY THE NONBANK PUBLIC PLUS COMMERCIAL BANK DEMAND DEPOSITS HELD BY THE NONBANK PUBLIC (EXCLUDING THOSE HELD BY FOREIGN BANKS AND OFFICIAL INSTITUTIONS) AND OTHER CHECKABLE DEPOSITS OF ALL DEPOSITORY INSTITUTIONS PLUS TRAVELERS' CHECKS.

			M	DNEY STO	CK (MI)					
	COMPOUNDED ANNUAL RATES OF CHANGE, AVERAGE OF FOUR WEEKS ENDING:									
	11/3/82	2/2/83	3/30/83	5/4/83	6/1/83	6/29/83	8/3/83	8/31/83		
TO THE AVERAGE OF FOUR WEEKS ENDING:										
3/30/83 5/ 4/83 6/ 1/83 6/29/83	15.1 11.5 14.6 13.8	10.9 16.5 14.8	13.3	21.3						
8/ 3/83 8/31/83 10/ 5/83	13.4 11.9 10.9	14.0 11.8 10.5	11.4 8.9 7.8	17.1 12.4 10.2	9.4 6.0 5.1	5.1	0.0			
11/ 2/83	10.2	9.5	6.9	8.8	4.4	4.3 3.7	0.9	2.3		

#### MONEY MULTIPLIER 1 CURRENCY COMPONENT OF MONEY STOCK 2





JAN FEB

Ш

1 15 29 13 27 10 24 8 22 5 19

DEC

OCT NOV

MAR

2 16

APR MAY

2 16 30 13 27 11 25 8 22 6 20

JUN

JUL

1983

NOV.

AUG

12 19

BILLIONS

143.6 143.5 143.8 144.1

3 17 31 14 28 12 26 9 23

SEP OCT

138

136

134

132

130

0

NOV

136

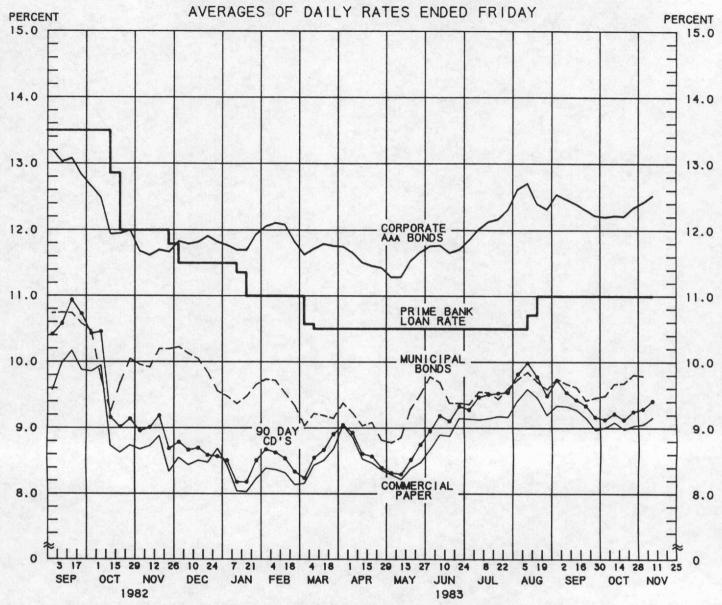
134

132

130

SEP

#### YIELDS ON SELECTED SECURITIES

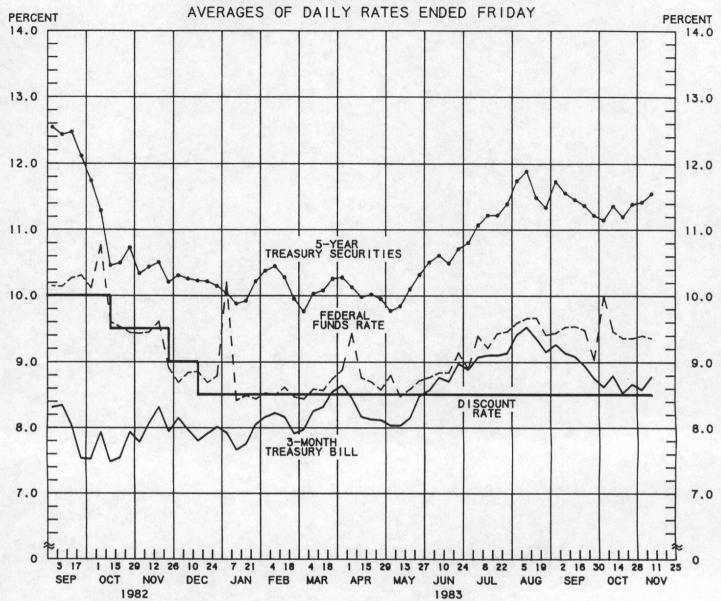


LATEST DATA PLOTTED ARE AVERAGES OF RATES AVAILABLE FOR THE WEEK ENDING: NOVEMBER 11, 1983

1983	90 DAY CD'S	30-DAY COMMERCIAL PAPER	90-DAY BANKERS' ACCEPTANCES	CORPORATE AAA BONDS	CORPORATE BAA BONDS	MUNICIPAL BONDS NOK
SEP. 2 9 16 23 30 0CT. 7 14 21 28 NOV. 4 11 * 18	9.73 9.54 9.43 9.34 9.17 9.13 9.22 9.13 9.25 9.29	9.34 9.33 9.28 9.16 8.97 9.01 9.09 8.98 9.04 9.06 9.16	9.58 9.41 9.31 9.20 9.08 9.02 9.13 9.00 9.11 9.13 9.22	12.54 12.47 12.40 12.31 12.22 12.20 12.22 12.21 12.34 12.42 12.52	13.65 13.60 13.55 13.51 13.49 13.44 13.42 13.52 13.52	9.75 9.67 9.62 9.42 9.46 9.49 9.67 9.68 9.81 9.79 N.A.

N.A. - NOT AVAILABLE

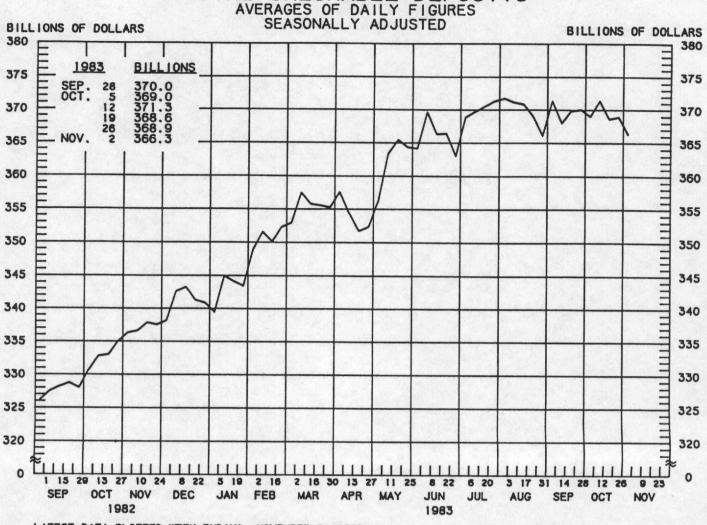
#### SELECTED INTEREST RATES



LATEST DATA PLOTTED ARE AVERAGES OF RATES AVAILABLE FOR THE WEEK ENDING: NOVEMBER 11, 1983

1983	FEDERAL FUNDS #9#	3-MONTH TREASURY BILL	6-MONTH TREASURY BILL MINER	1-YEAR TREASURY BILL	5-YEAR TREASURY SECURITIES	LONG-TERM TREASURY SECURITIES
SEP. 2 9 16 23 30 0CT. 7 14 21 28 NOV. 4 11 * 18	9.44 9.53 9.54 9.48 9.04 10.00 9.46 9.36 9.36 9.36	9.26 9.13 9.08 8.94 8.75 8.62 8.79 8.53 8.66 8.58 8.77	9.53 9.40 9.14 9.06 8.84 8.92 8.97 8.79 8.79 8.68 9.02	9.64 9.47 9.33 9.15 9.04 8.93 9.10 8.89 9.02 9.05 9.05	11.73 11.56 11.46 11.37 11.22 11.15 11.36 11.20 11.39 11.42	11.89 11.73 11.65 11.56 11.43 11.37 11.62 11.50 11.69 11.74

#### TOTAL CHECKABLE DEPOSITS 1



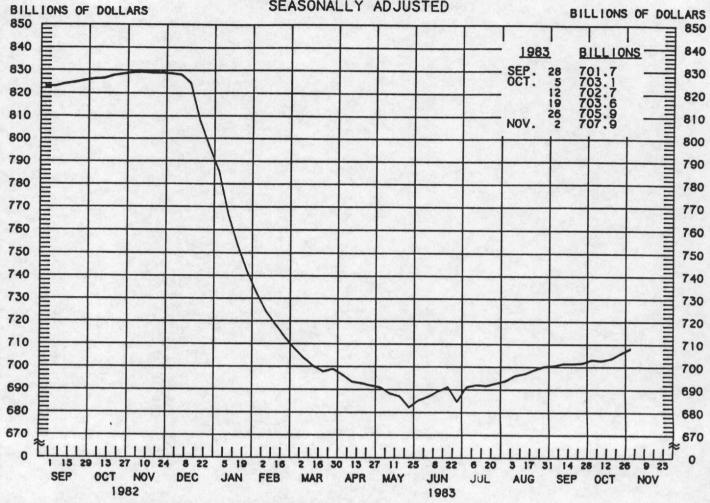
LATEST DATA PLOTTED WEEK ENDING: NOVEMBER 2, 1983

1/ DEMAND DEPOSITS PLUS OTHER CHECKABLE DEPOSITS AT ALL DEPOSITORY INSTITUTIONS

	TOTAL CHECKABLE DEPOSITS										
	COMPOUNDE	COMPOUNDED ANNUAL RATES OF CHANGE, AVERAGE OF FOUR WEEKS ENDING:									
	11/3/82	2/2/83	3/30/83	5/4/83	6/1/83	6/29/83	8/3/83	8/31/83			
TO THE AVERAGE OF FOUR WEEKS ENDING:											
3/30/83 5/ 4/83 6/ 1/83 6/29/83	16.9 11.9 16.1 15.0	10.1 17.8 15.7	14.2	25.5							
8/ 3/83 8/31/83 10/ 5/83	14.8 12.8 11.4	15.3 12.4 10.5	12.5 9.1 7.3	20.8 14.1 10.7	10.8 5.6 3.9	4.8	-2.5				
11/ 2/83	10.3	9.2	6.1	8.7	2.9	2.0	-2.1	-0.8			

#### TOTAL TIME DEPOSITS 1

ALL COMMERCIAL BANKS AVERAGES OF DAILY FIGURES SEASONALLY ADJUSTED

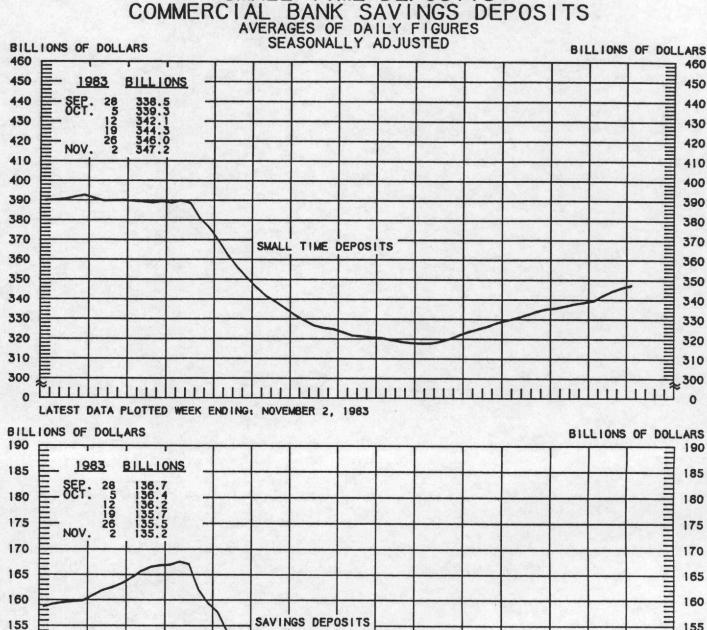


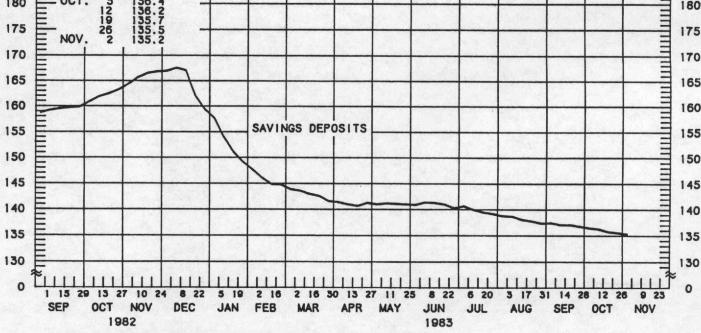
LATEST DATA PLOTTED WEEK ENDING: NOVEMBER 2, 1983

1/ SAVINGS DEPOSITS PLUS SMALL TIME DEPOSITS PLUS LARGE TIME DEPOSITS

	TOTAL TIME DEPOSITS									
	COMPOUNDED ANNUAL RATES OF CHANGE, AVERAGE OF FOUR WEEKS ENDING:									
	11/3/82	2/2/83	3/30/83	5/4/83	6/1/83	6/29/83	8/3/83	8/31/83		
TO THE AVERAGE OF FOUR WEEKS ENDING:										
3/30/83 5/ 4/83 6/ 1/83 6/29/83 8/ 3/83 8/31/83 10/ 5/83 11/ 2/83	-27.9 -24.7 -21.2	-26.7 -23.4 -18.7 -14.3 -11.3 -9.0 -7.6	-11.3 -6.7 -3.1 -0.7 0.5	-3.9 0.2 2.6 3.4 3.8	6.0 7.4 7.0 6.8	8.8 7.8 7.4	8.1 7.4	5.9		

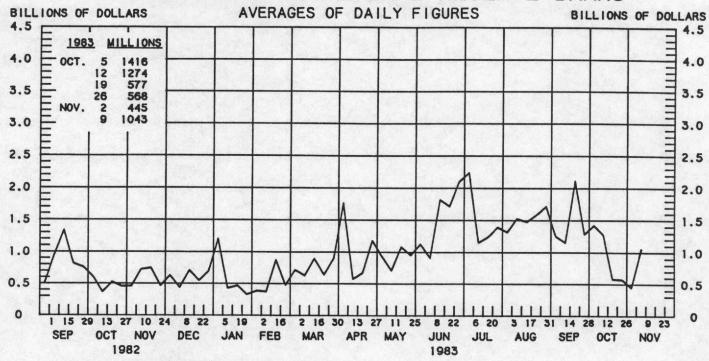
### SMALL TIME DEPOSITS 1





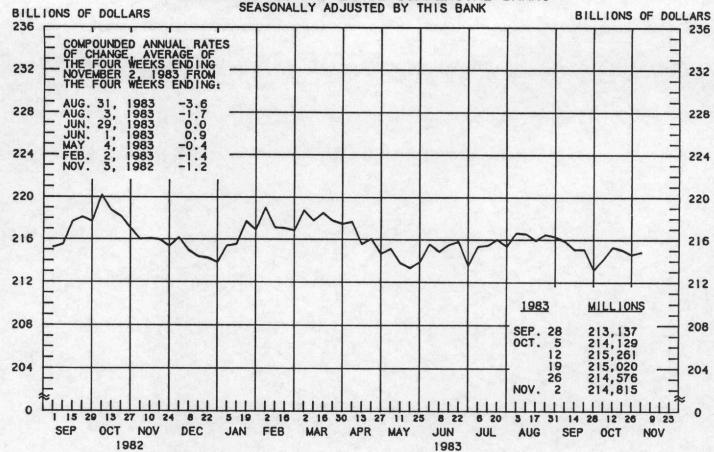
LATEST DATA PLOTTED WEEK ENDING: NOVEMBER 2, 1983 1/ COMMERCIAL BANK TIME DEPOSITS ISSUED IN DENOMINATIONS OF LESS THAN \$100,000.

#### BORROWINGS FROM FEDERAL RESERVE BANKS



LATEST DATA PLOTTED WEEK ENDING: NOVEMBER 9, 1983

## BUSINESS LOANS (COMMERCIAL AND INDUSTRIAL) WEEKLY REPORTING LARGE COMMERCIAL BANKS 2/

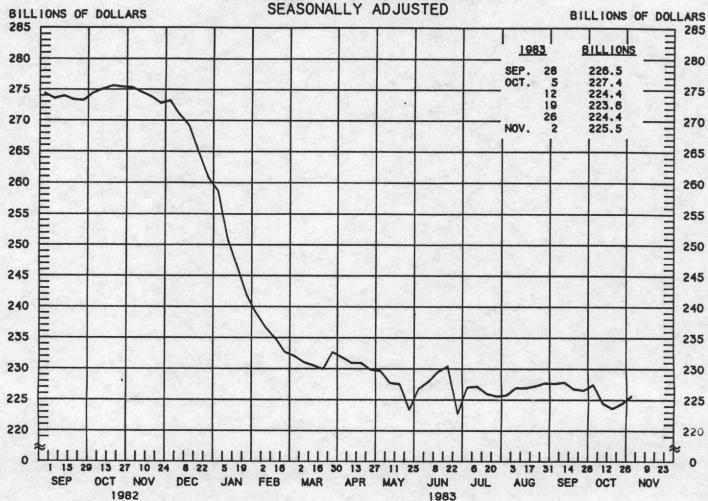


LATEST DATA PLOTTED WEEK ENDING: NOVEMBER 2, 1983

1/ BUSINESS LOANS INCLUDE BANKERS' ACCEPTANCES AND COMMERCIAL PAPER.

2/ BANKS WITH DOMESTIC ASSETS OF \$750 MILLION OR MORE

# LARGE TIME DEPOSITS ALL COMMERCIAL BANKS AVERAGES OF DAILY FIGURES



LATEST DATA PLOTTED WEEK ENDING: NOVEMBER 2, 1983
CURRENT DATA APPEAR IN THE BOARD OF GOVERNORS' H.6 RELEASE.
TIME DEPOSITS ISSUED IN DENOMINATIONS OF \$100,000 OR MORE.

PREPARED BY FEDERAL RESERVE BANK OF ST. LOUIS