U.S. Financial Data

Federal Reserve Bank of St. Louis

November 5, 1982

SET HE

NOV 9 1982TH

¹⁹⁸²The growth rate of M1 can be analyzed as the sum of the growth rates of the adjusted monetary base and its multiplier. Over long periods of time, M1 growth conforms closely to that of the adjusted base. Over shorter periods, say one or two quarters, other factors may cause discrepancies between the growth rates of the adjusted base and M1. The influences of these other factors on the growth of money are reflected in movements of the multiplier. As shown in the table below, during the first seven months of 1982, M1 grew much slower than the adjusted base due to a declining multiplier. Since July, however, M1 has grown faster than the adjusted base as the multiplier has risen sharply.

Changes in the multiplier result primarily from alterations in the public's holdings of currency or time deposits relative to their holdings of checkable deposits. In the last 13 weeks, compared with the preceding 26 weeks, there has been little change in the growth rate of currency while time deposit growth has declined. The growth rate of checkable deposits, however, has increased sharply. The result has been to reduce the ratios of currency and time deposits to checkable deposits and thereby to increase the multiplier (see page 5).

Recent alterations of deposit holdings can be related to recent interest rate declines. While all interest rates have declined sharply since the end of June, they did not fall below their beginning-of-year levels until late July (see pages 6 and 7). Thus, since late July, the slower growth of time deposits (as firms and households have substituted checkable deposits for time deposits) has resulted in a rising multiplier and faster M1 growth, even though adjusted base growth has slowed.

--Mack Ott

Growth Rates of Monetary Aggregates and Deposits (seasonally adjusted compounded annual rates of change)

Four weeks ending	Multiplier	Adjusted monetary base		Total checkable deposits	Total time <u>deposits</u>
1/6/82 - 7/28/82	-3.8%	7.8%	3.7%	2.0%	17.9%
7/28/82 - 10/27/82	8.6	6.2	15.3	18.8	6.3

Due to the Veteran's Day holiday, this release will not be published next week.



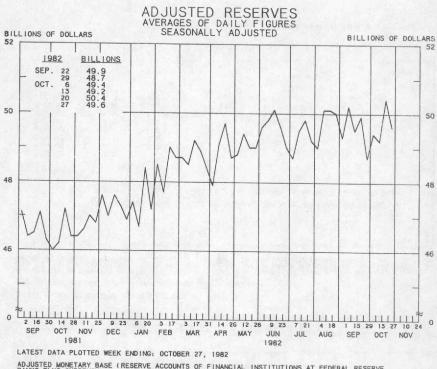
LATEST DATA PLOTTED WEEK ENDING: NOVEMBER 3, 1982

THE ADJUSTED MONETARY BASE CONSISTS OF: (1) RESERVE ACCOUNTS OF FINANCIAL INSTITUTIONS AT FEDERAL RESERVE BANKS, (2) CURRENCY IN CIRCULATION (CURRENCY HELD BY THE PUBLIC AND IN THE VAULTS OF ALL DEPOSITORY INSTITUTIONS), AND (3) AN ADJUSTMENT FOR RESERVE REQUIREMENT RATIO CHANGES. THE MAJOR SOURCE OF THE ADJUSTED MONETARY BASE IS FEDERAL RESERVE CREDIT. DATA ARE COMPUTED BY THIS BANK. A DETAILED DESCRIPTION OF THE ADJUSTED MONETARY BASE IS AVAIL-ABLE FROM THIS BANK.

	COMPOUNDED	ANNUAL	RATES	OF CHANGE	E, AVERA	GE OF FO	UR WEEKS	ENDING:
	11/4/81	2/3/82	3/31/82	5/5/82	6/2/82	6/30/82	8/4/82	9/1/82
TO THE AVERAGE OF FOUR WEEKS ENDING:								
3/31/82 5/ 5/82 6/ 2/82 6/30/82 8/ 4/82 9/ 1/82 10/ 6/82	8.9 9.3 9.4 8.3 8.3 8.4 7.9	9.2 9.4 9.3 7.7 8.0 7.4	10.4 10.0 7.5 7.9 7.1	9.6 6.3 7.1 6.3	4.7 6.2 5.5	5.0 4.5	6,3	
11/ 3/82	7.9	7.4	7.1	6.5	5.8	5.1	6.7	5.3

PREPARED BY FEDERAL RESERVE BANK OF ST. LOUIS

Digitized for FRASER http://fraser.stlouisfed.org Federal Reserve Bank of St. Louis 2

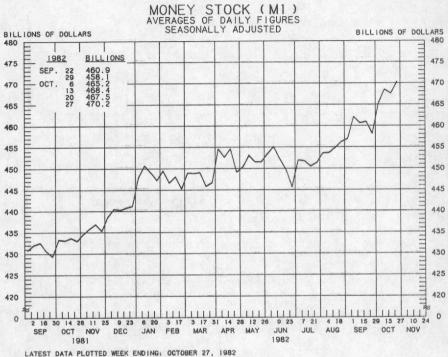


BANKS BLUS CUPPENCY IN	RESERVE ACCOUNTS	OF FINANCIAL	INSTITUTIONS AT	FEDERAL RESERVE
BANKS PLUS CURRENCY IN	CIRCULATION) LESS	CURRENCY HELD	BY THE NONBANK	PUBLIC

ADJUSTED	RESERVES
----------	----------

	10/28/81	1/27/82	3/24/82	4/28/82	5/26/82	6/30/82	7/28/82	8/25/82
O THE AVERA	GE							
NDING:	13							
3/24/82	12.7							
4/28/82	10.6	13.3						
5/26/82	9.9	11.4	3.6					
6/30/82	10.1	11.3	6.2	8.6				
7/28/82	8.1	8.2	3.0	3.3	2.4			
8/25/82	8.6	8.9	4.9	5.7	5.8	2.7		
9/29/82	7.2	7.0	3.2	3.4	3.0	0.0	3.6	
10/27/82	6.9	6.5	3.1	3.3	2.9	0.6	3.3	-1.2
				0.0		0.0	5.5	-1.2

PREPARED BY FEDERAL RESERVE BANK OF ST. LOUIS



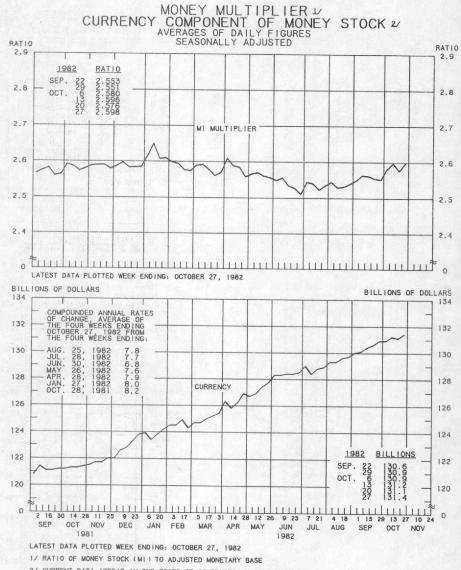
CURRENT DATA APPEAR IN THE BOARD OF GOVERNORS' H.6 RELEASE.

MI CONSISTS OF CURRENCY HELD BY THE NONBANK PUBLIC PLUS COMMERCIAL BANK DEMAND DEPOSITS HELD BY THE NONBANK PUBLIC (EXCLUDING THOSE HELD BY FOREIGN BANKS AND OFFICIAL INSTITUTIONS) AND OTHER CHECKABLE DEPOSITS OF ALL DEPOSITORY INSTITUTIONS PLUS TRAVELERS' CHECKS.

MONEY STOCK (M1)	MONEY	STOCK	(M1)
------------------	-------	-------	-----	---

	10/28/81	1/27/82	3/24/82	4/28/82	5/26/82	6/30/82	7/28/82	8/25/82
TO THE AVERAGE OF FOUR WEEKS ENDING:								
3/24/82	8.7	3.6						
4/28/82 5/26/82	9.2 7.5	2.0	4.6					
6/30/82	6.0	1.0	2.1	-2.7				
7/28/82	5.6	1.2	2.1	-1.1	-0.3			
8/25/82	6.0	2.3	3.4	1.2	2.6	5.8	1. 60	
9/29/82	6.8	3.9	5.4	4.1	5.7	9.0	12.1	
10/27/82	8.0	5.7	7.5	6.8	8.7	12.1	15.3	18.1

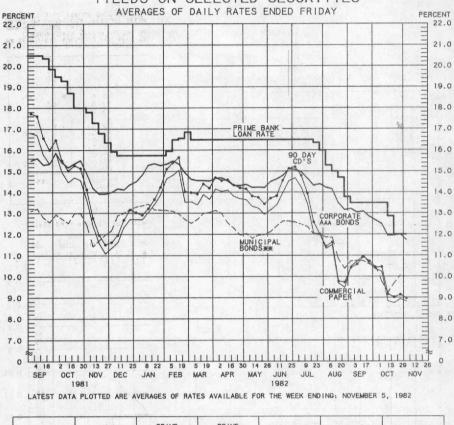
PREPARED BY FEDERAL RESERVE BANK OF ST. LOUIS



2/ CURRENT DATA APPEAR IN THE BOARD OF GOVERNORS' H.6 RELEASE.

PREPARED BY FEDERAL RESERVE BANK OF ST. LOUIS

Digitized for FRASER http://fraser.stlouisfed.org Federal Reserve Bank of St. Louis 5

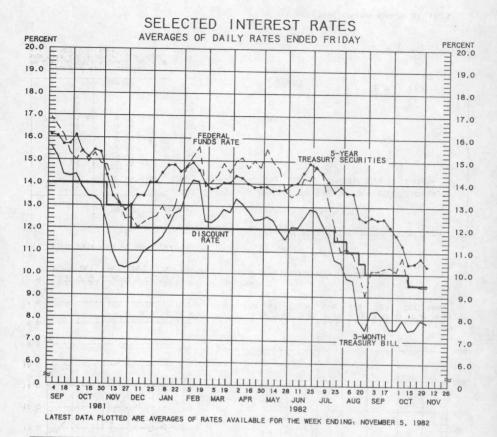


YIELDS ON SELECTED SECURITIES

s

1982	90 DAY CD'S	PRIME COMMERCIAL PAPER NOISE	PRIME BANKERS' ACCEPTANCES	CORPORATE AAA BONDS	CORPORATE BAA BONDS	MUNICIPAL BONDS 3696
SEP. 3 10 17 24 OCT. 1 8 15 22 29 NOV. 5 # 12 19 26	10.42 10.58 10.94 10.73 10.43 10.46 9.16 9.02 9.14 8.97	10.48 10.72 11.00 10.65 10.35 10.23 8.83 8.75 8.93 8.83 8.83	10.18 10.38 10.73 10.52 10.15 8.96 8.83 8.98 8.81	13.20 13.03 13.08 12.83 12.66 12.49 11.94 11.95 12.00 11.73	15.73 15.63 15.72 15.65 15.40 15.21 14.53 14.57 14.57 14.47	10.74 10.75 10.74 10.58 10.48 9.75 9.25 9.69 10.05 N.A.

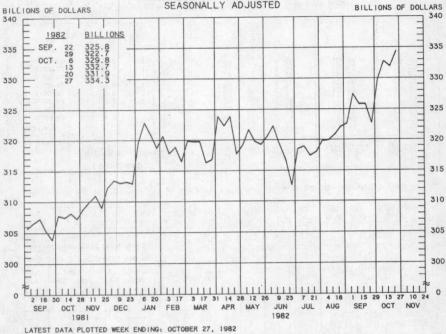
PREPARED BY FEDERAL RESERVE BANK OF ST. LOUIS



1982	FEDERAL FUNDS ##	3-MONTH TREASURY BILL	6-MONTH TREASURY BILL #3##	1-YEAR TREASURY BILL	5-YEAR TREASURY SECURITIES	LONG-TERM TREASURY SECURITIES
SEP. 3 10 17 24 0CT. 1 8 15 29 NOV. 5 # 12 19 26	10.15 10.14 10.27 10.31 10.77 9.60 9.53 9.44 9.43	8.31 8.34 8.03 7.55 7.93 7.48 7.54 7.93 7.80	9.75 9.61 9.70 9.24 9.23 7.73 7.76 8.47 8.23	10.12 10.09 10.12 9.77 9.51 9.24 8.19 8.28 8.58 8.38	12.54 12.43 12.47 12.71 1.74 11.29 10.46 10.50 10.73 10.36	12.16 12.03 12.02 11.68 11.54 11.28 10.50 10.57 10.74 10.30

AVERAGES OF RATES AVAILABLE. ### SEVEN-DAY AVERAGES FOR WEEK ENDING WEDNESDAY TWO DAYS EARLIER THAN DATE SHOWN. ECURRENT DATA APPEAR IN THE BOARD OF GOVERNORS' H.15 RELEASE. #### NEW ISSUE RATE RATES ON LONG-TERM TREASURY SECURITIES ARE COMPUTED BY THE FEDERAL RESERVE BANK OF ST. LOUIS. TREASURY BILL YIELDS ON DISCOUNT BASIS.

PREPARED BY FEDERAL RESERVE BANK OF ST. LOUIS

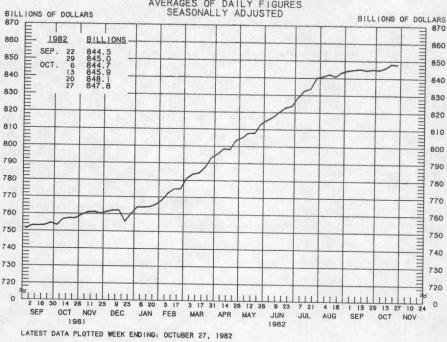


TOTAL CHECKABLE DEPOSITS 1/ AVERAGES OF DAILY FIGURES SEASONALLY ADJUSTED

1/ DEMAND DEPOSITS PLUS OTHER CHECKABLE DEPOSITS AT ALL DEPOSITORY INSTITUTIONS

			TOTAL	CHECKAE	BLE DEPOS	SITS		
	COMPOUND	ED ANNUAL	RATES	OF CHANG	E, AVERA	GE OF FO	UR WEEKS	ENDING
	10/28/81	1/27/82	3/24/82	4/28/82	5/26/82	6/30/82	7/28/82	8/25/82
TO THE AVERAGE OF FOUR WEEKS ENDING:								
3/24/82 4/28/82 5/26/82 6/30/82 7/28/82	9.3 9.5 7.0 4.9 4.6	1.8 -0.6 -2.1 -1.4	1.8 -1.4 -0.6	-7.3 -4.5	-3.0	6,3		
8/25/82 9/29/82 10/27/82	5.2 6.3 8.0	0.1 2.3 4.9	1.3 4.0 7.1	-1.1 2.6 6.5	1.0 5.0 9.3	10.1 14.6	13.8 18.8	22.6

PREPARED BY FEDERAL RESERVE BANK OF ST. LOUIS



1/ SAVINGS DEPOSITS PLUS SMALL TIME DEPOSITS PLUS LARGE TIME DEPOSITS

TOTAL TIME DEPOSITS

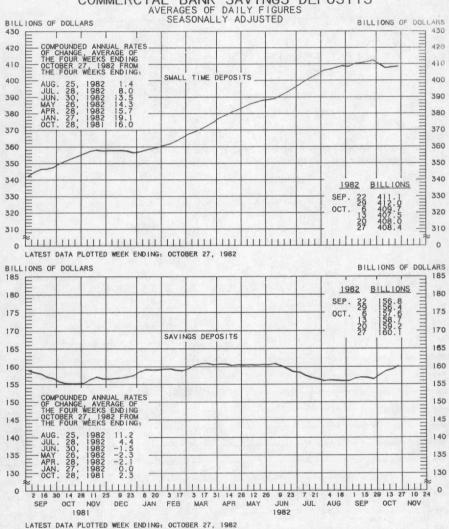
COMPOUNDED ANNUAL RATES OF CHANGE, AVERAGE OF FOUR WEEKS ENDING: 10/28/81 1/27/82 3/24/82 4/28/82 5/26/82 6/30/82 7/28/82 8/25/82 TO THE AVERAGE OF FOUR WEEKS ENDING: 9.4 11.6 12.2 13.0 3/24/82 4/28/82 19.2 18.6 18.3 18.9 18.1 16.0 5/26/82 19.2 6/30/82 18.6 17.1 7/28/82 13.9 13.8 12.8 19.4 18.2 15.5 13.7 18.7 19.6 8/25/82 17.7 12.2 9.9 17.6 9/29/82 14.2 13.6 8.0 10/27/82 12.0 14.6 12.3 11.6 3.4

9

PREPARED BY FEDERAL RESERVE BANK OF ST. LOUIS

Digitized for FRASER http://fraser.stlouisfed.org Eederal Reserve Bank of St. Louis

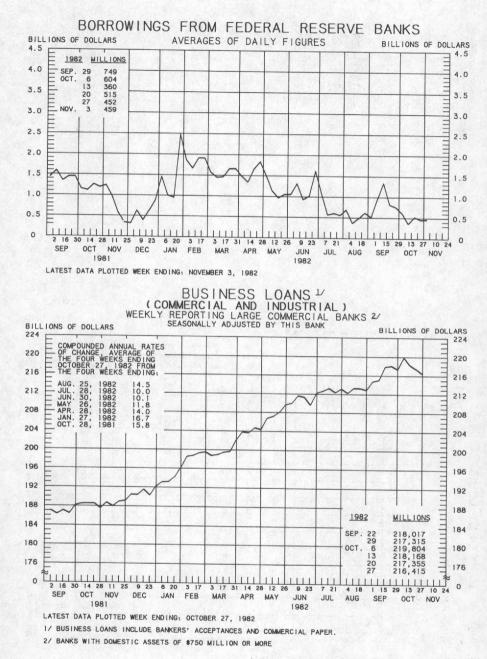
TOTAL TIME DEPOSITS 1/ ALL COMMERCIAL BANKS AVERAGES OF DAILY FIGURES SEASONALLY ADJUSTED



1/ COMMERCIAL BANK TIME DEPOSITS ISSUED IN DENOMINATIONS OF LESS THAN \$100,000.

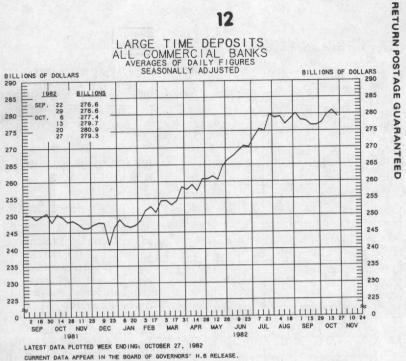
SMALL TIME DEPOSITS 12 COMMERCIAL BANK SAVINGS DEPOSITS AVERAGES OF DAILY FIGURES

PREPARED BY FEDERAL RESERVE BANK OF ST. LOUIS



11

PREPARED BY FEDERAL RESERVE BANK OF ST. LOUIS



TIME DEPOSITS ISSUED IN DENOMINATIONS OF \$100,000 OR MORE.

PREPARED BY FEDERAL RESERVE BANK OF ST. LOUIS

Digitized for FRASER http://fraser.stlouisfed.org ederal Reserve Bank of St. Louis 12

FEDERAL RESERVE BANK OF ST. LOUIS P. O. BOX 442 ST. LOUIS, MISSOURI 63166

.