

FINANCIAL DATA.

Week ending: May 5, 1982

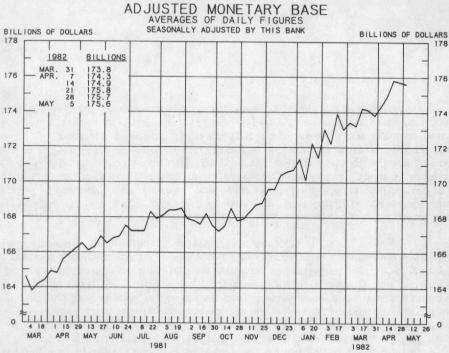
LIBRARY

MAY 1 0 1982

The Board of Governors has amended Regulation D, which governs the reserve requirements of depository institutions, to eliminate reserve requirements on nonpersonal time deposits with original maturities of 3-1/2 years or longer. Nonpersonal time deposits with shorter maturities will remain subject to a 3 percent reserve requirement, in accordance with the provisions of the Monetary Control Act of 1980. Previously, only nonpersonal time deposits with maturities of 4 years or longer were subject to a zero percent reserve requirement.

This new reserve requirement became effective for the week beginning April 29, 1982, in order to coincide with the Depository Institutions Deregulation Committee's (DIDC) establishment of a new category of time deposits that commercial banks and thrift institutions were permitted to offer beginning May 1, 1982. This new category has a minimum original maturity of 3-1/2 years and no interest rate ceiling. The minimum maturity of this new deposit will be reduced annually by one year until March 31, 1986, when interest rate ceilings will be eliminated for all new time deposits, regardless of maturity. The Board, while noting that the reserve requirement change was made, in part, to facilitate the DIDC's authorization of this new category of time deposits, indicated that it has made no commitment to further change the reserve requirements on nonpersonal time deposits in accordance with the DIDC's schedule for eliminating interest rate ceilings.

The Board's modification of reserve requirements will increase the reserve adjustment magnitude (RAM) used by this Bank to calculate the adjusted monetary base (source base plus RAM). RAM is calculated by subtracting the required reserves of all depository institutions from an amount they would be required to hold if the reserve requirements of a base period were in effect. This change will increase the adjusted monetary base by the amount of reserves released by exempting nonpersonal time deposits with original maturities of between 3-1/2 and 4 years from reserve requirements, unless the Federal Reserve offsets its effect by reducing the source base.

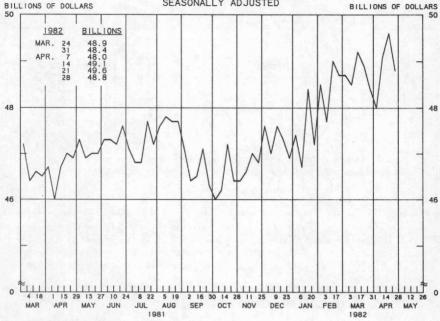


LATEST DATA PLOTTED WEEK ENDING: MAY 5, 1982

THE ADJUSTED MONETARY BASE CONSISTS OF: (1) RESERVE ACCOUNTS OF FINANCIAL INSTITUTIONS AT FEDERAL RESERVE BANKS, (2) CURRENCY IN CIRCULATION CURRENCY HELD BY THE PUBLIC AND IN THE VAULTS OF COMMERCIAL BANKS), AND (3) AN ADJUSTMENT FOR RESERVE REQUIREMENT ATTOCHANGES, THE MAJOR SOURCE OF THE ADJUSTED MONETARY BASE IS FEDERAL RESERVE CREDIT. DATA AVAILABLE FROM THIS BANK. A DETAILED DESCRIPTION OF THE ADJUSTED MONETARY BASE IS AVAILABLE FROM THIS BANK.

		ADJUSTED MONETARY BASE									
		COMPOUNDED	COMPOUNDED ANNUAL RATES OF CHANGE, AVERAGE OF FOUR WEEKS ENDIN								
		5/6/81	8/5/81	10/7/81	11/4/81	12/2/81	1/6/82	2/3/82	3/3/82		
TO THE OF FOU ENDING	AVERAGE UR WEEKS										
10/		2.1		F. 944							
11/		2.2	0.0								
12/	6/82	2.9	1.8	5.2	10.1						
	3/82	4.5	4.6	7.9	9.4	10.0					
	3/82	5.1	5.4	8.3	9.8	10.3	9.1				
	7/82	5.2	5.5	7.9	8.9	9.2	8.0	8.4			
5/ !	5/82	5.7	6.1	8.3	9.3	9.5	8.7	9.2	8.3		

ADJUSTED RESERVES AVERAGES OF DAILY FIGURES SEASONALLY ADJUSTED



LATEST DATA PLOTTED WEEK ENDING: APRIL 28, 1982

ADJUSTED MONETARY BASE (RESERVE ACCOUNTS OF FINANCIAL INSTITUTIONS AT FEDERAL RESERVE BANKS PLUS CURRENCY IN CIRCULATION) LESS CURRENCY HELD BY THE NONBANK PUBLIC.

	ADJUSTED RESERVES									
	COMPOUNDED ANNUAL RATES OF CHANGE, AVERAGE OF FOUR WEEKS ENDING:									
	4/29/81	7/29/81	9/30/81	10/28/81	11/25/81	12/30/81	1/27/82	3/3/82		
TO THE AVERAGE OF FOUR WEEKS ENDING:										
9/30/81 10/28/81 11/25/81 12/30/81 1/27/82 3/ 3/82	-0.5 -0.9 0.0 1.6 2.0 4.6	-5.0 -2.6 0.5 1.3 5.0	1.4 5.3 5.3 9.9	9.0 8.0 12.9	9.0 15.1	17.0				
3/31/82 4/28/82	4.9	5.4 5.1	9.7 8.7	12.1	13.5	14.3	18.3	5.5		





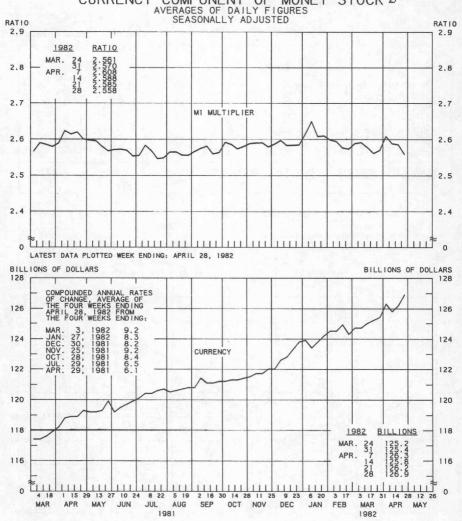
LATEST DATA PLOTTED WEEK ENDING: APRIL 28, 1982

CURRENT DATA APPEAR IN THE BOARD OF GOVERNORS' H. 6 RELEASE.

MI CONSISTS OF CURRENCY HELD BY THE NONBANK PUBLIC PLUS COMMERCIAL BANK DEMAND DEPOSITS HELD BY THE NONBANK PUBLIC (EXCLUDING THOSE HELD BY FOREIGN BANKS AND OFFICIAL INSTITUTIONS) AND OTHER CHECKABLE DEPOSITS OF ALL DEPOSITORY INSTITUTIONS PLUS TRAVELERS' CHECKS.

				MONEY ST	OCK (MI)			
	COMPOUND	ED ANNUAL	RATES	OF CHAN	GE, AVER	AGE OF FO	OUR WEEKS	ENDING:
	4/29/81	7/29/81	9/30/81	10/28/81	11/25/81	12/30/81	1/27/82	3/3/82
TO THE AVERAGE OF FOUR WEEKS ENDING:								
9/30/81 10/28/81 11/25/81	-1.0 0.1 1.1	3.6	7.0					
12/30/81 1/27/82 3/ 3/82	2.7 4.9 3.9	6.3 9.2 7.0	9.1 13.0 9.0	10.3 15.1 9.6	18.7	8.8		
3/31/82 4/28/82	3.7	6.4	7.8	8.0 9.3	8.2 9.6	6.5	-1.4 3.7	8.6

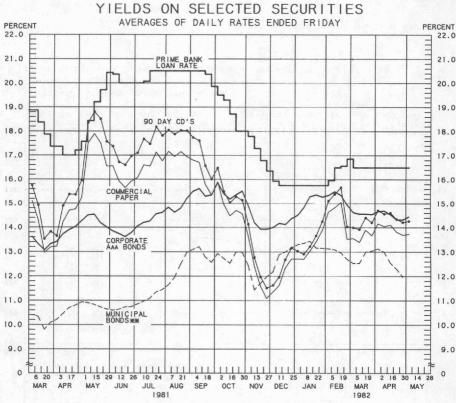
MONEY MULTIPLIER DE CURRENCY COMPONENT OF MONEY STOCK 20



LATEST DATA PLOTTED WEEK ENDING: APRIL 28, 1982

1/ RATIO OF MONEY STOCK (MI) TO ADJUSTED MONETARY BASE

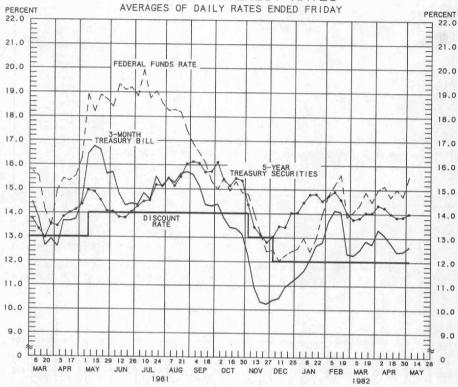
2/ CURRENT DATA APPEAR IN THE BOARD OF GOVERNORS' H.6 RELEASE.



LATEST	DATA	PLOTTED	ARE	AVERAGES	OF	RATES	AVAILABLE	FOR	THE	WEEK	ENDING:	MAY	7,	1982	

198	2	90 DAY CD'S	PRIME COMMERCIAL PAPER ****	PRIME BANKERS' ACCEPTANCES	CORPORATE AAA BONDS	CORPORATE BAA BONDS	MUNICIPAL BONDS ***
MAR. APR.	5 12 19 26 2 9 16 23 30	13.99 13.92 14.40 14.20 14.70 14.56 14.60 14.34	13.55 13.40 13.89 13.67 14.15 14.04 14.10 13.81 13.69	13.53 13.57 13.95 13.81 14.22 14.17 14.14 13.91 13.76	14.61 14.55 14.55 14.53 14.66 14.68 14.53 14.31	16.84 16.74 16.84 16.79 16.91 16.89 16.69 16.70	12.53 12.53 12.99 13.04 13.13 12.99 12.54 12.29
	7 * 14 21 28	14.26	13.73	13.76	14.44	16.76	N.A.

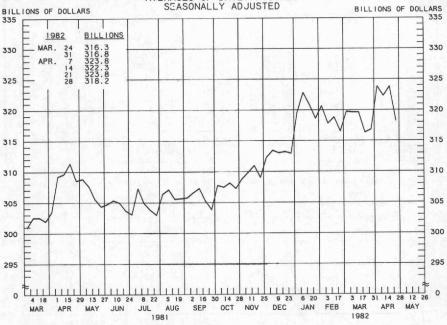




LATEST DATA PLOTTED ARE AVERAGES OF RATES AVAILABLE FOR THE WEEK ENDING: MAY 7, 1982

1982	FEDERAL FUNDS #6#	3-MONTH TREASURY BILL	6-MONTH TREASURY BILL ****	1-YEAR TREASURY BILL	5-YEAR TREASURY SECURITIES	LONG-TERM TREASURY SECURITIES
MAR. 5 12 19 26 APR. 2 16 23 30 MAY 7 * 14 21 28	14.07 14.35 14.89 14.48 14.99 15.15 14.68 15.01 14.72 15.53	12.26 12.47 12.85 12.72 13.32 13.10 12.77 12.39 12.42 12.61	12.79 12.06 12.06 12.67 13.24 12.80 12.90 12.72 12.64 12.78	12. 27 12. 30 12. 58 12. 50 12. 76 12. 69 12. 59 12. 38 12. 38	13.76 13.82 14.04 14.03 14.34 14.25 14.00 13.85 13.87 14.00	13.29 13.37 13.39 13.31 13.56 13.50 13.18 13.07 13.12 13.21



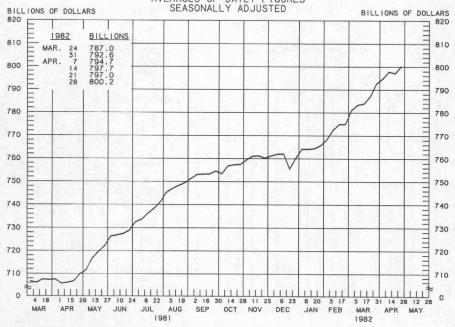


LATEST DATA PLOTTED WEEK ENDING: APRIL 28, 1982

1/ DEMAND DEPOSITS PLUS OTHER CHECKABLE DEPOSITS AT ALL DEPOSITORY INSTITUTIONS

	TOTAL CHECKABLE DEPOSITS										
	COMPOUNDED ANNUAL RATES OF CHANGE, AVERAGE OF FOUR WEEKS ENDING										
	4/29/81	7/29/81	9/30/81	10/28/81	11/25/81	12/30/81	1/27/82	3/3/82			
TO THE AVERA OF FOUR WEEK ENDING:											
9/30/81 10/28/81	-3.0 -1.4	3.9									
11/25/81 12/30/81	-0.1 1.6	5.0	8.6 10.0 15.6	10.8	22.1						
1/27/82 3/ 3/82 3/31/82	4.7 3.3 2.9	10.6 7.5 6.6	9.9	10.3	10.7	9.8	-4.2				
4/28/82	4.0	7.6	9.4	9.6	9.7	9.0	1.9	8.0			

TOTAL TIME DEPOSITS V ALL COMMERCIAL BANKS AVERAGES OF DAILY FIGURES SEASONALLY ADJUSTED

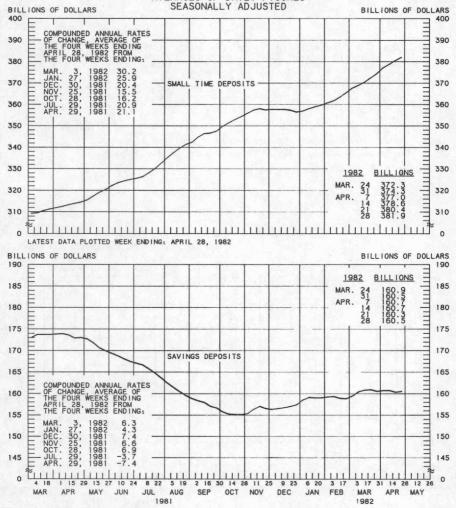


LATEST DATA PLOTTED WEEK ENDING: APRIL 28, 1982

1/ SAVINGS DEPOSITS PLUS SMALL TIME DEPOSITS PLUS LARGE TIME DEPOSITS

	TOTAL TIME DEPOSITS										
	COMPOUNDED ANNUAL RATES OF CHANGE, AVERAGE OF FOUR WEEKS ENDIN										
	4/29/81	7/29/81	9/30/81	10/28/81	11/25/81	12/30/81	1/27/82	3/3/82			
TO THE AVERAGE OF FOUR WEEKS ENDING:											
9/30/81 10/28/81 11/25/81 11/25/81 12/30/81 1/27/82 3/ 3/82 3/31/82 4/28/82	16.2 14.4 13.5 11.3 11.0 11.6 12.3 12.8	10.7 9.9 7.4 7.5 8.9 10.1	6.1 3.4 4.5 7.1 9.0 10.3	2.9 4.5 7.7 9.8	3.2 7.7 10.3 11.9	12.7 14.9 15.9	18.0 18.4	19.5			

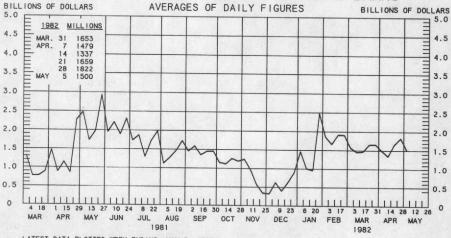
SMALL TIME DEPOSITS LACOMMERCIAL BANK SAVINGS DEPOSITS AVERAGES OF DAILY FIGURES SEASONALLY ADJUSTED BILL



LATEST DATA PLOTTED WEEK ENDING: APRIL 28, 1982

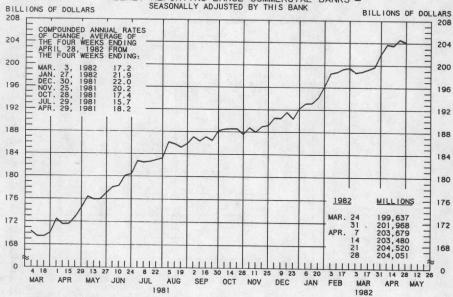
1/ COMMERCIAL BANK TIME DEPOSITS ISSUED IN DENOMINATIONS OF LESS THAN \$100,000.

BORROWINGS FROM FEDERAL RESERVE BANKS



LATEST DATA PLOTTED WEEK ENDING: MAY 5, 1982

BUSINESS LOANS 1/
(COMMERCIAL AND INDUSTRIAL)
WEEKLY REPORTING LARGE COMMERCIAL BANKS 2/
SEASONALLY ADJUSTED BY THIS BANK



LATEST DATA PLOTTED WEEK ENDING: APRIL 28, 1982

1/ BUSINESS LOANS INCLUDE BANKERS' ACCEPTANCES AND COMMERCIAL PAPER.

2/ BANKS WITH DOMESTIC ASSETS OF \$750 MILLION OR MORE



LATEST DATA PLOTTED WEEK ENDING: APRIL 28, 1982

CURRENT DATA APPEAR IN THE BOARD OF GOVERNORS' H.6 RELEASE.

TIME DEPOSITS ISSUED IN DENOMINATIONS OF \$100,000 OR MORE.