FINANCIAL DATA.

## Week ending: June 24, 1981

5.

The Board of Governors has released a revision of the money stock measures and related data to include "benchmark" adjustments for the June, September and December 1980 call reports. In addition, travelers checks of nonbank issuers have been added to the historical series for M1A and the broader aggregates. Inclusion of travelers checks raises the levels of the money stock measures, but affects the growth rates only minimally. The revisions also incorporate daily deposits data for foreign-related institutions, other checkable deposits at thrift institutions and deposits data for institutions with total deposits between \$2 million and \$15 million. Daily data of nonmember banks with total deposits greater than \$15 million were incorporated in the last benchmark revision in January 1981.

The benchmark revision has lowered the level of demand deposits. The downward revisions of late 1979 and 1980 lowered the monthly level of demand deposits by less than \$1 billion. Much larger downward revisions to demand deposits for the first five months of 1981 reflect the new reports of quarterly reporting institutions. The benchmark revision has also raised the other checkable deposit component of M1B.

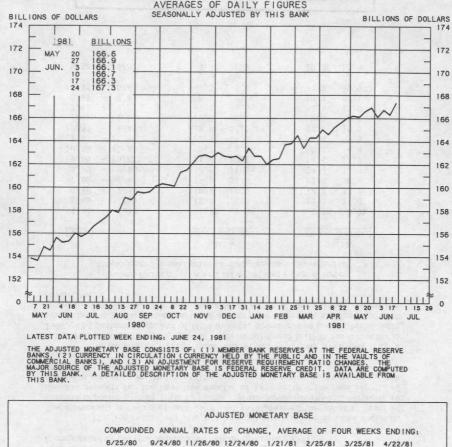
As illustrated by the table below, the revisions have had only a minor effect on the monthly growth rates of M1A and M1B in most months in 1980. The pattern of growth of M1B in 1981, however, has been altered, with slower growth in the revised series in January and February, and faster growth in April. All money stock data and related series in this release are on the revised basis.

Period				AIA Revised		11B Revised
4/80	-	5/80	1.3%	1.0%	1.2%	0.9%
5/80	-	6/80	13.2	10.9	13.5	11.6
6/80	-	7/80	10.2	10.1	14.4	14.2
7/80	-	8/80	19.9	21.6	23.8	25.4
8/80	-	9/80	10.9	11.9	14.3	15.4
9/80	-	10/80	11.9	12.1	14.4	13.9
10/80	-	11/80	5.7	3.8	9.4	8.4
11/80	-	12/80	-11.1	-10.5	-9.4	-9.6
12/80	-	1/81	-29.6	-32.7	14.6	10.9
1/81	-	2/81	-19.5	-22.5	9.0	5.9
2/81	-	3/81	-5.1	-4.5	11.8	13.9
3/81	-	4/81	0.3	2.7	20.4	24.7
4/81	-	5/81	-4.5	-5.4	-4.9	-5.9
5/80	-	5/81	-0.9	-1.5	10.5	10.3

Growth Rates of M1A and M1B: Old and Revised Series (compounded annual rates of change; seasonally adjusted)

THIS RELEASE WILL NOT BE PUBLISHED NEXT WEEK DUE TO A HOLIDAY ON FRIDAY, JULY 3, 1981.

Prepared by Federal Reserve Bank of St. Louis Released: June 26, 1981



ADJUSTED MONETARY BASE AVERAGES OF DAILY FIGURES

PREPARED BY FEDERAL RESERVE BANK OF ST. LOUIS

8.2

8.6

8.8

6.2

5.4

Digitized for FRASER http://fraser.stlouisfed.org Federal Reserve Bank of St. Louis

TO THE AVERAGE OF FOUR WEEKS ENDING: 11/26/80

12/24/80

1/21/81

2/25/81

3/25/81

4/22/81

5/27/81

6/24/81

11.1

9.6

7.3

7.4

7.5

7.1

8.0

5.1

5.6

5.9

6.4

5.8

0.8

1.2

3.9

4.9

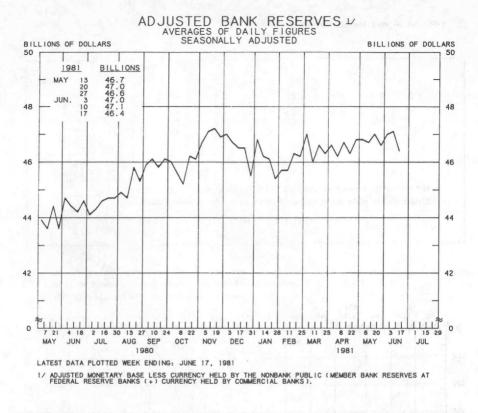
4.3

1.1 3.2 4.4 5.5

4.7

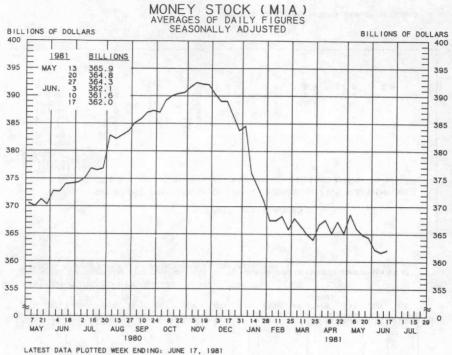
4.7 5.8 6.7

5.6



			ADJ	USTED BAN	WK RESERV	VES		
	COMPOUND	ED ANNUA	RATES	OF CHANG	E, AVERA	GE OF FO	OUR WEEK	S ENDING:
	6/18/80	9/17/80	11/19/80	12/17/80	1/14/81	2/18/81	3/18/81	4/15/81
TO THE AVERAGE OF FOUR WEEKS ENDING:								
11/19/80 12/17/80 1/14/81	14.5 12.1 8.4	9.0 3.4	-6.7					
2/18/81 3/18/81 4/15/81	5.4 7.0 6.3	0.0 3.1 2.7	-8.3 -1.9 -1.6	-11.7 -2.5 -1.9	2.5	10.4		
5/20/81 6/17/81	6.4	3.3	0.0	0.0	3.2	9.0	3.8	3.8

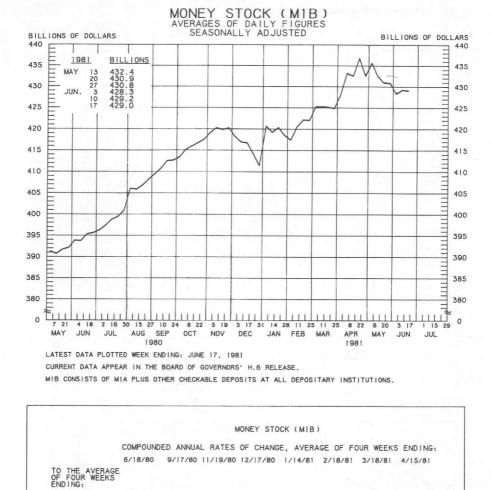
PREPARED BY FEDERAL RESERVE BANK OF ST. LOUIS



CURRENT DATA APPEAR IN THE BOARD OF GOVERNORS' H.6 RELEASE.

			1	MONEY STO	DCK (MIA	)		
	COMPOUND	DED ANNUA	L RATES	OF CHANG	E, AVERA	GE OF F	OUR WEEKS	ENDING:
	6/18/80	9/17/80	11/19/80	12/17/80	1/14/81	2/18/81	3/18/81	4/15/81
TO THE AVERAGE OF FOUR WEEKS ENDING:								
11/19/80	12.7	5.0						
1/14/81	4.8	-2.1	-14.0					
2/18/81 3/18/81	-1.6	-10.1	-21.7	-28.0				
4/15/81	-2.1	-9.7	-18.6	-22.3	-22.5	-4.7		
5/20/81	-1.8	-7.3	-12.6	-13.9	-12.0	-2.6	-0.2	
6/17/81	-2.7	-7.8	-12.6	-13.6	-12.0	-4.9	-4.0	-5.1

PREPARED BY FEDERAL RESERVE BANK OF ST. LOUIS



PREPARED BY FEDERAL RESERVE BANK OF ST. LOUIS

16.5 13.3 7.2

12.1

4.7

-0.4

Digitized for FRASER http://fraser.stlouisfed.org Federal Reserve Bank of St. Louis

11/19/80

12/17/80

1/14/81

2/18/81

3/18/81

4/15/81

5/20/81

6/17/81

16.0

12.7

10.2

9.9

10.5

11.1

10.8

9.0

7.8

5.5

8.3 8.3 6.3 -4.3 0.4 3.8 6.3

6.6

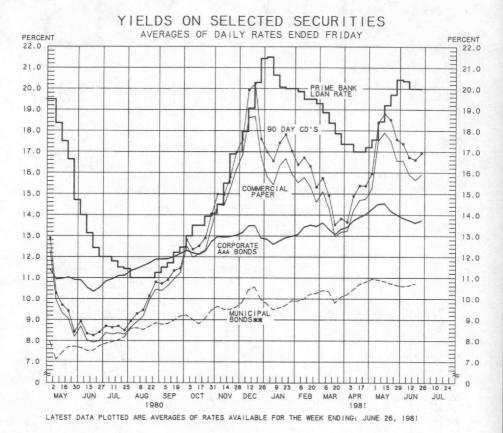
4.2

2.2 6.3 8.7

8.6

5.5

11.6 13.3 11.9 7.5



1981	90 DAY CD'S	PRIME COMMERCIAL PAPER ***	PRIME BANKERS' ACCEPTANCES	CORPORATE AAA BONDS	CORPORATE BAA BONDS	MUNICIPA BONDS **
MAY 1 8 22 29 JUNE 5 12 19 26 #	15.95 18.36 18.80 18.51 17.57 17.37 16.72 16.60 16.92	15.24 17.52 17.89 17.51 16.55 16.56 15.91 15.65	15.55 17.85 18.18 16.73 16.77 16.17 16.15 16.29	14.26 14.50 14.53 14.18 14.00 13.84 13.73 13.61 13.72	15.80 15.94 15.96 16.01 15.90 15.78 15.78 15.75 15.80	10.94 10.90 10.83 10.73 10.64 10.59 10.63 10.73 N.A.

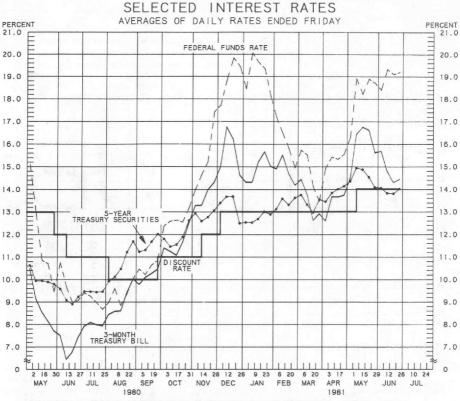
\* AVERAGES OF RATES AVAILABLE. \*\*\* BOND BUYER'S AVERAGE INDEX OF 20 MUNICIPAL BONDS, THURSDAY DATA. \*\*\*\* DATA ARE 4-MONTH COMMERCIAL PAPER RATES. N.A. - NOT AVAILABLE

24

26 \* 3 10 17 JULY

PREPARED BY FEDERAL RESERVE BANK OF ST. LOUIS

Digitized for FRASER http://fraser.stlouisfed.org Federal Reserve Bank of St. Louis 6



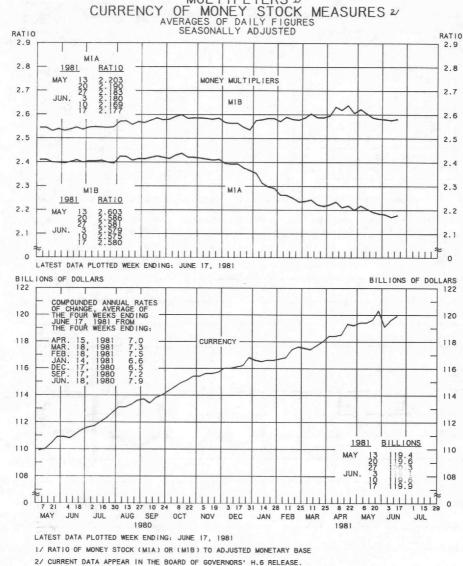
LATEST DATA PLOTTED	ARE AVERAGES	OF RATES	AVAILABLE FO	R THE WEEK	ENDING:	JUNE 26,	1981
---------------------	--------------	----------	--------------	------------	---------	----------	------

1981	FEDERAL FUNDS ###	3-MONTH TREASURY BILL	6-MONTH TREASURY BILL #900#	1-YEAR TREASURY BILL	5-YEAR TREASURY SECURITIES	LONG-TERM TREASURY SECURITIES
MAY 1 8 22 29 JUNE 5 12 19 26 <b>*</b> JULY 3 10 17 24 31	16.28 18.91 18.21 18.89 18.71 18.40 19.33 19.10 19.20	14.52 16.44 16.75 16.61 15.61 15.69 14.79 14.31 14.45	14.04 15.10 15.53 15.03 15.68 14.49 14.00 13.36 13.94	13.41 14.44 14.68 14.42 13.67 13.53 13.15 13.03 13.22	14.36 14.94 14.88 14.54 14.09 14.06 13.83 13.81 14.02	13.37 13.78 13.60 13.27 13.01 12.93 12.73 12.62 12.77

\* AVERAGES OF RATES AVAILABLE. \*\*\* SEVEN-DAY AVERAGES FOR WEEK ENDING WEDNESDAY TWO DAYS EARLIER THAN DATE SHOWN. CURRENT DATA APPEAR IN THE BOARD OF GOVERNORS' H.9 RELEASE. \*\*\*\* NEW ISSUE RATE RATES ON LONG-TERM TREASURY SECURITIES ARE COMPUTED BY THE FEDERAL RESERVE BANK OF ST. LOUIS. TREASURY BILL YIELDS ON DISCOUNT BASIS.

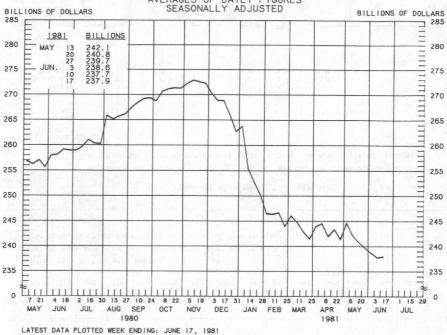
7

PREPARED BY FEDERAL RESERVE BANK OF ST. LOUIS



MULTIPLIERS V

PREPARED BY FEDERAL RESERVE BANK OF ST. LOUIS



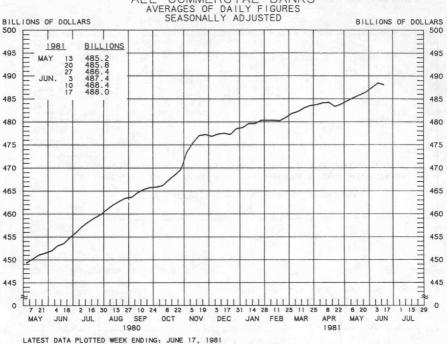
## DEMAND DEPOSIT COMPONENT OF MONEY STOCK (M1A) AVERAGES OF DAILY FIGURES SEASONALLY ADJUSTED BILLIONS OF DOLLA

LATEST DATA PLOTTED WEEK ENDING: JUNE 17, 1981 CURRENT DATA APPEAR IN THE BOARD OF GOVERNORS' H.6 RELEASE.

		DEMAND	DEPOSIT	COMPONEN	IT OF MOI	NEY STOCK	(MIA)	
	COMPOUND	ED ANNUA	L RATES	OF CHANG	E, AVER	AGE OF FO	UR WEEKS	ENDING:
	6/18/80	9/17/80	11/19/80	12/17/80	1/14/81	2/18/81	3/18/81	4/15/81
TO THE AVERAGE OF FOUR WEEKS ENDING:								
11/19/80 12/17/80 1/14/81 2/18/81 3/18/81 4/15/81	13.8 9.8 2.8 -5.9 -6.8 -6.9	3.3 -6.6 -17.1 -16.7 -15.6	-22.2 -31.8 -28.1 -24.6	-39.7 -32.9 -27.6	-32.9	-11.2		
5/20/81	-6.5	-13.9	-20.8	-22.6	-20.2	-8.1	-5.1	-10.0

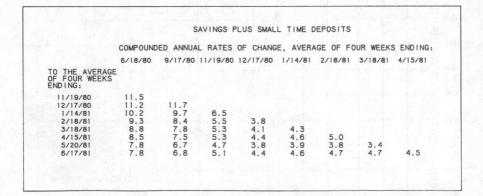
PREPARED BY FEDERAL RESERVE BANK OF ST. LOUIS

10

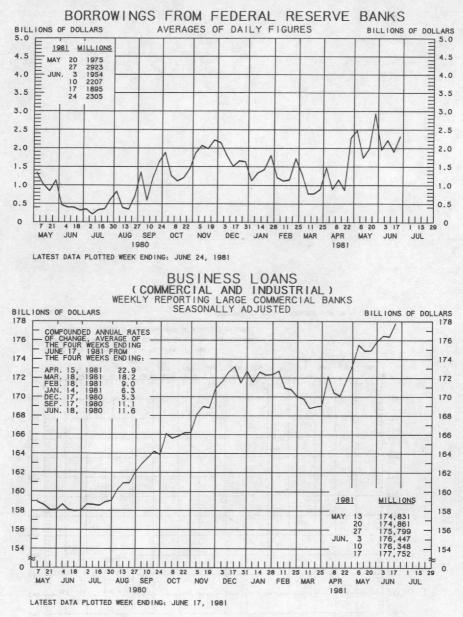


## SAVINGS PLUS SMALL TIME DEPOSITS ALL COMMERCIAL BANKS AVERAGES OF DALLY FIGURES

LATEST DATA PLOTTED WEEK ENDING: JUNE 17, 1981 CURRENT DATA APPEAR IN THE BOARD OF GOVERNORS' H.6 RELEASE. TIME DEPOSITS ISSUED IN DENOMINATIONS OF LESS THAN \$100,000.



PREPARED BY FEDERAL RESERVE BANK OF ST. LOUIS



PREPARED BY FEDERAL RESERVE BANK OF ST. LOUIS

Digitized for FRASER http://fraser.stlouisfed.org Federal Reserve Bank of St. Louis 11



CURRENT DATA APPEAR IN THE BOARD OF GOVERNORS' H.6 RELEASE.

TIME DEPOSITS ISSUED IN DENOMINATIONS OF \$100,000 OR MORE.

PREPARED BY FEDERAL RESERVE BANK OF ST. LOUIS