FINANCIAL DATA.



Week ending: February 4, 1981

Financial data are revised regularly at the beginning of each calendar year to incorporate new seasonal adjustment factors. Seasonally adjusted data reported in 1980 were based on seasonal patterns in 1979 and before. These seasonal adjustment factors have been revised to incorporate data for 1980.

Data on the adjusted monetary base, adjusted bank reserves and business loans have been revised by this Bank to incorporate new seasonal adjustment factors. In addition, the business loan series has been amended to include an adjustment factor to offset the cumulative effects of mergers and other changes involving the large weekly-reporting banks. The adjustment factor released by the Board of Governors for 1980 is an upward adjustment of \$354 thousand. Data for the adjusted monetary base, adjusted bank reserves and business loans published in this release are on the revised basis. As indicated in the table below, the revisions have a minimal effect on the growth rates of these series.

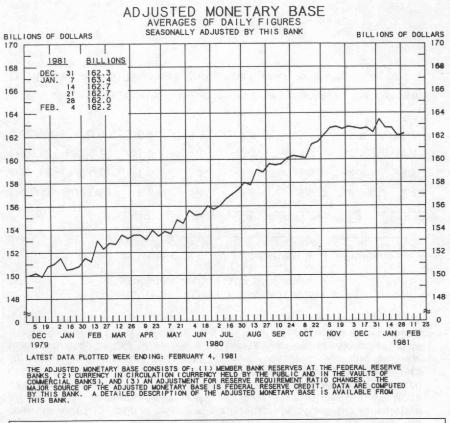
> Growth Rates of Old and Revised Series (Compounded annual rates of change)

	•	usted ary base	Adju bank re	sted '	Busin loans	
Period*	<u>Old</u>	Revised	Old	Revised	<u>Old</u>	Revised
1/23/80 - 4/23/80	6.8%	7.1%	8.5%	9.5 %	8.9%	8.4%
4/23/80 - 7/23/80	7.5	7.5	-1.8	-1.8	-4.8	-4.7
7/23/80 - 10/22/80	11.8	11.2	12.2	10.3	19.8	19.5
10/22/80 - 1/21/81	6.4	5.9	7.2	5.4	17.0	16.3

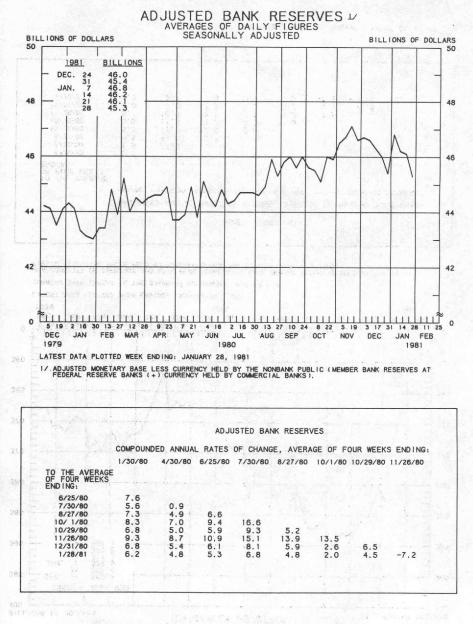
* Growth rates calculated using four-week averages ending dates shown.

** Business loans at large weekly-reporting banks, excluding domestic interbank loans.

Prepared by Federal Reserve Bank of St. Louis Released: February 6, 1981



	COMPOUNDED	OMPOUNDED ANNUAL RATES OF CHANGE, AVERAGE OF FOUR WEEKS ENDI								
	2/6/80	5/7/80	7/2/80	8/6/80			11/5/80			
TO THE AVERAGE OF FOUR WEEKS ENDING:										
7/ 2/80 8/ 6/80 9/ 3/80 10/ 1/80 11/ 5/80 12/ 3/80 1/ 7/81	7.9 8.7 9.4 9.3 9.3 9.5 8.6	10.0 10.9 10.5 10.3 10.5 9.0	12.9 11.5 11.0 11.1 9.1	11.2 10.6 10.9 8.5	9.0 9.9 7.3	10.6	5.5			
2/ 4/81	7.6	7.7	7.4	6.6	5.3	4.6	2.8	-1.1		



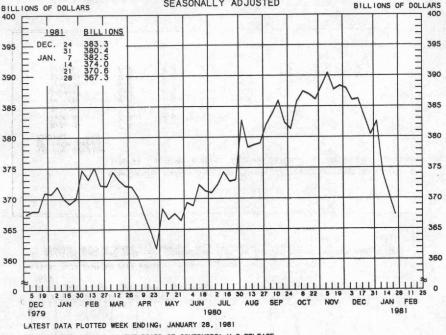
3

PREPARED BY FEDERAL RESERVE BANK OF ST. LOUIS

Chamber and States and the



4



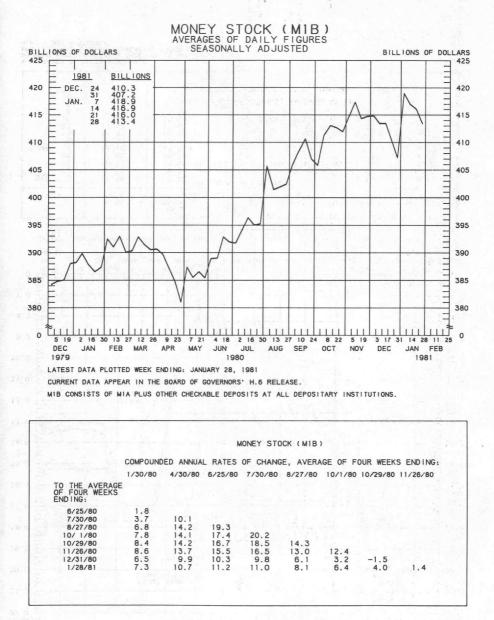
CURRENT DATA APPEAR IN THE BOARD OF GOVERNORS' H.6 RELEASE.

MIA CONSISTS OF CURRENCY AND COIN PLUS COMMERCIAL BANK DEMAND DEPOSITS HELD BY THE NONBANK

			N	IONEY STO	CK (MIA)			
	COMPOUND	ED ANNUAL	RATES	OF CHANG	E, AVERA	GE OF F	OUR WEEK	S ENDING:
	1/30/80	4/30/80	6/25/80	7/30/80	8/27/80	10/1/80	10/29/80	11/26/80
TO THE AVERAGE OF FOUR WEEKS ENDING:								
6/25/80 7/30/80 8/27/80 10/1/80 10/29/80 11/26/80 12/31/80 1/28/81	0.1 1.6 4.5 5.3 5.9 6.1 4.0 0.9	7.9 11.8 11.5 11.5 10.9 7.3 2.7	15.4 13.6 13.2 12.1 7.2 1.5	16.9 15.3 13.3 7.0 0.3	11.0 9.8 3.3 -3.8	9.5 0.7 -7.5	-3.8 -12.8	-20.5

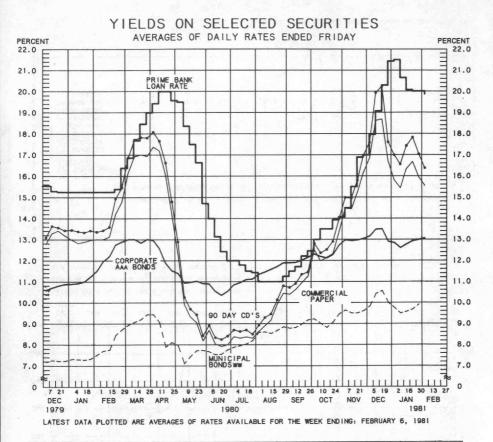
A Louis and Add

PREPARED BY FEDERAL RESERVE BANK OF ST. LOUIS



·特诺·阿蒙瓦。有外国地址中国

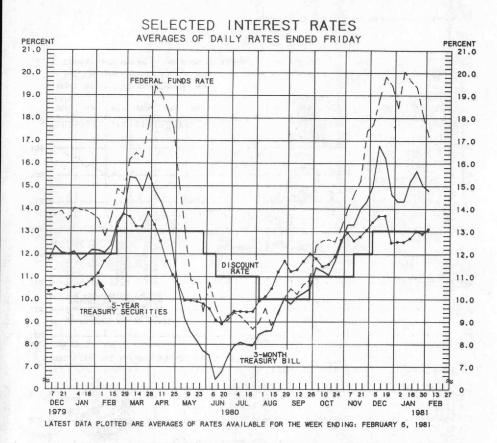
Digitized for FRASER http://fraser.stlouisfed.org Federal Reserve Bank of St. Louis



1981	90 DAY CD'S	PRIME COMMERCIAL PAPER WWW	PRIME BANKERS' ACCEPTANCES	CORPORATE AAA BONDS	CORPORATE BAA BONDS	MUNICIPAL BONDS ***
DEC. 5 12 19 26 JAN. 2 9 16 23 30 FEB. 6 * 13 20 27	17.58 19.93 20.23 17.60 16.59 16.55 17.42 17.82 17.03 16.37	16.84 18.62 18.68 16.72 15.80 15.43 16.33 16.67 15.94 15.54	17.28 19.23 19.24 16.84 16.03 17.08 17.38 16.38 15.89	13.15 13.47 13.49 12.89 12.89 12.59 12.76 12.92 12.92 12.98 13.05	14.84 15.21 15.36 15.19 15.09 14.93 14.93 15.08 15.15 15.29	9.84 10.42 10.56 9.99 9.76 9.49 9.57 9.68 9.91 N.A.

¥ AVERAGES OF RATES AVAILABLE. ¥₩ BOND BUYER'S AVERAGE INDEX OF 20 MUNICIPAL BONDS, THURSDAY DATA. ₩₩₩ DATA ARE 4-MONTH COMMERCIAL PAPER RATES. N.A. - NOT AVAILABLE

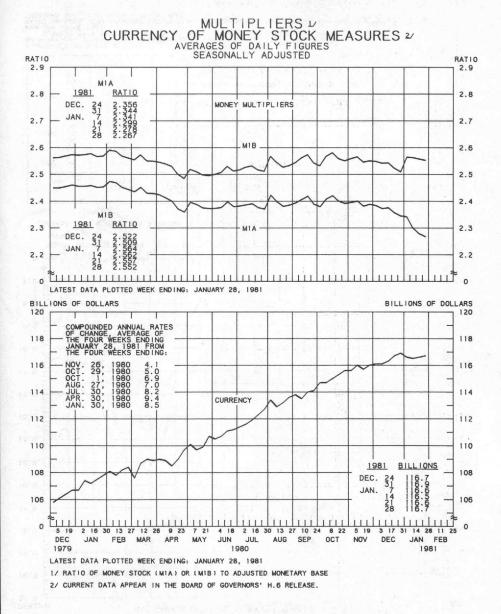
PREPARED BY FEDERAL RESERVE BANK OF ST. LOUIS



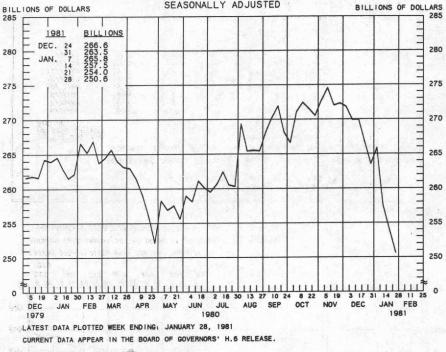
1981	FEDERAL FUNDS **	3-MONTH TREASURY BILL	6-MONTH TREASURY BILL ****	1-YEAR TREASURY BILL	5-YEAR TREASURY SECURITIES	LONG-TERM TREASURY SECURITIES
DEC. 5 12 19 26 JAN. 2 9 16 23 30 FEB. 6 * 13 20 27	17.72 18.82 19.83 19.44 18.45 20.06 19.64 19.35 18.12 17.19	14.98 16.76 16.21 14.62 14.31 15.19 15.65 15.01 14.79	14.55 15.07 15.42 14.03 13.41 13.18 14.23 14.47 14.12 13.74	13.43 13.75 13.71 12.40 12.38 12.26 12.50 13.03 12.68 12.80	13.40 13.68 13.69 12.50 12.53 12.69 13.01 12.89 13.10	12.39 12.74 12.63 11.79 11.92 11.81 12.02 12.21 12.22 12.40

* AVERAGES OF RATES AVAILABLE. ** SEVEN-DAY AVERAGES FOR WEEK ENDING WEDNESDAY TWO DAYS EARLIER THAN DATE SHOWN. CURRENT DATA APPEAR IN THE BOARD OF GOVERNORS' H.9 RELEASE. **** NEW ISSUE RATE RATES ON LONG-TERM TREASURY SECURITIES ARE COMPUTED BY THE FEDERAL RESERVE BANK OF ST. LOUIS. TREASURY BILL YIELDS ON DISCOUNT BASIS.

PREPARED BY FEDERAL RESERVE BANK OF ST. LOUIS



Digitized for FRASER http://fraser.stlouisfed.org Federal Reserve Bank of St. Louis

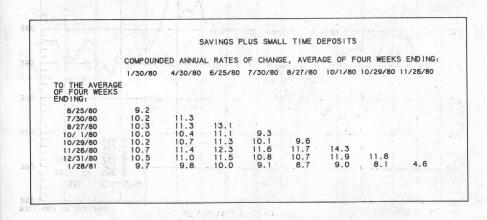


DEMAND DE	COMPO			OCK	(M1A)	
BILLIONS OF DOLLARS	SEASON	ALLY AD.	JUSTED		ONS OF DOLLAR	

			DEMAND	DEPOSIT	COMPONEN	T OF MON	EY STOC	K (MIA)	
94.		COMPOUND		L RATES	OF CHANG	E, AVERA	GE OF F	OUR WEEK	S ENDING:
00		1/30/80	4/30/80	6/25/80	7/30/80	8/27/80	10/1/80	10/29/80	11/26/80
68	TO THE AVERAGE OF FOUR WEEKS ENDING:								
	6/25/80 7/30/80 8/27/80	-2.9 -1.3 2.5	6.2 11.5	16.1					
	10/ 1/80 10/29/80 11/26/80	3.7 4.4 4.7	11.5 11.4 10.9	14.4 13.7 12.5	19.6 16.9 14.6	11.3	9.3 -2.5	-8.0	
9,0	12/31/80 1/28/81	2.0	6.1 -0.1	5.9 -1.7	6.0 -3.0	1.2	-13.2	-19.6	-29.3

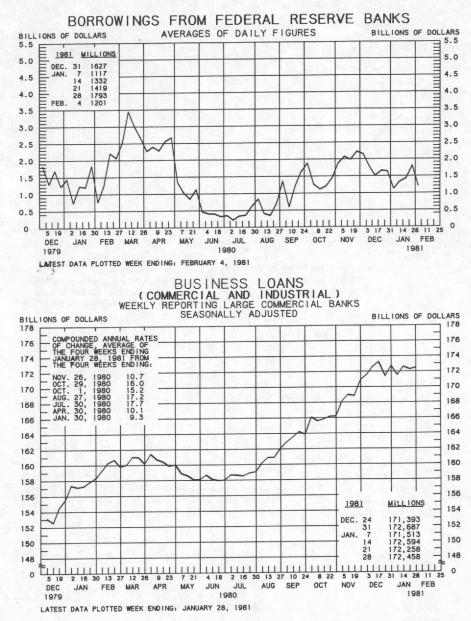
Digitized for FRASER http://fraser.stlouisfed.org Federal Reserve Bank of St. Louis

SAVINGS PLUS SMALL TIME DEPOSITS L COMMERCIAL BANKS ALL SEASONALLY ADJUSTED BILLIONS OF DOLLARS BILLIONS OF DOLLARS 490 490 1 BILLIONS 1981 485 485 480.1 481.5 480.1 481.3 480.8 479.8 DEC. 24 31 7 14 480 JAN. 480 21 28 475 475 470 470 465 465 460 460 455 455 450 450 445 445 440 440 435 435 430 430 12 26 2 16 30 13 27 10 24 8 22 5 19 1.1 ĽIJ 111 IIII III III 11 111 0 0 14 28 11 25 2 16 30 13 27 9 23 7 21 4 18 3 17 31 5 19 DEC JAN FEB JUL AUG SEP OCT NOV DEC FEB MAR APR MAY JUN JAN 1980 1981 1979 LATEST DATA PLOTTED WEEK ENDING: JANUARY 28, 1981 CURRENT DATA APPEAR IN THE BOARD OF GOVERNORS' H.6 RELEASE. TIME DEPOSITS ISSUED IN DENOMINATIONS OF LESS THAN \$100,000.



PREPARED BY FEDERAL RESERVE BANK OF ST. LOUIS

Digitized for FRASER http://fraser.stlouisfed.org Federal Reserve Bank of St. Louis



Digitized for FRASER http://fraser.stlouisfed.org Federal Reserve Bank of St. Louis



TIME DEPOSITS ISSUED IN DENOMINATIONS OF \$100,000 OR MORE.

PREPARED BY FEDERAL RESERVE BANK OF ST. LOUIS