S FINANCIAL DATA



Week ending: January 7, 1981

The differential between the federal funds rate and the discount rate is a primary determinant of the level of discount window borrowings. When the federal funds rate is above the discount rate, eligible depository institutions are more inclined to meet their short-term requirements for liquid balances by borrowing from the discount window than when the discount rate is above market rates. As a general rule, the greater this interest differential, the greater the dollar amounts these institutions borrow at the discount window.

Spreads between the federal funds rate and the discount rate have been relatively large since October 1979. In the year prior to October 1979, the Federal Reserve usually changed the discount rate before the federal funds rate deviated more than 100 basis points from the discount rate. The weekly average federal funds rate was within 100 basis points of the discount rate in all but one of the 52 weeks prior to October 6, 1979. The spreads between the federal funds rate and the discount rate have been larger since October 6, 1979. Even after adjusting the discount rate for any applicable surcharge, the weekly average federal funds rate has exceeded the discount rate by more than 100 basis points in 40 of the 65 settlement weeks since October 6, 1979. In a number of weeks since October 1979, the federal funds rate has also been substantially below the discount rate. The federal funds rate deviated from the discount rate (either above or below) by more than 100 basis points in 54 of the past 65 weeks.

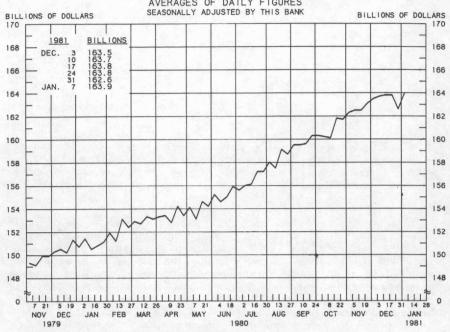
Spread between the Federal Funds Rate and the Discount Rate

Federal funds		
rate less the	Number	of weeks
discount rate *	52 weeks	65 weeks
(Differential in	prior to	after
basis points)	Oct. 6, 1979	Oct. 6, 1979
300 or more		14
200 to 299		4
100 to 199	1	22
50 to 99	37	3
0 to 49	14	5
-50 to -1		1
-100 to -49		2
-200 to -99		6
-299 to -199		6
-300 or less		2

* The discount rate adjusted upward for any applicable surcharge.

Prepared by Federal Reserve Bank of St. Louis Released: January 9, 1980

ADJUSTED MONETARY BASE AVERAGES OF DAILY FIGURES

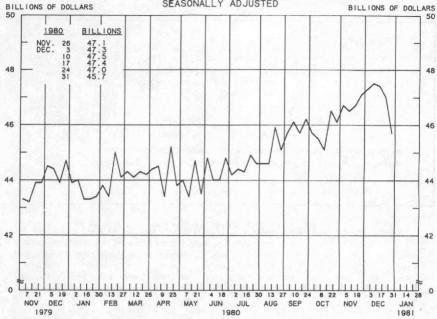


LATEST DATA PLOTTED WEEK ENDING: JANUARY 7, 1981

THE ADJUSTED MONETARY BASE CONSISTS OF: (1) MEMBER BANK RESERVES AT THE FEDERAL RESERVE BANKS, (2) CURRENCY IN CIRCULATION (CURRENCY HELD BY THE PUBLIC AND IN THE VAULTS OF COMMERCIAL BANKS), AND (3) AN ADJUSTMENT FOR RESERVE REQUIREMENT RATIO CHANGES. THE MAJOR SOURCE OF THE ADJUSTED MONETARY BASE IS FEDERAL RESERVE CREDIT. DATA ARE COMPUTED BY THIS BANK. A DETAILED DESCRIPTION OF THE ADJUSTED MONETARY BASE IS AVAILABLE FROM

	COMPOUNDED	ANNUAL	RATES	RATES OF CHANGE, AVERAGE OF FOUR WEEKS ENDING					
	1/9/80	4/9/80	6/4/80	7/9/80	8/6/80	9/10/80	10/8/80	11/5/80	
TO THE AVERAGE OF FOUR WEEKS ENDING:									
6/ 4/80 7/ 9/80 8/ 6/80 9/10/80	5.7 6.3 7.2 8.3	6.1 7.8 9.3	10.9	14.1					
10/ 8/80 11/ 5/80 12/10/80	8.2 8.6 8.9	9.1 9.5 9.7	11.2 11.4 11.4	12.1 12.1 11.9	11.5 11.7 11.6	9.8 10.4	11.7		
1/ 7/81	8.3	9.0	10.2	10.4	9.9	8.5	8.8	7.4	

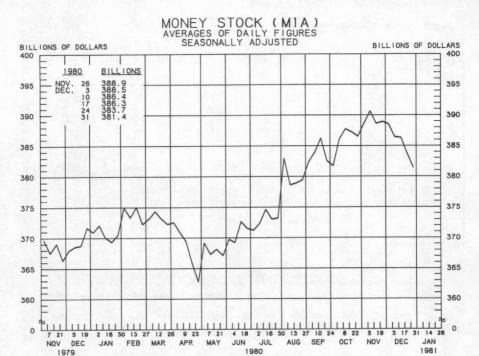
ADJUSTED BANK RESERVES LA AVERAGES OF DAILY FIGURES SEASONALLY ADJUSTED



LATEST DATA PLOTTED WEEK ENDING: DECEMBER 31, 1980

^{1/} ADJUSTED MONETARY BASE LESS CURRENCY HELD BY THE NONBANK PUBLIC (MEMBER BANK RESERVES AT FEDERAL RESERVE BANKS (+) CURRENCY HELD BY COMMERCIAL BANKS).

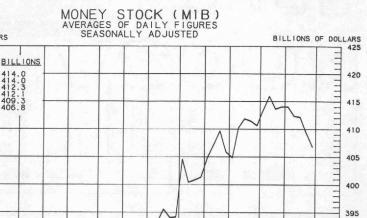
			ADJU	ISTED BAN	K RESER	/ES		
	COMPOUND	ED ANNUAL	RATES	OF CHANG	E, AVERA	GE OF F	OUR WEEK	S ENDING:
	1/2/80	4/2/80	5/28/80	7/2/80	7/30/80	9/3/80	10/1/80	10/29/80
TO THE AVERAGE OF FOUR WEEKS ENDING:								
5/28/80 7/ 2/80 7/30/80	-1.7 0.5 1.6	0.0	9.6					
9/ 3/80 10/ 1/80	3.7 5.2	5.4 7.4	12.4	13.8 15.2	18.1			
10/29/80 12/ 3/80 12/31/80	4.4 6.6 6.1	5.9 8.8 7.9	10.5 13.6 11.7	10.7 14.4 12.1	11.2 15.6 12.6	7.4 14.9 11.2	13.3	14.7



LATEST DATA PLOTTED WEEK ENDING: DECEMBER 31, 1980
CURRENT DATA APPEAR IN THE BOARD OF GOVERNORS' H.6 RELEASE.

MIA CONSISTS OF CURRENCY AND COIN PLUS COMMERCIAL BANK DEMAND DEPOSITS HELD BY THE NONBANK PUBLIC EXCLUDING THOSE HELD BY FOREIGN BANKS AND OFFICIAL INSTITUTIONS.

			M	ONEY STO	CK (MIA)					
	COMPOUNDED ANNUAL RATES OF CHANGE, AVERAGE OF FOUR WEEKS ENDING									
	1/2/80	4/2/80	5/28/80	7/2/80	7/30/80	9/3/80	10/1/80	10/29/80		
TO THE AVERAGE OF FOUR WEEKS ENDING:										
5/28/80 7/ 2/80 7/30/80 9/ 3/80 10/ 1/80 10/29/80 12/ 3/80 12/31/80	-1.3 0.6 1.6 4.0 5.6 5.7 3.9	-2.0 0.2 4.4 5.8 6.5 6.5	8.8 12.6 12.8 12.6 11.4 7.7	14.3 14.2 13.6 11.9 7.4	17.0 15.4 12.8 7.2	12.8 10.3 3.8	8.7 0.9	-3.5		



LATEST DATA PLOTTED WEEK ENDING: DECEMBER 31, 1980 CURRENT DATA APPEAR IN THE BOARD OF GOVERNORS' H.6 RELEASE. MIB CONSISTS OF MIA PLUS OTHER CHECKABLE DEPOSITS AT ALL DEPOSITARY INSTITUTIONS.

	MONEY STOCK (MIB)										
	COMPOUNDED ANNUAL RATES OF CHANGE, AVERAGE OF FOUR WEEKS ENDING:										
	1/2/80	4/2/80	5/28/80	7/2/80	7/30/80	9/3/80	10/1/80	10/29/80			
TO THE AVERAGE OF FOUR WEEKS ENDING:											
5/28/80 7/ 2/80 7/30/80 9/ 3/80 10/ 1/80	-0.3 2.1 3.3 5.9 7.0	-0.2 2.4 6.7 8.2	12.4 15.8 16.2	17.4 17.4	20.1						
10/29/80 12/ 3/80 12/31/80	7.6 7.8 6.0	9.0 9.0 6.5	15.8 14.5 10.5	16.6 14.8 10.1	18.2 15.5 9.8	15.7 13.0 6.4	11.1	-1.3			

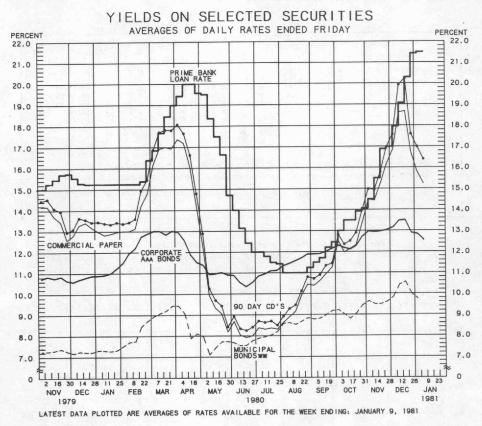
7 21 5 19 2 16 30 13 27 12 26 9 23 7 21 4 18 2 16 30 13 27 10 24 8 22 5 19 3 17 31 14 28

NOV DEC JAN FEB MAR APR MAY JUN JUL AUG SEP OCT NOV DEC JAN

PREPARED BY FEDERAL RESERVE BANK OF ST. LOUIS

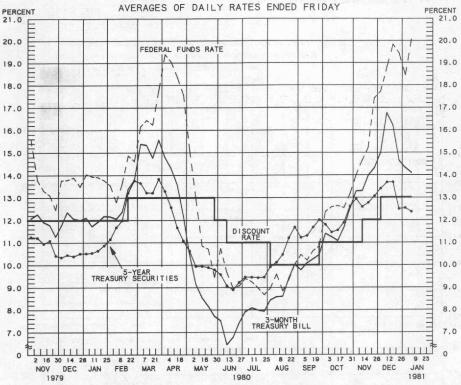
BILLIONS OF DOLLARS

NOV. 26 DEC. 3 10 17



1981	90 DAY CD'S	PRIME COMMERCIAL PAPER WHEN	PRIME BANKERS' ACCEPTANCES	CORPORATE AAA BONDS	CORPORATE BAA BONDS	MUNICIPAL BONDS ***
NOV. 7 14 21 28 DEC. 5 12 19 26 JAN. 2 9 * 16 23 30	14.98 14.95 15.79 16.97 17.58 19.93 20.23 17.60 16.99 16.40	14.48 14.44 15.25 16.17 16.84 18.62 18.68 16.72 15.80 15.24	14.68 14.64 15.46 16.58 17.28 19.23 19.24 16.28 15.50	12.96 12.93 12.96 13.03 13.15 13.47 13.49 12.89 12.83 12.56	14.56 14.61 14.61 14.79 14.84 15.21 15.36 15.19 15.09 14.93	9.64 9.50 9.50 9.61 9.84 10.42 10.56 9.99 9.76 N.A.

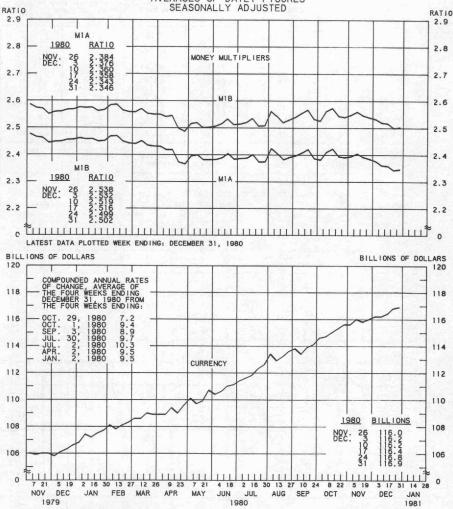




LATEST DATA PLOTTED	ARE	AVERAGES	OF	RATES	AVAILABLE	FOR	THE	WEEK	ENDING:	JANUARY	9,	1981	
---------------------	-----	----------	----	-------	-----------	-----	-----	------	---------	---------	----	------	--

1981	FEDERAL FUNDS ***	3-MONTH TREASURY BILL	6-MONTH TREASURY BILL ******	1-YEAR TREASURY BILL	5-YEAR TREASURY SECURITIES	LONG-TERM TREASURY SECURITIES
NOV. 7 14 21 28 DEC. 5 12 19 26 JAN. 2 9 * 16 23 30	13.99 14.65 15.22 17.43 17.72 18.82 19.83 19.44 18.45 20.06	13.28 13.29 13.98 14.31 14.98 16.76 16.21 14.62 14.31 14.09	13.27 13.23 13.92 14.03 14.55 15.07 15.42 14.03 13.41 13.18	12. 47 12. 21 12. 74 13. 22 13. 43 13. 75 13. 71 12. 40 12. 38 12. 14	12.94 12.59 12.77 13.06 13.40 13.68 13.69 12.50 12.54	12.41 12.28 12.23 12.26 12.39 12.74 12.63 11.79 11.92 11.70

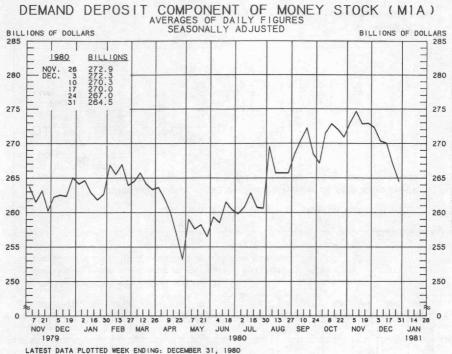




LATEST DATA PLOTTED WEEK ENDING: DECEMBER 31, 1980

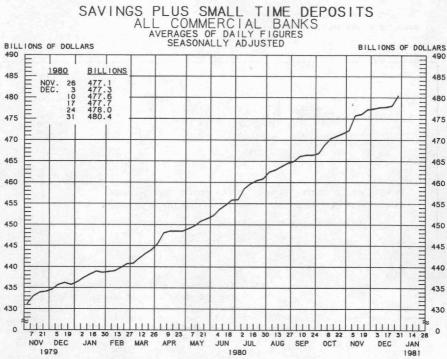
^{1/} RATIO OF MONEY STOCK (MIA) OR (MIB) TO ADJUSTED MONETARY BASE

^{2/} CURRENT DATA APPEAR IN THE BOARD OF GOVERNORS' H.6 RELEASE.



CURRENT DATA APPEAR IN THE BOARD OF GOVERNORS' H. 6 RELEASE.

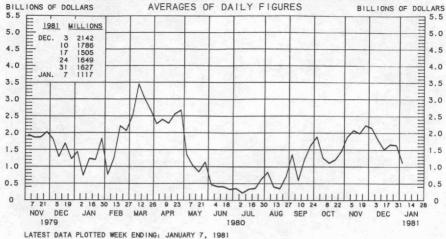
		DEMAND	DEI OSTT	COMI ONLIN	IT OF MON	L1 31001	· · · · · · · · · · · · · · · · · · ·	
	COMPOUND	ED ANNUA	L RATES	OF CHANG	E, AVERA	GE OF FO	OUR WEEK	S ENDING:
	1/2/80	4/2/80	5/28/80	7/2/80	7/30/80	9/3/80	10/1/80	10/29/80
TO THE AVERAGE OF FOUR WEEKS ENDING:								
5/28/80 7/ 2/80 7/30/80 9/ 3/80 10/ 1/80 10/29/80	-5.3 -2.6 -1.5 1.6 3.1 3.8	-6.1 -3.4 2.0 4.1 5.0	7.9 13.0 13.8 13.3	14.8 15.4 14.4	20.1	13.9		
12/ 3/80 12/31/80	4.0	5.1 1.9	6.7	12.3	13.9	10.6	8.0 -2.4	-7.8



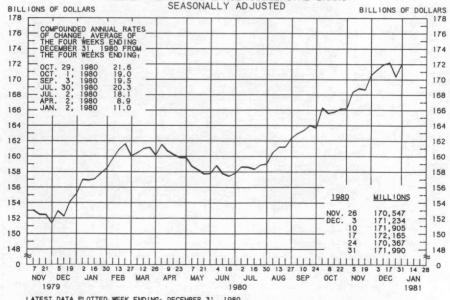
LATEST DATA PLOTTED WEEK ENDING: DECEMBER 31, 1980 CURRENT DATA APPEAR IN THE BOARD OF GOVERNORS' H.6 RELEASE. TIME DEPOSITS ISSUED IN DENOMINATIONS OF LESS THAN \$100,000.

	SAVINGS PLUS SMALL TIME DEPOSITS									
	COMPOUND	ED ANNUAL	RATES	OF CHANG	E, AVERA	GE OF FO	UR WEEK	S ENDING:		
	1/2/80	4/2/80	5/28/80	7/2/80	7/30/80	9/3/80	10/1/80	10/29/80		
TO THE AVERAGE OF FOUR WEEKS ENDING:										
5/28/80 7/ 2/80 7/30/80 9/ 3/80 10/ 1/80 10/29/80	8.3 8.9 9.7 9.7 9.4 9.6	10.7 11.6 11.2 10.5 10.7	13.0 11.9 10.8 10.9	12.0 10.4 10.7	8.6 9.5	9.3				
12/ 3/80 12/31/80	9.7	11.2	11.6	11.5	10.9	9.8	13.2	10.2		

BORROWINGS FROM FEDERAL RESERVE BANKS

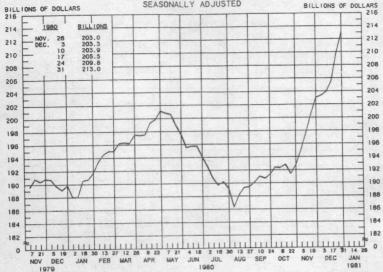






LATEST DATA PLOTTED WEEK ENDING: DECEMBER 31, 1980





LATEST DATA PLOTTED WEEK ENDING: DECEMBER 31, 1980
CURRENT DATA APPEAR IN THE BOARD OF GOVERNORS' H.6 RELEASE.
TIME DEPOSITS ISSUED IN DENOMINATIONS OF \$100,000 OR MORE.