

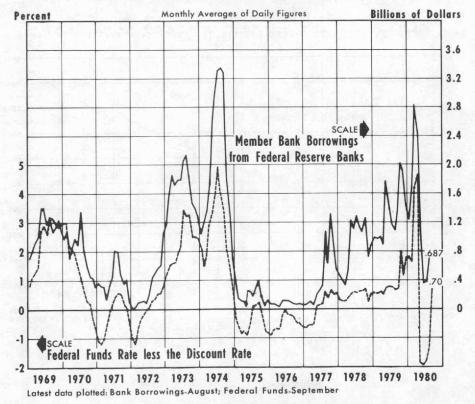
FINANCIAL DATA

Week ending: October 1, 1980

Recently, the spread between the federal funds rate and the discount rate has widered coefficient the increase in the discount rate from 10 percent to 11 percent last week. Because banks view borrowing in the federal funds market and at the discount window as substitutes, an increase in the federal funds rate, relative to the discount rate, induces greater borrowing from the discount window.

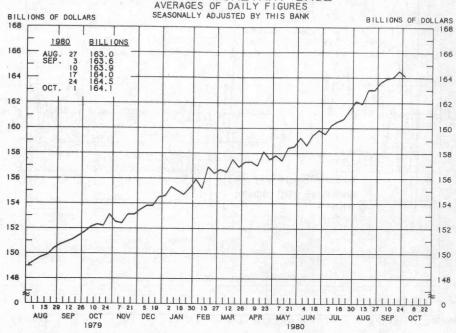
As shown in the chart below, substantial deviations in the federal funds rate and the discount rate historically have been associated with increased borrowing activity. For example, during periods of rising interest rates, the federal funds-discount rate spread widens appreciably. Consequently, borrowings from the discount window increase. During periods of falling interest rates, however, borrowing from the discount window is reduced in favor of other sources of funds (e.g., the federal funds market).

Member Bank Borrowings and Short-Term Interest Rate Differential



Prepared by Federal Reserve Bank of St. Louis Released: October 3, 1980



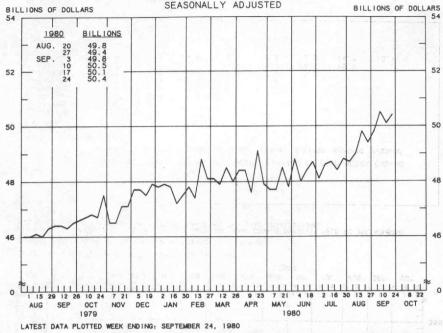


LATEST DATA PLOTTED WEEK ENDING: OCTOBER 1, 1980

THE ADJUSTED MONETARY BASE CONSISTS OF: (1) MEMBER BANK RESERVES AT THE FEDERAL RESERVE BANKS, (2) CURRENCY IN CIRCULATION (CURRENCY HELD BY THE PUBLIC AND IN THE VAULTS OF COMMERCIAL BANKS), AND (3) AN ADJUSTMENT FOR RESERVE REQUIREMENT RATIO CHANGES. THE MAJORS SOURCE OF THE ADJUSTED MONETARY BASE IS FEDERAL RESERVE CREDIT. DATA ARE COMPUTED BY THIS BANK. A DETAILED DESCRIPTION OF THE ADJUSTED MONETARY BASE IS AVAILABLE FROM

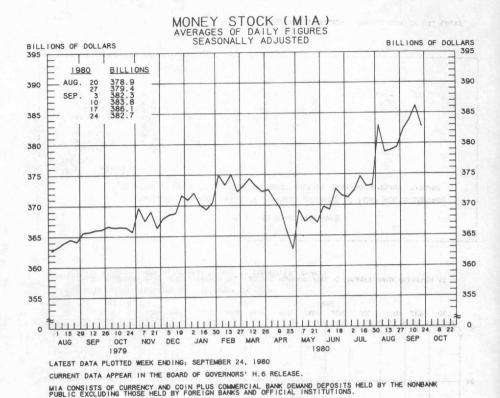
	ADJUSTED MONETARY BASE							
	COMPOUNDED ANNUAL RATES OF CHANGE, AVERAGE OF FOUR WEEKS ENDI							ENDING:
	10/3/79	1/2/80	2/27/80	4/2/80	4/30/80	6/4/80	7/2/80	7/30/80
TO THE AVERAGE OF FOUR WEEKS ENDING:								
2/27/80 4/ 2/80 4/30/80 6/ 4/80 7/ 2/80 7/30/80 9/ 3/80 10/ 1/80	8.0 7.8 7.2 7.1 7.1 7.6 8.3 8.5	7.7 6.7 6.6 6.7 7.4 8.5 8.7	5.3 5.6 6.0 7.1 8.6 8.7	4.9 5.7 7.2 8.9 9.1	6.8 8.4 10.2 10.2	9.8 11.9 11.4	13.8	12.9

ADJUSTED BANK RESERVES AVERAGES OF DAILY FIGURES SEASONALLY ADJUSTED BILLIONS OF DOLL



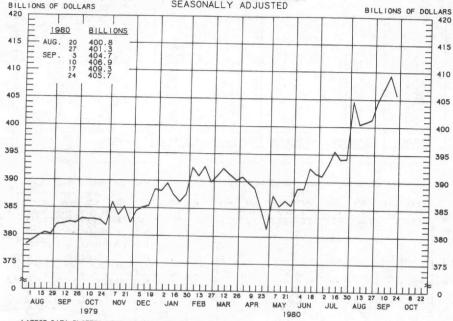
1/ ADJUSTED MONETARY BASE LESS CURRENCY HELD BY THE NONBANK PUBLIC (MEMBER BANK RESERVES AT FEDERAL RESERVE BANKS (+) CURRENCY HELD BY COMMERCIAL BANKS).

		4							
	COMPOUN	DED ANNUAL	RATES	OF CHANG	E, AVERA	GE OF FO	OUR WEEKS	ENDING:	
	9/26/79	12/26/79	2/27/80	3/26/80	4/23/80	5/21/80	6/25/80	7/23/80	-
TO THE AVERAGE OF FOUR WEEKS ENDING:									
2/27/80 3/26/80 4/23/80 5/21/80	8.3 7.5 7.6 5.3	3.4 4.6 1.6	5.5	-1.3					
6/25/80 7/23/80 8/27/80 9/24/80	6.1 5.5 6.6 8.2	3.4 2.9 4.7 7.0	3.2 2.6 5.1 8.1	3.4 2.6 5.5 8.9	1.2 0.8 4.8 9.0	6.2 9.6 13.8	8.6 14.8	22.0	



			N	MONEY STO	CK (MIA)			
	COMPOUND	DED ANNUAL	RATES	OF CHANG	E, AVERA	GE OF F	OUR WEEKS	ENDING:
	9/26/79	12/26/79	2/27/80	3/26/80	4/23/80	5/21/80	6/25/80	7/23/80
TO THE AVERAGE OF FOUR WEEKS ENDING:								
2/27/80 3/26/80 4/23/80 5/21/80 6/25/80 7/23/80	5.2 4.0 1.8 0.4 1.8 2.3	4.4 0.4 -1.6 0.9	-7.1 -8.0 -2.5 -0.7	-10.6 -2.5 -0.3	1.7	9.8		
8/27/80 9/24/80	4.2	4.4 5.3	3.3	4.4 5.7	8.3 9.2	14.0	15.2 14.7	18.1

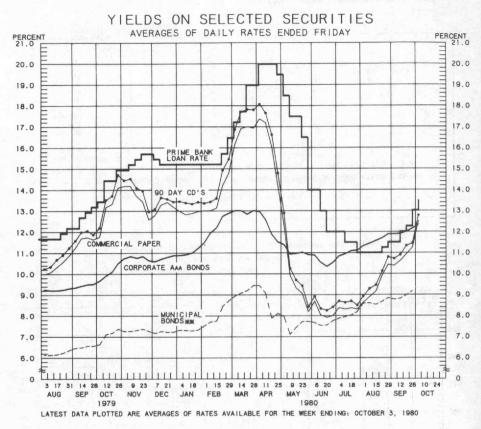




LATEST DATA PLOTTED WEEK ENDING: SEPTEMBER 24, 1980 CURRENT DATA APPEAR IN THE BOARD OF GOVERNORS' H.6 RELEASE.

MIB CONSISTS OF MIA PLUS OTHER CHECKABLE DEPOSITS AT ALL DEPOSITARY INSTITUTIONS.

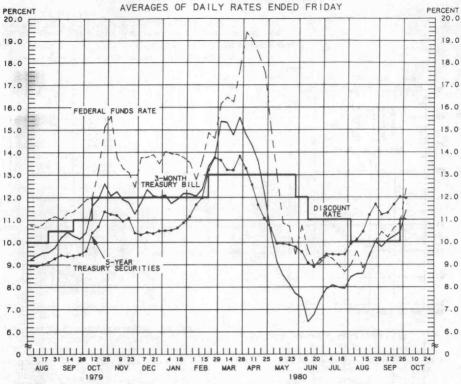
				MONEY STO	CK (MIB)		
	COMPOUND	DED ANNUAL	L RATES	OF CHANG	E, AVERA	GE OF FO	OUR WEEKS	ENDING:
TO THE AVERAGE OF FOUR WEEKS ENDING:		12/26/79	2/27/80	3/26/80	4/23/80	5/21/80	6/25/80	7/23/80
2/27/80 3/26/80 4/23/80 5/21/80 6/25/80 7/23/80 8/27/80 9/24/80	5.8 4.8 2.9 1.2 2.8 3.6 5.6 6.4	5.6 2.2 -0.4 2.3 3.4 6.2 7.3	-4.6 -6.7 -0.9 1.3 5.4 6.9	-9.6 -0.9 1.7 6.5 8.1	2.6 5.0 10.1 11.4	12.9 17.0 17.0	18.3 17.9	21.2



1980	90 DAY	PRIME COMMERCIAL PAPER MONEY	PRIME BANKERS' ACCEPTANCES	CORPORATE AAA BONDS	CORPORATE BAA BONDS	MUNICIPAL BONDS ***
AUG. 1 8 15 22 29 SEP. 5 12 19 26 OCT. 3 * 10 17 24 31	8.93 9.29 9.46 10.13 10.80 10.72 10.90 11.34 11.45 12.78	8.64 8.90 9.16 9.93 10.44 10.39 10.62 10.94 11.25 12.51	8.97 9.14 9.39 10.14 10.63 10.80 11.07 11.37 12.51	11.33 11.44 11.57 11.70 11.88 11.89 11.90 12.00 12.15 12.34	12.70 12.97 13.07 13.28 13.37 13.55 13.57 13.69 13.82 14.11	8.59 8.61 8.53 8.68 8.85 8.78 8.98 9.18 N. A.

₩ AVERAGES OF RATES AVAILABLE. WENN BOND BUYER'S AVERAGE INDEX OF 20 MUNICIPAL BONDS, THURSDAY DATA. NOINE DATA ARE 4-MONTH COMMERCIAL PAPER RATES. N. A. - NOT AVAILABLE

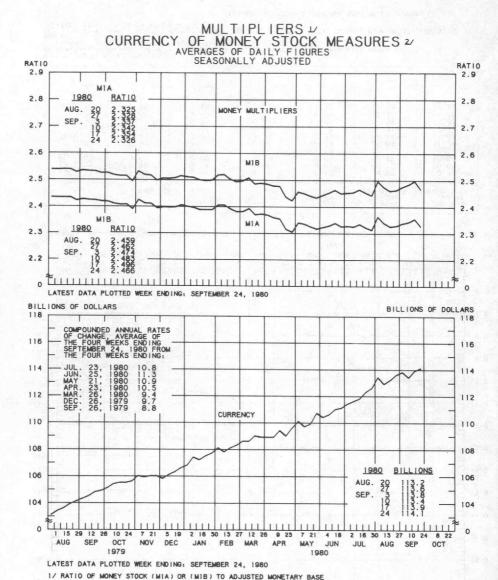
SELECTED INTEREST RATES



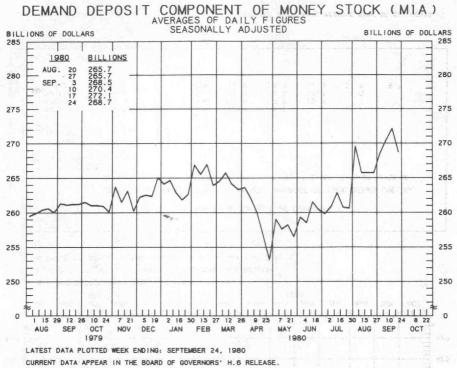
LATEST DATA PLOTTED						

1980	FEDERAL FUNDS NOW	3-MONTH TREASURY BILL	6-MONTH TREASURY BILL MINOR	1-YEAR TREASURY BILL	5-YEAR TREASURY SECURITIES	LONG-TERM TREASURY SECURITIES
AUG. 1 8 15 22 29 SEP. 12 19 26 OCT. 3 * 17 24 31	8.98 9.60 8.85 9.35 10.03 10.47 10.22 10.64 10.86 12.38	8. 44 8. 58 8. 60 9. 41 10. 01 9. 78 10. 09 10. 26 10. 45 11. 40	8. 28 8. 87 8. 89 9. 77 10. 25 10. 25 10. 23 10. 88 10. 82 11. 72	8. 43 8. 61 8. 94 9. 85 10. 28 9. 84 10. 15 10. 58 10. 94	9. 92 10. 12 10. 47 11. 21 11. 69 11. 23 11. 31 11. 68 12. 01 11. 95	10.51 10.65 10.86 11.02 11.26 11.03 11.14 11.37 11.66 11.85

MEAVERAGES OF RATES AVAILABLE.
MAN SEVEN-DAY AVERAGES FOR WEEK ENDING WEDNESDAY TWO DAYS EARLIER THAN DATE SHOWN.
CURRENT DATA APPEAR IN THE BOARD OF GOVERNORS' H.9 RELEASE.
MANN NEW ISSUE RATE
RATES ON LONG-TERM TREASURY SECURITIES ARE COMPUTED BY THE FEDERAL RESERVE BANK OF ST. LOUIS.
TREASURY BILL YIELDS ON DISCOUNT BASIS.

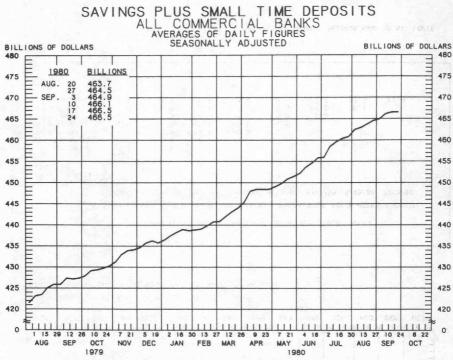


2/ CURRENT DATA APPEAR IN THE BOARD OF GOVERNORS' H.6 RELEASE.



						. 0100	(MIA)	
	COMPOUND	DED ANNUA	L RATES	OF CHANG	E, AVERA	GE OF FO	UR WEEK	S ENDING:
	9/26/79	12/26/79	2/27/80	3/26/80	4/23/80	5/21/80	6/25/80	7/23/80
O THE AVERAGE F FOUR WEEKS NDING:								
2/27/80 3/26/80 4/23/80	4.2 2.5 -0.4	2.1 -2.8	-12.1					
5/21/80 6/25/80	-2.4 -0.7	-5.6 -2.3	-13.6 -6.6	-16.8 -6.6	-1.5			
7/23/80 8/27/80	-0.1 2.3 3.3	-1.3 2.1 3.5	-4.4 0.7 2.7	-3.9 2.1 4.2	0.6 6.9 8.6	9.3 14.8 15.2	16.1	21.4

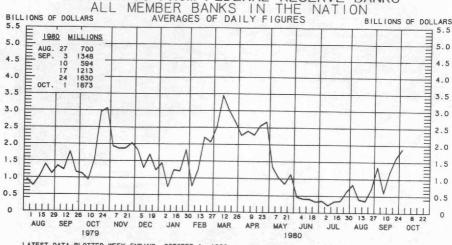
TIME DEPOSITS



LATEST DATA PLOTTED WEEK ENDING: SEPTEMBER 24, 1980 CURRENT DATA APPEAR IN THE BOARD OF GOVERNORS' H.6 RELEASE. TIME DEPOSITS ISSUED IN DENOMINATIONS OF LESS THAN \$100,000.

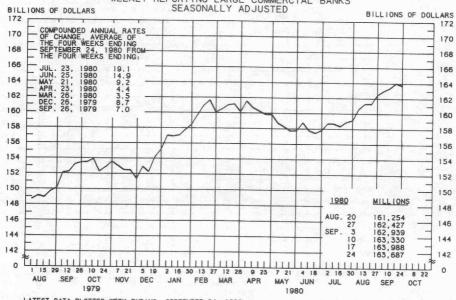
		S	AVINGS P	LUS SMAL	L TIME D	EPOSITS		
	COMPOUN	DED ANNUA	RATES	OF CHANG	E, AVERA	GE OF FO	OUR WEEKS	ENDING:
	9/26/79	12/26/79	2/27/80	3/26/80	4/23/80	5/21/80	6/25/80	7/23/80
TO THE AVERAGE OF FOUR WEEKS ENDING:								
2/27/80 3/26/80 4/23/80 5/21/80 6/25/80	7.2 7.4 8.6 8.2 8.6	6.5 8.7 8.1 8.6	12.4 10.1 10.4	10.7	8.5			V
7/23/80 8/27/80 9/24/80	9.0 9.3 9.2	9.3 9.6 9.4	11.0 11.1 10.6	11.6 11.5 10.9	10.2 10.5 10.0	12.3 12.0 11.0	12.6	9.7

BORROWINGS FROM FEDERAL RESERVE BANKS



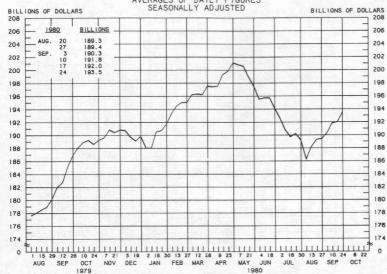
LATEST DATA PLOTTED WEEK ENDING: OCTOBER 1, 1980





LATEST DATA PLOTTED WEEK ENDING: SEPTEMBER 24, 1980





LATEST DATA PLOTTED WEEK ENDING: SEPTEMBER 24, 1980
CURRENT DATA APPEAR IN THE BOARD OF GOVERNORS' H.6 RELEASE.
TIME DEPOSITS ISSUED IN DENOMINATIONS OF \$100,000 OR MORE.