## S. FINANCIAL DATA.

Week ending: August 6, 1980

The growth of the adjusted monetary base since October of can be viewed in three stages. For example, from the four weeks ending October 31, 1979, to the four weeks ending February 27, 1980, the adjusted monetary base increased at a 7.6 percent rate. The second stage was characterized by a slowing in the growth of the adjusted base to a rate of 5.0 percent from the four weeks ending February 27 to the four weeks ending May 28. In the most recent period, from the four weeks ending May 28 to the four weeks ending July 30, the base growth accelerated to a rate of 10.3 percent. Concurrent with these periods of base growth were the movements of the M1A and M1B multipliers (see page 8). For instance, from late October 1979 to late February 1980, the multipliers were relatively stable. From February to late May, however, each multiplier declined sharply and then leveled off over the period since May.

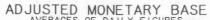
The fluctuations in the growth of the adjusted monetary base, combined with the sharp movements in the money multipliers are reflected in the growth rates of M1A and M1B. As indicated in the table below, the pattern of growth for both M1A and M1B is quite similar to the pattern of movements in the adjusted monetary base. The stop-go pattern of M1B growth is quite evident. For example, from the four weeks ending October 31, 1979, to the four weeks ending February 27, 1980 (designated above as stage one) M1B increased at a 7.2 percent rate. During the second stage, characterized above as a period of slowing base growth, M1B decreased at a 5.1 percent rate. More recently, M1B has grown at a rapid 12.4 percent rate since May, an increase that is associated with a similar movement in adjusted monetary base growth.

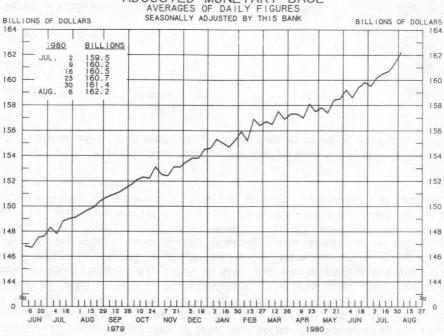
Growth Rates of the Adjusted Monetary Base, M1A, and M1B (seasonally adjusted, compounded annual rates of change)

Period*	Adjusted monetary base	M1A	<u>M1B</u>
10/31/79 - 2/27/80	7.6%	6.5%	7.2%
2/27/80 - 5/28/80	5.0	-6.3	-5.1
5/28/80 - 7/30/80	10.3	8.8	12.4

<sup>\*</sup>Four-week averages ending these dates.

Prepared by Federal Reserve Bank of St. Louis Released: August 8, 1980



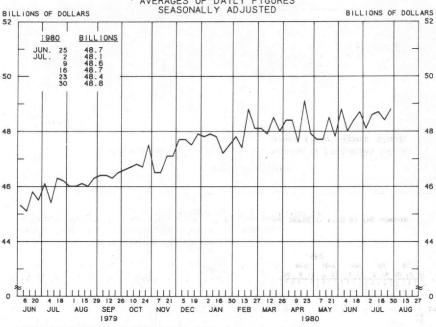


LATEST DATA PLOTTED WEEK ENDING: AUGUST 6, 1980

THE ADJUSTED MONETARY BASE CONSISTS OF: (1) MEMBER BANK RESERVES AT THE FEDERAL RESERVE BANKS, (2) CURRENCY IN CIRCULATION (CURRENCY HELD BY THE PUBLIC AND IN THE VAULTS OF COMMERCIAL BANKS), AND (3) AN ADJUSTMENT FOR RESERVE REQUIREMENT RATIO CHANGES. THE MAJORS SOURCE OF THE ADJUSTED MONETARY BASE IS FEDERAL RESERVE CREDIT DATA ARE COMPUTED BY THIS BANK. A DETAILED DESCRIPTION OF THE ADJUSTED MONETARY BASE IS AVAILABLE FROM

		COMPOUND	ED ANNUAL	RATES (	OF CHANG	E, AVERA	GE OF FO	UR WEEKS	ENDING:
		8/8/79	11/7/79	1/9/80	2/6/80	3/5/80	4/9/80	5/7/80	6/4/80
(	TO THE AVERAGE OF FOUR WEEKS ENDING:								
	1/ 9/80 2/ 6/80 3/ 5/80 4/ 9/80 5/ 7/80	8.9 8.3 8.5 8.3 7.7	7.3 7.8 7.6 6.8	7.4 7.2 6.1	8.1 6.3	4.9			
	6/ 4/80 7/ 9/80 8/ 6/80	7.6 7.7 8.1	6.8 7.1 7.7	6.2 6.7 7.5	6.4 7.0 7.9	5.5 6.4 7.6	4.6 6.2 7.8	7.9	10.7
3 4	380	0.1	7 124	1.3	7.5	1.0	7.0	3.3	10.7

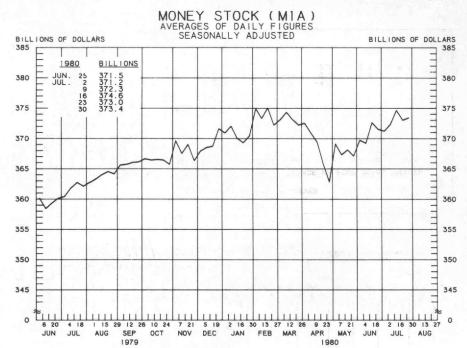
#### ADJUSTED BANK RESERVES V AVERAGES OF DAILY FIGURES SEASONALLY ADJUSTED



LATEST DATA PLOTTED WEEK ENDING: JULY 30, 1980

<sup>1/</sup> ADJUSTED MONETARY BASE LESS CURRENCY HELD BY THE NONBANK PUBLIC (MEMBER BANK RESERVES AT FEDERAL RESERVE BANKS (+) CURRENCY HELD BY COMMERCIAL BANKS).

			ADJU	STED BAN	K RESERV	ES		
Marie San	COMPOUND	ED ANNUAL	RATES	OF CHANG	E, AVERA	GE OF F	OUR WEEKS	ENDING:
	8/1/79	10/31/79	1/2/80	1/30/80	2/27/80	4/2/80	4/30/80	5/28/80
TO THE AVERAGE OF FOUR WEEKS ENDING:								
1/ 2/80 1/30/80 2/27/80 4/ 2/80 4/ 30/80 5/28/80 7/ 2/80 7/30/80	9.0 7.1 7.7 7.2 6.7 5.0 5.4 5.7	6.1 7.3 6.7 6.1 3.7 4.5 4.9	4.2 4.3 3.9 1.0 2.5 3.3	7.5 6.0 1.9 3.5 4.2	3.7 -0.8 1.8 3.0	-4.0 0.8 2.6	0.0	8.7



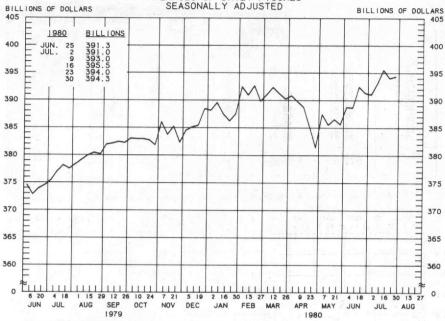
LATEST DATA PLOTTED WEEK ENDING: JULY 30, 1980

CURRENT DATA APPEAR IN THE BOARD OF GOVERNORS' H.6 RELEASE.

MIA CONSISTS OF CURRENCY AND COIN PLUS COMMERCIAL BANK DEMAND DEPOSITS HELD BY THE NONBANK PUBLIC EXCLUDING THOSE HELD BY FOREIGN BANKS AND OFFICIAL INSTITUTIONS.

		MONEY STOCK (MIA)						
	COMPOUND	DED ANNUAL	RATES	OF CHANG	E, AVER	AGE OF F	OUR WEEKS	ENDING
	8/1/79	10/31/79	1/2/80	1/30/80	2/27/80	4/2/80	4/30/80	5/28/80
TO THE AVERAGE OF FOUR WEEKS ENDING:								
1/2/80 1/30/80 2/27/80	5.0 4.5 5.6	4.6 6.5	7.2			1		
4/ 2/80 4/30/80 5/28/80	1.8	4.4 0.5 0.8	3.4 -2.2 -1.3	4.1 -3.4 -2.1	-9.9 -6.3	-8.6		
7/ 2/80 7/30/80	2.6	2.0	0.6	0.4	-2.1 -0.4	-2.0 0.2	6.3	8.8



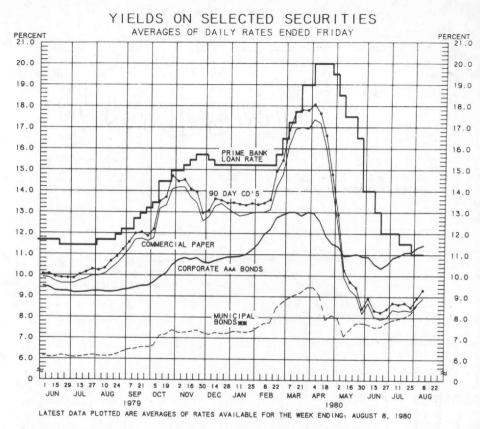


LATEST DATA PLOTTED WEEK ENDING: JULY 30, 1980

CURRENT DATA APPEAR IN THE BOARD OF GOVERNORS' H.6 RELEASE.

MIB CONSISTS OF MIA PLUS OTHER CHECKABLE DEPOSITS AT ALL DEPOSITARY INSTITUTIONS.

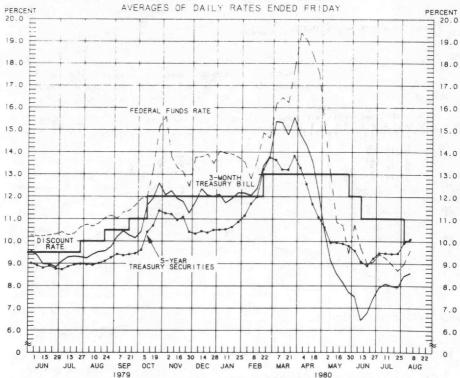
		MONEY STOCK (MIB)									
	COMPOUND	OMPOUNDED ANNUAL RATES OF CHANGE, AVERAGE OF FOUR WEEKS ENDING:									
	8/1/79	10/31/79	1/2/80	1/30/80	2/27/80	4/2/80	4/30/80	5/28/80			
TO THE AVERAGE OF FOUR WEEKS ENDING:						•					
1/ 2/80	5.8										
1/30/80	5.4	5.4									
2/27/80	6.4 5.3	7.2	8.0	5.2							
4/30/80	3.0	1.9	-0.4	-1.4	-7.3						
5/28/80	2.8	1.7	-0.3	-1.1	-5.1	-7.7					
7/ 2/80	3.8	3.2	2.1	1.9	-0.4	-0.3	6.9				
7/30/80	4.4	4.1	3.3	3.4	1.7	2.4	8.4	12.4			



1980	90 DAY CD'S	PRIME COMMERCIAL PAPER ************************************	PRIME BANKERS' ACCEPTANCES	CORPORATE AAA BONDS	CORPORATE BAA BONDS	MUNICIPAL BONDS ***
JUNE 6 13 20 27 JULY 4 11 18 25 AUG. 1 8 * 15 22 29	8.92 8.34 8.25 8.41 8.70 8.63 8.50 8.50 8.93	8.69 8.03 7.92 8.00 8.38 8.31 8.31 8.64 8.92	8.68 8.06 8.08 8.33 8.66 8.55 8.55 8.44 8.97 9.14	10.88 10.53 10.34 10.553 10.84 11.09 11.11 11.33	12.92 12.82 12.60 12.48 12.66 12.66 12.65 12.65 12.70 12.92	7.67 7.53 7.55 7.76 7.88 7.95 8.03 8.19 8.59 N.A.

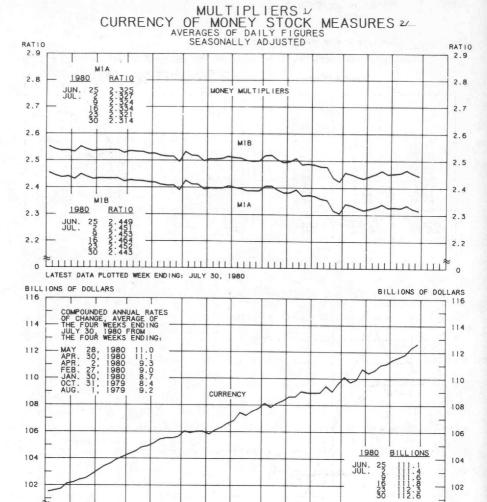
業 AVERAGES OF RATES AVAILABLE. 実施 BOND BUYER'S AVERAGE INDEX OF 20 MUNICIPAL BONDS, THURSDAY DATA. N.A. - NOT AVAILABLE

### SELECTED INTEREST RATES



LATEST DATA PLOTTED ARE AVERAGES OF RATES AVAILABLE FOR THE WEEK ENDING: AUGUST 8, 1980

1980	FEDERAL FUNDS ***	3-MONTH TREASURY BILL	6-MONTH TREASURY BILL *****	1-YEAR TREASURY BILL	5-YEAR TREASURY SECURITIES	LONG-TERM TREASURY SECURITIES
JUNE 6 13 20 27 JULY 4 11 18 25 AUG. 1 8 # 15 22 29	10.74 9.68 8.99 9.08 9.41 9.26 8.98 8.68 8.98 9.60	7.51 6.44 6.76 7.42 7.92 8.08 7.98 7.98 7.93 8.44 8.57	8.17 6.94 6.66 7.11 8.10 8.11 8.11 7.91 8.28 8.87	7.91 7.23 7.30 7.65 7.86 7.91 7.93 7.93 8.43 8.59	9.58 9.08 8.90 9.23 9.47 9.46 9.44 9.92	10.08 9.64 9.45 9.74 10.05 10.13 10.16 10.17 10.51



1979 LATEST DATA PLOTTED WEEK ENDING: JULY 30, 1980

1 15 29 12 26 10 24

SEP

AUG

1/ RATIO OF MONEY STOCK (MIA) OR (MIB) TO ADJUSTED MONETARY BASE

7 21

NOV DEC

5 19

2 16 30 13 27

FEB MAR

JAN

2/ CURRENT DATA APPEAR IN THE BOARD OF GOVERNORS' H.6 RELEASE.

OCT

PREPARED BY FEDERAL RESERVE BANK OF ST. LOUIS

12 26 9 23

APR

1980

102

7 21 4 18 2 16 30 13 27

JUL

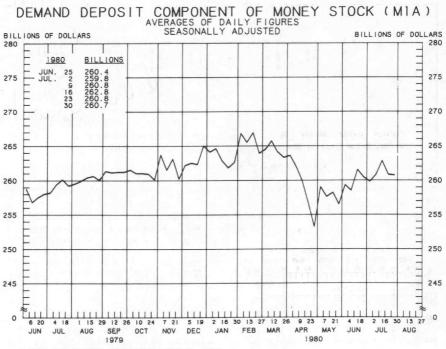
AUG

MAY JUN

102

6 20 4 18

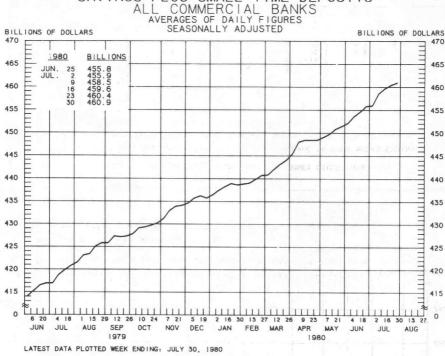
JUN JUL



LATEST DATA PLOTTED WEEK ENDING: JULY 30, 1980 CURRENT DATA APPEAR IN THE BOARD OF GOVERNORS' H.6 RELEASE.

		DEMAND D	EFUSIT	COMPONEN	T OF MON	WET STOCK	(MIM)	
	COMPOUN	DED ANNUAL	RATES	OF CHANG	E, AVERA	AGE OF FO	UR WEEKS	ENDING:
	8/1/79	10/31/79	1/2/80	1/30/80	2/27/80	4/2/80	4/30/80	5/28/80
TO THE AVERAGE OF FOUR WEEKS ENDING:								
1/ 2/80 1/30/80 2/27/80 4/ 2/80 4/30/80 5/28/80 7/ 2/80 7/30/80	3.6 2.6 4.2 2.6 -0.8 -0.8 0.2 0.7	3.4 6.0 3.1 -2.1 -2.0 -0.4 0.3	5.8 1.1 -6.2 -5.3 -2.6 -1.4	2.7 -7.4 -5.9 -2.6 -1.3	-15.8 -11.5 -6.1 -4.0	-14.7 -6.1 -3.3	4.8 5.2	8.1

# SAVINGS PLUS SMALL TIME DEPOSITS

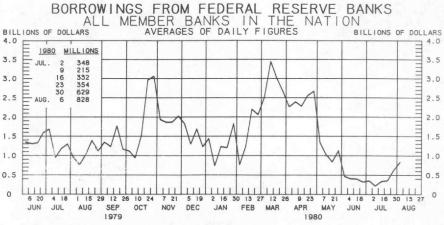


LATEST DATA PLOTTED WEEK ENDING: JULY 30, 1980

CURRENT DATA APPEAR IN THE BOARD OF GOVERNORS' H.6 RELEASE.

TIME DEPOSITS ISSUED IN DENOMINATIONS OF LESS THAN \$100,000.

		SA	VINGS F	PLUS SMAL	L TIME D	EPOSITS			
	COMPOUND	ED ANNUAL	RATES	OF CHANG	E, AVERA	GE OF F	OUR WEEKS	ENDING:	
	8/1/79	10/31/79	1/2/80	1/30/80	2/27/80	4/2/80	4/30/80	5/28/80	
TO THE AVERAGE OF FOUR WEEKS ENDING:									
1/ 2/80 1/30/80 2/27/80 4/ 2/80	9.1 8.7 8.1 8.3	8.3 7.3 7.9	5.5	7.0					
4/30/80 5/28/80	9.0	8.9 8.5	7.2 8.9 8.3	7.2 9.4 8.5	12.0	10.1			
7/ 2/80 7/30/80	9.0	8.9 9.5	8.9 9.7	9.2	10.5	10.7	8.9	13.1	

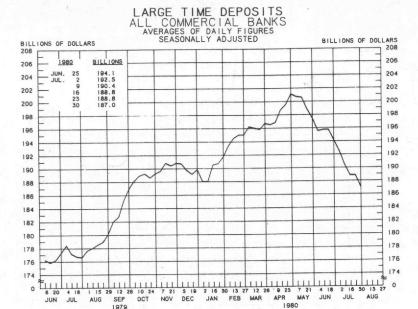


LATEST DATA PLOTTED WEEK ENDING: AUGUST 6, 1980

BUSINESS LOANS (COMMERCIAL AND INDUSTRIAL)
WEEKLY REPORTING LARGE COMMERCIAL BANKS



LATEST DATA PLOTTED WEEK ENDING: JULY 30, 1980



LATEST DATA PLOTTED WEEK ENDING: JULY 30, 1980

CURRENT DATA APPEAR IN THE BOARD OF GOVERNORS' M.6 RELEASE.

TIME DEPOSITS ISSUED IN DENOMINATIONS OF \$100,000 OR MORE.