FINANCIAL DATA



Week ending: June 11, 1980

**BRARY** The growth rates of the monetary aggregates have shown marked changes over the past six months. The fluctuations in the growth rates of M1A and M1B are associated with similar movements in the adjusted monetary base and adjusted bank reserves. From the four weeks ending December 5, 1979 to the four weeks ending March 4, 1980, the adjusted monetary base increased at about a 9 percent rate and M1A grew at a 7.2 percent rate and M1B at a 7.8 percent rate. In the most recent three-month period, growth of the adjusted monetary base slowed to a 5.5 percent rate and M1A declined at a 5.4 percent annual rate and M1B fell at a 4.2 percent rate.

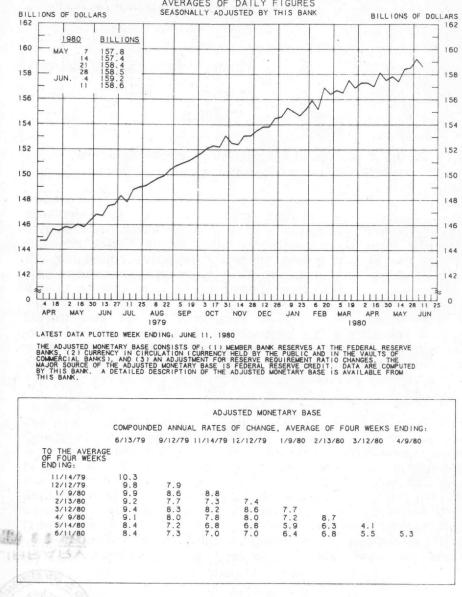
The growth of adjusted bank reserves—a measure of the amount of monetary base held by banks—changed even more dramatically in the last three months. Adjusted bank reserves slowed to a 1.7 percent rate, compared with a 7 percent rate of growth over the previous three months. Since the growth of adjusted bank reserves acts as a significant factor constraining the growth of bank deposits, the recent growth rates of the M1A and M1B components reflect this sharp decrease. For example, during the time periods listed below, demand deposits grew at a 6.2 percent rate and a -10.1 percent rate, respectively. Following a similar pattern, the growth rates of total checkable deposits—the major component of M1B—were 7.2 percent and -8.3 percent, respectively.

Growth Rates Of Monetary And Reserve Aggregates (seasonally adjusted, compounded annual rates of change)

Period*	Adjusted monetary base	Adjusted bank reserves	M1A	M1B
12/5/79 - 3/5/80	8.9%	7.0%	7.2%	7.8%
3/5/80 - 6/4/80	5.5	1.7	-5.4	-4.2

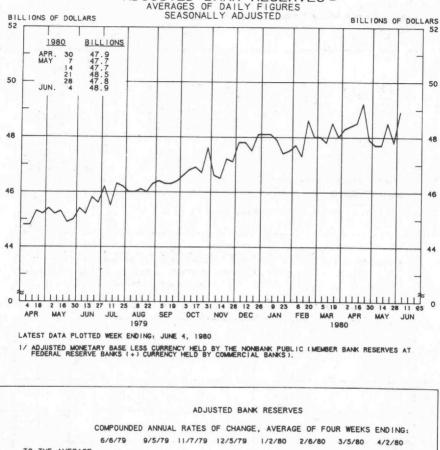
\* Four-week averages ending dates shown.

Prepared by Federal Reserve Bank of St. Louis Released: June 13, 1980



ADJUSTED MONETARY BASE

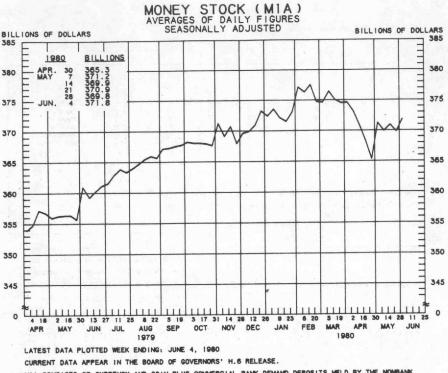
PREPARED BY FEDERAL RESERVE BANK OF ST. LOUIS



ADJUSTED BANK RESERVES V AVERAGES OF DAILY FIGURES SEASONALLY ADJUSTED

TO THE AVERAGE OF FOUR WEEKS ENDING: 11/ 7/79 9.7 12/ 5/79 9.0 8.9 11.7 7.3 7.9 13.1 5.2 6.7 10.6 5.0 7.0 6.6 5.6 4.3 2/ 6/80 8.0 1.2 2.5 2.4 1.5 3/ 5/80 8.3 4/ 2/80 5/ 7/80 8.1 6.4 7.6 8.5 6.0 3.9 6.8 3.7 6/ 4/80 6.6 5.8 4.5 1.7 0.0

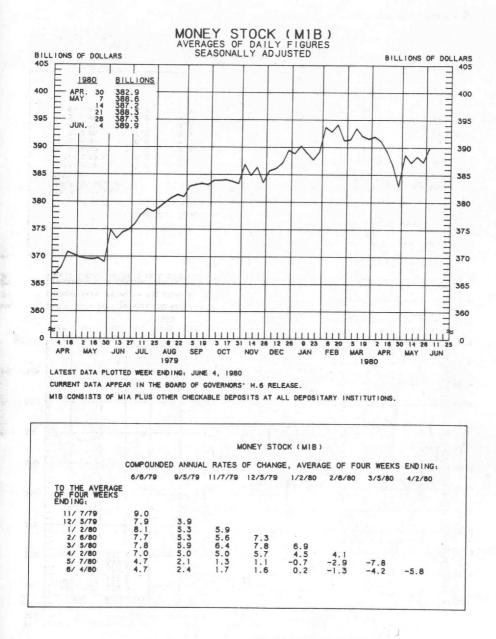
PREPARED BY FEDERAL RESERVE BANK OF ST. LOUIS



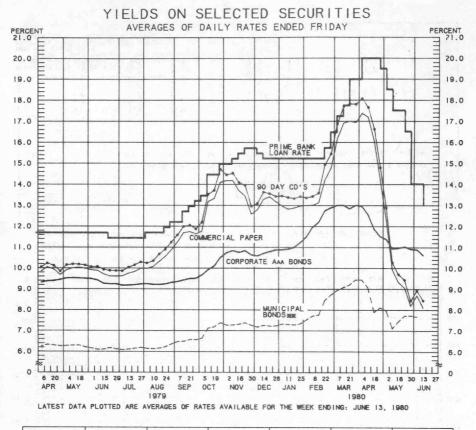
MIA CONSISTS OF CURRENCY AND COIN PLUS COMMERCIAL BANK DEMAND DEPOSITS HELD BY THE NONBANK PUBLIC EXCLUDING THOSE HELD BY FOREIGN BANKS AND OFFICIAL INSTITUTIONS.

	MONEY STOCK (MIA)							
	COMPOUNDED	ANNUAL	RATES	OF CHANGE	AVERAG	E OF FO	UR WEEKS	ENDING
	6/6/79	9/5/79	11/7/79	12/5/79	1/2/80	2/6/80	3/5/80	4/2/80
TO THE AVERAGE OF FOUR WEEKS ENDING:								
11/ 7/79 12/ 5/79 1/ 2/80	7.7 6.8 7.0	3.7 4.8	5.2					
2/ 6/80 3/ 5/80 4/ 2/80	6.8 7.0 6.1	4.8 5.4 4.3	5.2 6.0 4.4	6.6 7.2 4.9	6.7 3.8	3.0		
4/ 2/80 5/ 7/80 6/ 4/80	3.5	1.2	0.1	-0.3	-2.1	-4.7	-10.2	-6.7

PREPARED BY FEDERAL RESERVE BANK OF ST. LOUIS



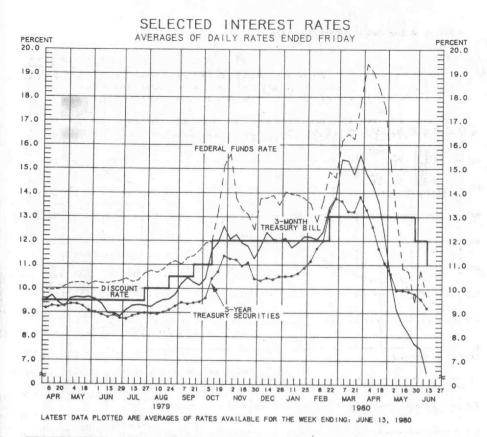
PREPARED BY FEDERAL RESERVE BANK OF ST. LOUIS



1980		90 DAY CD'S	PRIME COMMERCIAL PAPER MONE	PRIME BANKERS' ACCEPTANCES	CORPORATE AAA BONDS	CORPORATE BAA BONDS	MUNICIPAL BONDS #8#
16 23 30 JUNE	B 52955055055	18.07 17.65 16.62 14.79 12.89 10.26 9.70 9.43 8.43 8.92	17.37 17.19 16.03 14.19 12.31 9.92 9.32 9.06 8.19 8.69	17.51 17.12 16.06 14.39 12.46 10.04 9.60 9.08 8.42 8.68	12.95 12.57 11.87 11.51 11.38 10.93 10.96 11.02 10.90 10.88	14.75 14.56 14.11 13.86 13.68 13.20 13.10 13.11 13.10 12.92	9.44 9.07 7.89 8.11 7.96 7.11 7.44 7.72 7.73 7.67
13	D C	8.45	8.10	8.13	10.6)	12.82	N.A.

M AVERAGES OF RATES AVAILABLE. MMM BOND BUYER'S AVERAGE INDEX OF 20 MUNICIPAL BONDS, THURSDAY DATA. MMMR DATA ARE 4-MONTH COMMERCIAL PAPER RATES. N.A. - NOT AVAILABLE

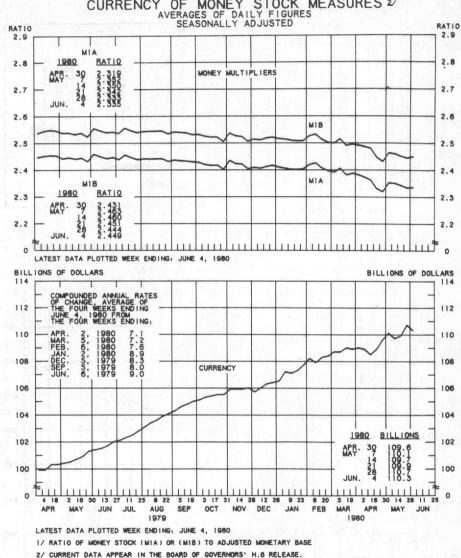
PREPARED BY FEDERAL RESERVE BANK OF ST. LOUIS



1980	FEDERAL FUNDS NOK	3-MONTH TREASURY BILL	6-MONTH TREASURY BILL HONK	I-YEAR TREASURY BILL	5-YEAR TREASURY SECURITIES	LONG-TERM TREASURY SECURITIES
APR. 4 11 18 25 9 16 23 30 JUNE 6 13 #	19.39 19.04 18.35 17.56 15.12 12.96 10.85 10.71 9.46 10.74 9.68	14.78 14.30 13.57 12.18 10.47 9.14 8.53 8.15 7.70 7.51 6.50	14.80 14.23 13.55 11.89 10.79 9.50 8.78 8.92 7.75 8.17 6.94	13.90 13.11 11.97 10.80 9.99 9.00 8.72 8.34 8.03 7.91	13.29 12.57 11.67 10.63 9.94 9.89 9.79 9.79 9.58	12.20 11.61 10.95 10.74 10.51 9.94 10.20 10.22 10.13 10.08
20 27		0.00	0.94	7.29,	9.20	9.69

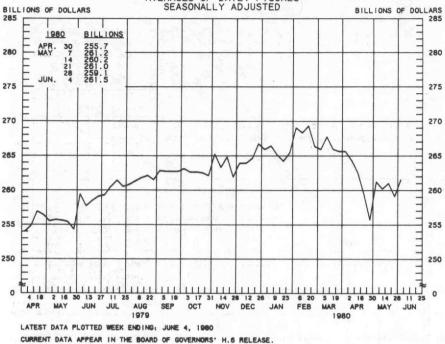
M AVERAGES OF RATES AVAILABLE. MWS SEVEN-DAY AVERAGES FOR WEEK ENDING WEDNESDAY TWO DAYS EARLIER THAN DATE SHOWN. CURRENT DATA APPEAR IN THE BOARD OF GOVERNORS' H.9 RELEASE. MATES ON LONG-TERM THEASURY SECURITIES ARE COMPUTED BY THE FEDERAL RESERVE BANK OF ST. LOUIS. TREASURY BILL YIELDS ON DISCOUNT BASIS.

PREPARED BY FEDERAL RESERVE BANK OF ST. LOUIS



MULTIPLIERS V CURRENCY OF MONEY STOCK MEASURES 2/

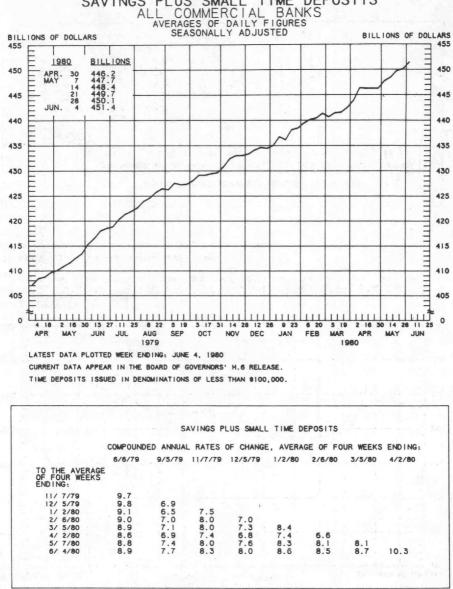
PREPARED BY FEDERAL RESERVE BANK OF ST. LOUIS



	COMPOUNDED	ANNUAL	RATES	OF CHANGE	AVERAG	E OF FOL	IR WEEKS	ENDING:
	6/6/79			12/5/79	1/2/80	2/8/80	3/5/80	4/2/80
TO THE AVERAGE OF FOUR WEEKS ENDING:								
11/ 7/79	6.5							
12/ 5/79	5.8	2.2						
1/ 2/80 2/ 6/80	6.2 5.7	3.8	5.6	5.4				
3/ 5/80	5.9	4.2	5.2	6.2	4.9			
4/ 2/80	4.7	2.7	2.9	3.2	1.4	0.7		
5/ 7/80	1.5	-1.4	-2.6	-3.4	-6.0	-9.0	-15.7	
6/ 4/80	1.7	-0.8	-1.7	-2.3	-4.2	-6.1	-10.1	-11.8

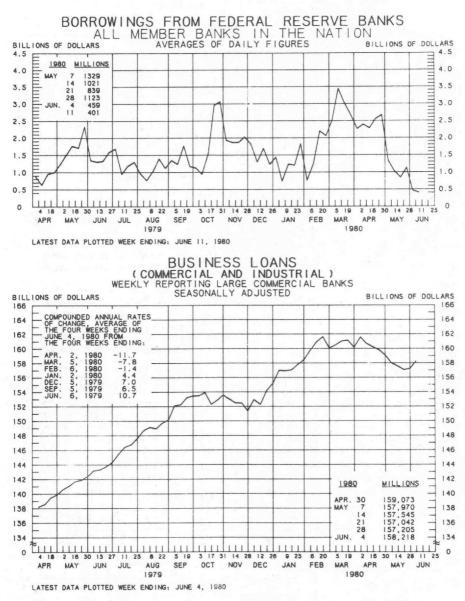
DEMAND DEPOSIT COMPONENT OF MONEY STOCK (M1A) AVERAGES OF DAILY FIGURES SEASONALLY ADJUSTED BILLIONS OF DOLLARS

PREPARED BY FEDERAL RESERVE BANK OF ST. LOUIS



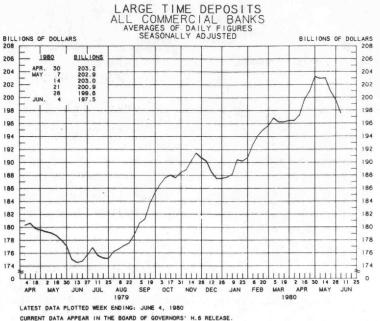
PREPARED BY FEDERAL RESERVE BANK OF ST. LOUIS

## SAVINGS PLUS SMALL TIME DEPOSITS



PREPARED BY FEDERAL RESERVE BANK OF ST. LOUIS

Digitized for FRASER http://fraser.stlouisfed.org Federal Reserve Bank of St. Louis 11



TIME DEPOSITS ISSUED IN DENOMINATIONS OF \$100,000 OR MORE.

PREPARED BY FEDERAL RESERVE BANK OF ST. LOUIS