## S. FINANCIAL DATA.

Week ending: January 30, 1980

Data on the adjusted monetary base, adjusted Federal Reserve believes business loans have been revised by this Bank to incorporate we seem adjustment factors. In addition, the monetary base has been revised to capture the effects of the Federal Reserve's reclassification of Regulation K reserves. Data for the series as published in this release are on the revised basis.

Regulation K reserves are those held against deposits of Edge Act and Agreement corporations that are formed to finance international commerce. Under Regulation K, the deposits of these corporations are subject to the same reserve requirements imposed on deposits of member banks. Beginning in the last week of October 1979, the Board of Governors reclassified these Regulation K reserves, including them with member bank reserves in "total reserves." This reclassification revises total reserves and, consequently, affects data on the adjusted monetary base. This revision has only relatively small effects on the levels and growth rates of the adjusted monetary base.

## GROWTH RATES OF THE ADJUSTED MONETARY BASE (Compounded Annual Rates of Change)

Three-Month Periods*	<u>Old</u>	Revised
1/24/79-4/25/79	4.8 %	5.7 %
4/25/79-7/25/79	9.4	9.7
7/25/79-10/24/79	11.8	10.1
10/24/79-1/23/80	7.8	7.6

\*Growth rates are calculated using four-week averages ending dates shown.

Next week the Board of Governors will announce redefinitions of the measures of money stock. Also beginning next week, data on money stock measures will be released on Friday afternoon instead of Thursday. To allow time to incorporate these changes, this release will not be published next week. Publication will resume the following week.

Prepared by Federal Reserve Bank of St. Louis Released: February 1, 1980

## ADJUSTED MONETARY BASE



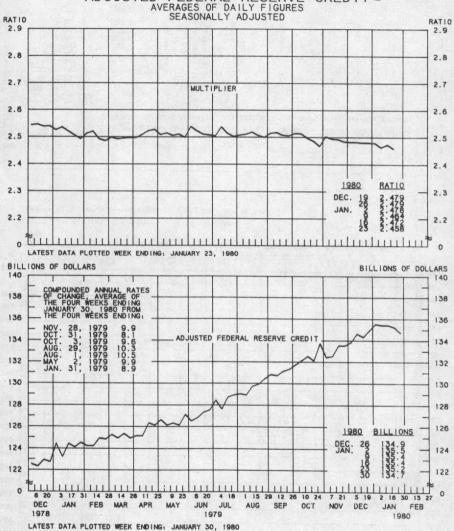
THE ADJUSTED MONETARY BASE CONSISTS OF: (1) MEMBER BANK RESERVES AT THE FEDERAL RESERVE BANKS (2) CURRENCY IN CIRCULATION (CURRENCY HELD BY THE PUBLIC AND IN THE VAULTS OF COMMERCIAL BANKS), AND (3) AN ADJUSTMENT FOR RESERVE REQUIREMENT RATIO CHANGES. THE MAJOR SOURCE OF THE ADJUSTED MONETARY BASE IS FEDERAL RESERVE CREDIT. DATA ARE COMPUTED BY THIS BANK. A DETAILED DESCRIPTION OF THE ADJUSTED MONETARY BASE IS AVAILABLE FROM

#### ADJUSTED MONETARY BASE

COMPOUNDED ANNUAL RATES OF CHANGE, AVERAGE OF FOUR WEEKS ENDING: 5/2/79 6/27/79 8/1/79 8/29/79 10/3/79 10/31/79 11/28/79

OF FOUR WEEKS ENDING:								
6/27/79 8/ 1/79	7.2	9.4						
8/29/79	8.4	9.8	11.1					
10/ 3/79	8.6	9.9	10.7	10.5				
10/31/79	8.8	9.9	10.5	10.3	10.0			
11/28/79	8.3	9.0	9.2	8.7	8.0	6.6		
1/ 2/80	8.4	9.1	9.4	9.0	8.5	7.9	7.0	
1/30/80	8.4	9.0	9.2	88	8 4	7 9	7 3	9.0

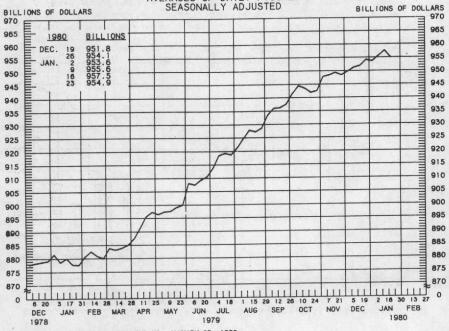
### MULTIPLIER V ADJUSTED FEDERAL RESERVE CREDIT 2/



1/ RATIO OF MONEY STOCK (MI) / ADJUSTED MONETARY BASE

<sup>2/</sup> FEDERAL RESERVE CREDIT CONSISTS OF FEDERAL RESERVE HOLDINGS OF SECURITIES LOANS, FLOAT AND OTHER ASSETS. ADJUSTED FEDERAL RESERVE CREDIT IS COMPUTED BY SUBTRACTING TREASURY DEPOSITS AT FEDERAL RESERVE BANKS FROM THIS SERIES, AND ADJUSTING THE SERIES FOR RE-SERVE REQUIREMENT RATIO CHANGES. DATA ARE COMPUTED BY THIS BANK.

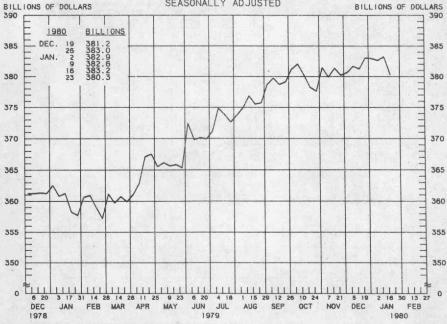




LATEST DATA PLOTTED WEEK ENDING: JANUARY 23, 1980 CURRENT DATA APPEAR IN THE BOARD OF GOVERNORS' H.6 RELEASE.

		MOIALI	31001	200 1121		OSITS (M		
	COMPOUND	ED ANNUA	L RATES	OF CHANG	E, AVERA	GE OF FO	UR WEEKS	S ENDING:
	1/24/79	4/25/79	6/20/79	7/25/79	8/22/79	9/26/79	10/24/79	11/21//9
TO THE AVERAGE OF FOUR WEEKS ENDING:								
6/20/79 7/25/79 8/22/79 9/26/79 10/24/79 11/21/79 12/26/79	7.7 8.9 9.2 9.7 9.7 9.4 8.9 8.6	11.5 11.5 11.8 11.5 10.8 10.0 9.5	12.8 12.7 12.2 11.0 9.9 9.3	12.1 11.5 10.2 9.0 8.4	11.5 9.8 8.5 7.9	8.0 7.0 6.5	5.6 5.5	5.2





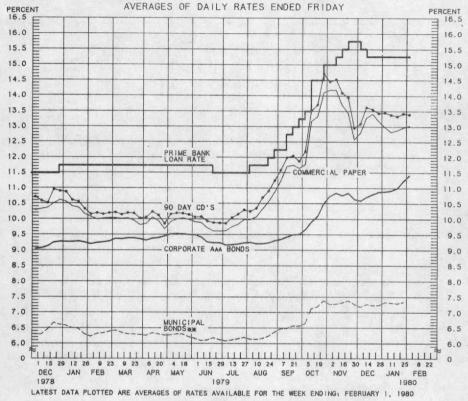
LATEST DATA PLOTTED WEEK ENDING: JANUARY 23, 1980

CURRENT DATA APPEAR IN THE BOARD OF GOVERNORS' H. & RELEASE.

THE MONEY STOCK CONSISTS OF DEMAND DEPOSITS PLUS CURRENCY AND COIN HELD BY THE NONBANK PUBLIC.

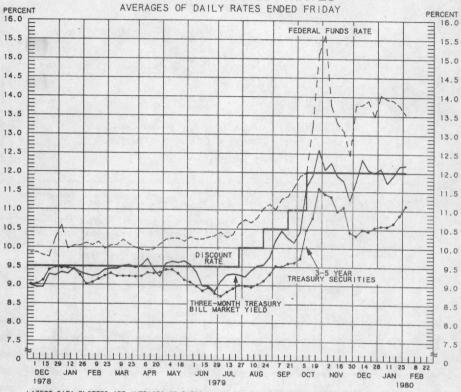
				MONEY ST	OCK (MI	F JEST		
	COMPOUND	ED ANNUA	L RATES	OF CHANG	E, AVERA	GE OF FO	UR WEEKS	ENDING:
	1/24/79	4/25/79	6/20/79	7/25/79	8/22/79	9/26/79	10/24/79	11/21/79
TO THE AVERAGE OF FOUR WEEKS ENDING:	E							
6/20/79 7/25/79 8/22/79	6.1 7.0 7.1	9.7	9.4					
9/26/79 10/24/79 11/21/79	7.7 7.3 6.5	9.7 8.9 7.5	10.1 8.8 7.0	9.7 8.1 5.9	8.3 5.3	1.7		
12/26/79 1/23/80	6.3	7.0 6.5	6.5 5.9	5.5 5.0	5.0 4.5	2.7	1.8	3.4





1980	90 DAY CD'S	PRIME COMMERCIAL PAPER NOME	PRIME BANKERS' ACCEPTANCES	CORPORATE AAA BONDS	MUNICIPAL BONDS ***
DEC. 7 14 21 28 JAN. 4 11 18 25 FEB. 1 * 8 15 22 29	13.09 13.63 13.56 13.43 13.45 13.38 13.33 13.33	12.79 13.29 13.41 13.18 12.98 12.82 12.88 12.97 13.03	12.83 13.58 13.47 13.42 13.29 13.09 13.04 13.24	10.58 10.70 10.79 10.87 10.88 10.91 10.99 11.22	7.17 7.26 7.22 7.23 7.32 7.32 7.38 7.33 N.A.

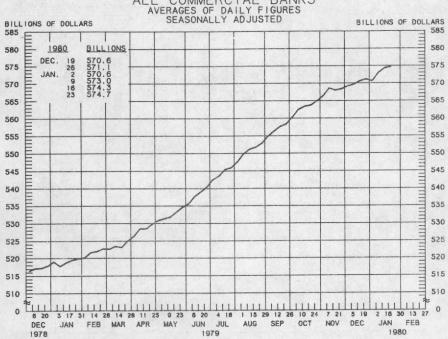




LATEST DATA PLOTTED ARE AVERAGES OF RATES AVAILABLE FOR THE WEEK ENDING: FEBRUARY 1, 1980

1980	FEDERAL FUNDS #6#	3-MONTH TREASURY BILL	6-MONTH TREASURY BILL #8868	1-YEAR TREASURY BILL	3-5 YEAR TREASURY SECURITIES	LONG-TERM TREASURY SECURITIES
DEC. 7 14 21 28 JAN. 4 11 18 25 FEB. 1 * 8 15 22 29	13.77 13.79 13.90 13.49 14.04 13.94 13.91 13.77 13.54	11.75 12.34 12.06 11.99 12.10 11.72 11.91 12.17 12.19	11.77 11.77 12.00 11.85 11.88 11.86 11.78 11.89 11.89	10.86 11.10 10.85 10.86 10.97 10.78 10.83 11.05	10.33 10.49 10.45 10.55 10.59 10.58 10.66 10.87	9.97 10.14 10.08 10.13 10.21 10.27 10.42 10.73 10.99





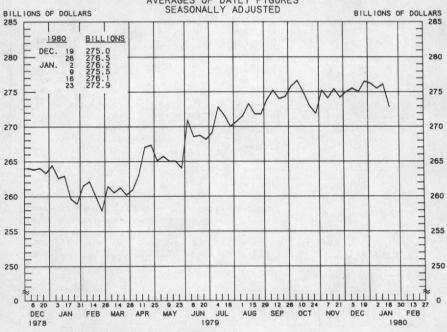
LATEST DATA PLOTTED WEEK ENDING: JANUARY 23, 1980

CURRENT DATA APPEAR IN THE BOARD OF GOVERNORS' H. 6 RELEASE.

\*\* NET TIME DEPOSITS ARE DEFINED AS: SAVINGS DEPOSITS, TIME DEPOSITS OPEN ACCOUNT PLUS TIME CERTIFICATES OF DEPOSIT OTHER THAN NEGOTIABLE TIME CERTIFICATES OF DEPOSIT I ISSUED IN DEMOMINATIONS OF \$100,000 OR MONE BY LARGE WEEKLY REPORTING COMMERCIAL BANKS.

			N	ET TIME	DEPOSITS				
	COMPOUND	ED ANNUAL	RATES	OF CHANG	E, AVERA	GE OF F	OUR WEEKS	ENDING:	
	1/24/79	4/25/79	6/20/79	7/25/79	8/22/79	9/26/79	10/24/79	11/21/79	
TO THE AVERAGE OF FOUR WEEKS ENDING:									
6/20/79 7/25/79 8/22/79 9/26/79	8.8 10.1 10.7 11.1	12.8 13.2 13.3	15.2 14.6	14.0					
10/24/79 11/21/79 12/26/79	11.4	13.4 13.0 12.0	14.5 13.8 12.3	14.1	13.9 12.9 10.9	12.4	8.1		
1/23/80	10.5	11.5	11.7	10.9	10.3	9.3	7.8	6.6	

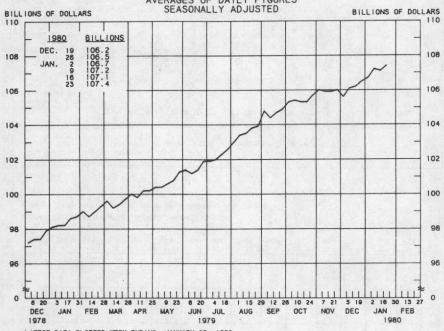
# DEMAND DEPOSIT COMPONENT OF MONEY STOCK AVERAGES OF DAILY FIGURES SEASONALLY ADJUSTED BILLIONS OF



LATEST DATA PLOTTED WEEK ENDING: JANUARY 23, 1980
CURRENT DATA APPEAR IN THE BOARD OF GOVERNORS' H.6 RELEASE.

		DEMANL	DEPUSI	T COMPONE	ENI OF M	UNET STU	Ch	
	COMPOUNDE	D ANNUAL	RATES	OF CHANGE	E, AVERA	GE OF FO	UR WEEKS	ENDING:
	1/24/79	4/25/79	6/20/79	7/25/79	8/22/79	9/26/79	10/24/79	11/21/79
TO THE AVERAGE OF FOUR WEEKS ENDING:	E							
6/20/79 7/25/79 8/22/79 9/26/79 10/24/79 11/21/79	5.4 6.6 6.3 6.9 6.5 5.5	9.9 8.6 9.0 8.1 6.4	8.5 9.2 7.8 5.6	7.7 6.3 3.8	7.2 3.6	-0.5		
12/26/79 1/23/80	5.4	6.2 5.4	5.5 4.5	4.1	4.0 3.0	0.9	0.8	2.1

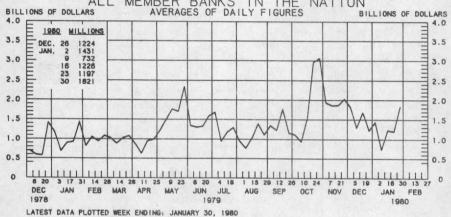




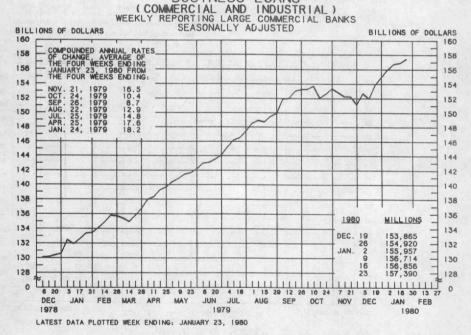
LATEST DATA PLOTTED WEEK ENDING: JANUARY 23, 1980
CURRENT DATA APPEAR IN THE BOARD OF GOVERNORS' H.6 RELEASE.

				CUR	RENCY			
	COMPOUND	ED ANNUA	L RATES	OF CHANG	E, AVERA	GE OF FO	UR WEEKS	ENDING:
7	1/24/79	4/25/79	6/20/79	7/25/79	8/22/79	9/26/79	10/24/79	11/21/79
TO THE AVERAGE FOUR WEEKS								
6/20/79	7.7							
7/25/79	8.1	8.7						
8/22/79	9.2	10.4	12.6					
9/26/79	9.8	11.2	13.0	15.0				
10/24/79	9.6	10.7	11.8	12.7	11.1			
11/21/79	9.4	10.3	11.1	11.5	10.0	7.7		
12/26/79	8.6	9.0	9.3	9.3	7.7	5.5	4.5	
1/23/80	9.0	9.4	9.8	9.8	8.7	7.2	7.0	6.7

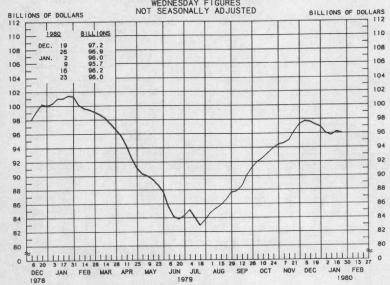
BORROWINGS FROM FEDERAL RESERVE BANKS ALL MEMBER BANKS IN THE NATION



BUSINESS LOANS



#### CERTIFICATES OF DEPOSIT LARGE COMMERCIAL BANKS WEDNESDAY FIGURES NOT SEASONALLY ADJUSTED



LATEST DATA PLOTTED WEEK ENDING: JANUARY 23, 1980

CURRENT DATA APPEAR IN THE BOARD OF GOVERNORS' H.6 RELEASE.

NEGOTIABLE TIME CERTIFICATES OF DEPOSIT ISSUED IN DENOMINATIONS OF \$100,000 OR MORE BY LARGE WEEKLY REPORTING COMMERCIAL BANKS.