

## S. FINANCIAL DATA

Week ending: January 9, 1980

LIBRARY

This week the Board of Governors released a revision of the money stock series and related data to incorporate benchmark adjustments based on December 1978 and March 1979 Reports of Condition (Call Reports). These adjustments affect data back through mid-1978. The December 1978 adjustment for M1 raised the level of that series about \$300 million, and the March 1979 benchmark led to an additional upward adjustment of that series by about \$700 million. The revised M1 series is about \$1.9 billion higher than the original series by year's end 1979. The level of the M2 series was raised by about \$3.2 billion in December 1978 and about \$4.4 billion in March 1979. By the end of 1979, the adjusted M2 series was about \$5.5 billion greater than the previously reported series.

The benchmark adjustments had little impact on the annual growth rates of M1 and M2. On a quarterly basis, growth rates of M1 changed by less than one percentage point, with the largest revision occurring in the first quarter of 1979. In that period, M1 declined at a 2.1 percent annual rate on the original basis and a 1.3 percent rate on the revised basis. The largest revision in the quarterly growth rates of M2 also occurred in the first quarter of 1979, changing from a 1.8 percent rate of increase on the original basis to a 2.9 percent rate of increase on the revised basis. Thus, revised data indicate a more modest slowing in both M1 and M2 growth in the beginning of 1979 than was evident in the original figures.

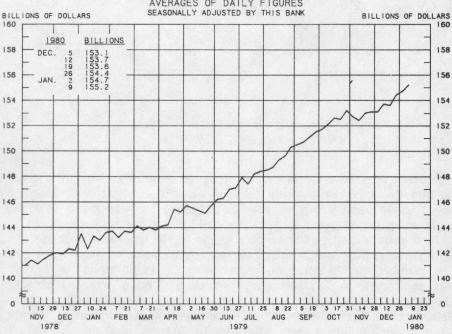
# GROWTH RATES OF M1 AND M2 (Compounded Annual Rates of Change)

		D	M1		M2
Per	iod	Original	Revised	Original	Revised
1978		7.8 %	7.8 %	8.6 %	8.6 %
1979		4.8	5.2	7.5	8.0
1978	IV	4.2	4.3	7.8	8.8
1979	I	-2.1	-1.3	1.8	2.9
	П	7.8	8.4	8.9	9.1
	Ш	10.1	10.1	12.6	12.5
	IV	4.8	5.1	9.0	9.2

Prepared by Federal Reserve Bank of St. Louis

Released: January 11, 1980



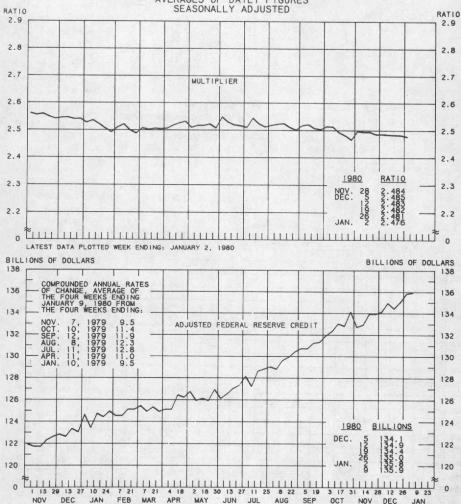


LATEST DATA PLOTTED WEEK ENDING: JANUARY 9, 1980

THE ADJUSTED MONETARY BASE CONSISTS OF: (1) MEMBER BANK RESERVES AT THE FEDERAL RESERVE BANKS, (2) CURRENCY IN CIRCULATION (CURRENCY HELD BY THE PUBLIC AND IN THE VAULTS OF COMMERCIAL BANKS), AND (3) AN ADJUSTMENT FOR RESERVE REQUIREMENT RATIO CHANGES. THE MAJOR SOURCE OF THE ADJUSTED MONETARY BASE IS FEDERAL RESERVE CREDIT. DATA ARE COMPUTED BY THIS BANK. A DETAILED DESCRIPTION OF THE ADJUSTED MONETARY BASE IS AVAILABLE FROM THIS BANK.

F FOUR WEEKS NDING:  6/ 6/79		COMPOUND	ED ANNUAL	RATES	OF CHANGE	, AVERA	GE OF FO	OUR WEEKS	ENDING:
F FOUR WEEKS NDING:  6/ 6/79		1/10/79	4/11/79	6/6/79	7/11/79	8/8/79	9/12/79	10/10/79	11/7/79
7/11/79 6.8 9.8 8/8/79 7.3 9.9 12.1 9/12/79 8.1 10.7 12.5 11.9 10/10/79 8.5 10.8 12.4 11.9 12.7 11/7/79 8.7 10.8 12.1 11.6 12.1 11.3 12/12/79 8.1 9.6 10.3 9.6 9.4 7.9 6.3	O THE AVERAGE OF FOUR WEEKS ENDING:								
9/12/79 * 8.1 10.7 12.5 11.9 10/10/79 8.5 10.8 12.4 11.9 12.7 11/ 7/79 8.7 10.8 12.1 11.6 12.1 11.3 12/12/79 8.1 9.6 10.3 9.6 9.4 7.9 6.3	7/11/79	6.8		12.1					
12/12/79 8.1 9.6 10.3 9.6 9.4 7.9 6.3	9/12/79 •	8.1	10.7	12.5	11.9				
1/0/80 83 08 105 00 08 88 70 66	12/12/79	8.1	9.6	10.3	9.6	9.4	7.9		
17-97-00 0.3 3.0 10.3 3.3 3.0 0.0 7.3 0.0	1/ 9/80	8.3	9.8	10.5	9.9	9.8	8.8	7.9	6.6

#### MULTIPLIER V ADJUSTED FEDERAL D FEDERAL RESERVE AVERAGES OF DAILY FIGURES CREDIT 2



LATEST DATA PLOTTED WEEK ENDING: JANUARY 9, 1980

1/ RATIO OF MONEY STOCK (MI) / ADJUSTED MONETARY BASE

2/ FEDERAL RESERVE CREDIT CONSISTS OF FEDERAL RESERVE HOLDINGS OF SECURITIES, LOANS FLOAT AND OTHER ASSETS. ADJUSTED FEDERAL RESERVE CREDIT IS COMPUTED BY SUBTRACTING TREASURY DEPOSITS AT FEDERAL RESERVE BANKS FROM THIS SERIES, AND ADJUSTING THE SERIES FOR RE-SERVE REQUIREMENT RATIO CHANGES. DATA ARE COMPUTED BY THIS BANK.

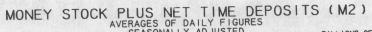
1979

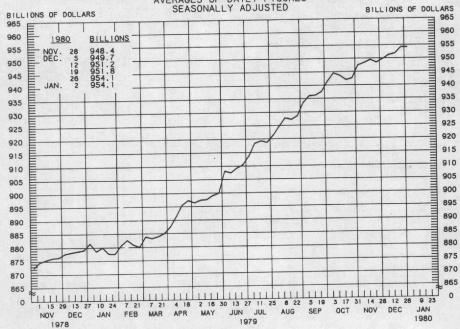
PREPARED BY FEDERAL RESERVE BANK OF ST. LOUIS

JAN

1980

1978

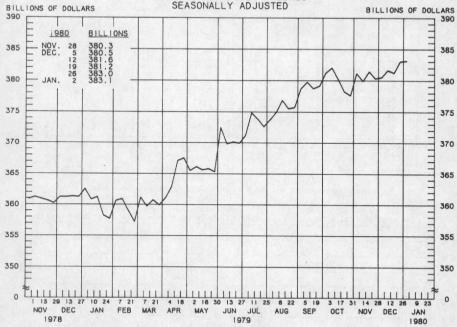




LATEST DATA PLOTTED WEEK ENDING: JANUARY 2, 1980
CURRENT DATA APPEAR IN THE BOARD OF GOVERNORS' H.6 RELEASE.

		MONEY	STOCK PL	US NET	I IME DEF	03113 (1		
	COMPOUNDE	D ANNUAL	RATES	F CHANGE	E, AVERA	GE OF FO	UR WEEK	S ENDING:
	1/3/79		5/30/79	7/4/79	8/1/79	9/5/79	10/3/79	10/31/79
TO THE AVERAGE OF FOUR WEEKS ENDING:								
5/30/79 7/ 4/79 8/ 1/79 9/ 5/79 10/ 3/79 10/31/79 12/ 5/79 1/ 2/80	5.5 7.2 8.0 8.6 9.0 8.8 8.6	12.0 12.4 12.3 12.3 11.7 11.0	14.3 13.4 13.2 12.2 11.1	12.7 12.7 11.5 10.4 9.6	12.1 10.7 9.6 8.8	10.1 8.8 7.9	7.1 6.6	6.1



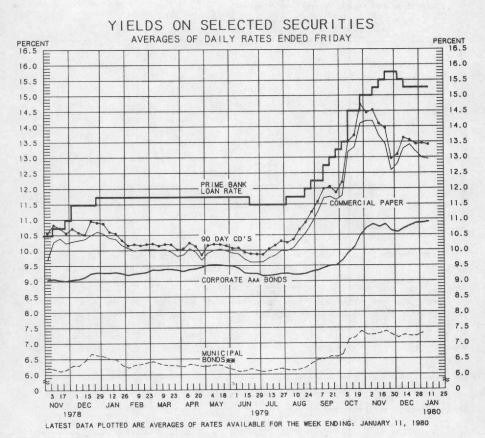


LATEST DATA PLOTTED WEEK ENDING: JANUARY 2, 1980

CURRENT DATA APPEAR IN THE BOARD OF GOVERNORS' H.6 RELEASE.

THE MONEY STOCK CONSISTS OF DEMAND DEPOSITS PLUS CURRENCY AND COIN HELD BY THE NONBANK PUBLIC.

				MONEY STO	OCK (MI)			
	COMPOUND	ED ANNUAL	RATES	OF CHANGE	, AVERA	GE OF FO	UR WEEK	S ENDING:
	1/3/79	4/4/79	5/30/79	7/4/79	8/1/79	9/5/79	10/3/79	10/31/79
TO THE AVERAGE OF FOUR WEEKS ENDING:								
5/30/79 7/ 4/79 8/ 1/79 9/ 5/79	2.8 4.8 5.9 6.3	11.5 11.8 11.1	13.3	10.6				
10/ 3/79 10/31/79	6.7	11.1	9.1	10.7	9.6 6.4	4.9		
1/ 2/80	5.7 5.7	8.4	7.9	6.7	5.3	4.1	2.7	4.2



1980	90 DAY CD'S	PRIME COMMERCIAL PAPER ************************************	PRIME BANKERS' ACCEPTANCES	CORPORATE AAA BONDS	MUNICIPAL BONDS ###
NOV. 2 9 16 23 30 DEC. 7 14 21 28 JAN. 4 11 ** 18	14.45 14.53 14.09 13.95 13.09 13.63 13.56 13.43 13.45 13.41	14.18 14.18 13.70 13.44 12.58 12.79 13.29 13.18 12.98 12.94	14. 11 14. 20 13. 72 13. 46 12. 62 12. 83 13. 58 13. 47 13. 42 13. 29 13. 15	10.73 10.83 10.75 10.83 10.63 10.58 10.70 10.79 10.87 10.88	7. 26 7. 27 7. 31 7. 38 7. 26 7. 17 7. 26 7. 22 7. 23 7. 32 N. A.

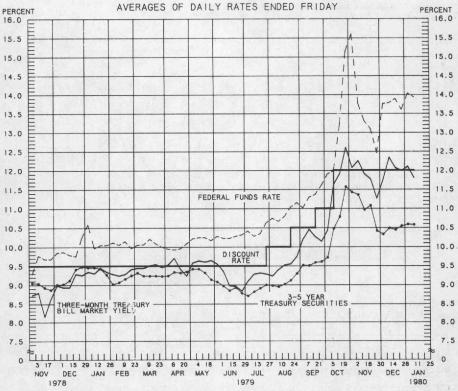
\*\* AVERAGES OF RATES AVAILABLE.

\*\*\* BOND BUYER'S AVERAGE INDEX OF 20 MUNICIPAL BONDS, THURSDAY DATA.

\*\*\*BOND BUYER'S AVERAGE INDEX OF 20 MUNICIPAL BONDS, THURSDAY DATA.

N.A. "NOT AVAILABLE.





LATEST DATA PLOTTED	ARE AVERAGES	OF RATES	AVAILABLE FOR	R THE WEEK	ENDING: J	ANUARY 11.	980

1980	FEDERAL FUNDS ***	3-MONTH TREASURY BILL	6-MONTH TREASURY BILL ****	1-YEAR TREASURY BILL	3-5 YEAR TREASURY SECURITIES	LONG-TERM TREASURY SECURITIES
NOV. 2 9 16 23 30 DEC. 7 14 21 28 JAN. 4 11 * 18	15.61 13.77 13.30 13.10 12.46 13.77 13.79 13.90 13.61 14.04 13.94	12.07 12.25 11.90 11.77 11.26 11.75 12.34 12.06 11.99 12.10	12.19 12.09 11.95 12.04 11.02 11.77 11.77 12.00 11.85 11.88	11.65 11.66 11.12 11.25 10.74 10.86 11.10 10.85 10.86 10.97	11.43 11.36 10.97 11.08 10.42 10.33 10.45 10.55 10.55	10.36 10.47 10.34 10.31 9.97 9.97 10.14 10.08 10.13 10.21



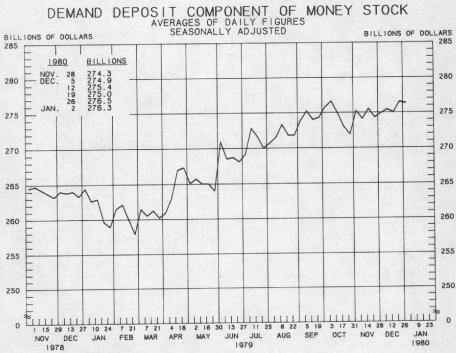


LATEST DATA PLOTTED WEEK ENDING: JANUARY 2, 1980

CURRENT DATA APPEAR IN THE BOARD OF GOVERNORS' H. 6 RELEASE.

\* NET TIME DEPOSITS ARE DEFINED AS: SAVINGS DEPOSITS, TIME DEPOSITS OPEN ACCOUNT PLUS TIME CERTIFICATES OF DEPOSIT OTHER THAN NEGOTIABLE TIME CERTIFICATES OF DEPOSIT ISSUED IN DENOMINATIONS OF \$100,000 OR MORE BY LARGE WEEKLY REPORTING COMMERCIAL BANKS.

			NE	ET TIME I	DEPOSITS			
	COMPOUNDE	D ANNUAL	RATES	F CHANGE	, AVERA	GE OF FO	UR WEEKS	ENDING:
	1/3/79	4/4/79	5/30/79	7/4/79	8/1/79	9/5/79	10/3/79	10/31/79
TO THE AVERAGE OF FOUR WEEKS ENDING:								
5/30/79 7/ 4/79 8/ 1/79 9/ 5/79 10/ 3/79	7.3 8.7 9.5 10.1 10.5 10.8	12.3 12.8 13.1 13.2 13.3	14.8 14.6 14.4 14.3	14.4 14.2 14.0	14.0	13.7		
12/ 5/79	10.6	12.7	13.3	12.9	12.6	11.9	9.3	7.4



LATEST DATA PLOTTED WEEK ENDING: JANUARY 2, 1980 CURRENT DATA APPEAR IN THE BOARD OF GOVERNORS' H.6 RELEASE.

		DEMANI	DEPOSI	COMPONE	NI OF M	UNET STU	CN	
	COMPOUNDE	D ANNUAL	RATES	OF CHANGE	, AVERA	GE OF FO		
	1/3/79	4/4/79	5/30/79	7/4/79	8/1/79	9/5/79	10/3/79	10/31/79
TO THE AVERAGE OF FOUR WEEKS ENDING:								
5/30/79 7/ 4/79 8/ 1/79 9/ 5/79 10/ 3/79 10/31/79 12/ 5/79 1/ 2/80	0.9 3.6 4.9 5.0 5.5 4.7 4.4	12.7 13.0 11.2 11.1 9.1 8.1 7.8	14.8 11.4 11.2 8.4 7.2 7.0	9.1 9.6 6.4 5.5 5.4	7.7 4.2 3.7 4.0	3.4 3.0 3.5	-0.2 1.5	3.6

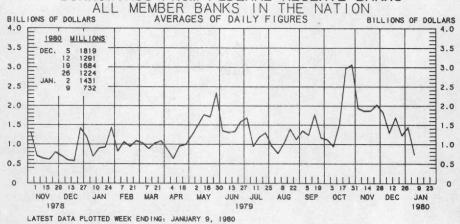




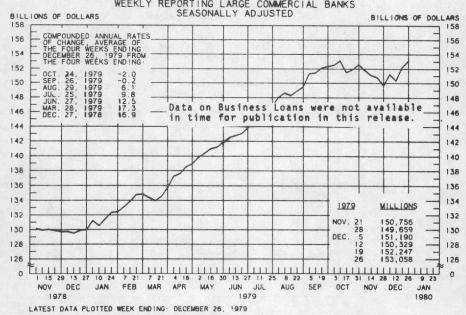
LATEST DATA PLOTTED WEEK ENDING: JANUARY 2, 1980
CURRENT DATA APPEAR IN THE BOARD OF GOVERNORS' H.6 RELEASE.

	CURRENCY								
	COMPOUNDED	ANNUAL	RATES	OF CHANGE	, AVERAG	SE OF FO	UR WEEK	S ENDING:	
	1/3/79	4/4/79	5/30/79	7/4/79	8/1/79	9/5/79	10/3/79	10/31/79	
TO THE AVERAGE OF FOUR WEEKS ENDING:									
5/30/79 7/ 4/79 8/ 1/79 9/ 5/79	8.0 8.1 8.7 9.7	8.3 9.2 10.8	10.1	14.4					
10/ 3/79 10/31/79	9.8 9.6 9.1	10.7	11.9 11.1 10.0	13.2 11.9 10.3	13.7	9.1 7.5	6.3		
12/ 5/79	8.9	9.5	9.5	9.7	9.9	7.2	6.2	5.6	

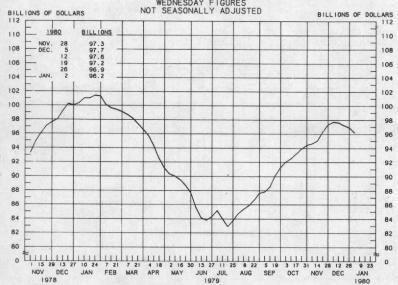
BORROWINGS FROM FEDERAL RESERVE BANKS



BUSINESS LOANS
(COMMERCIAL AND INDUSTRIAL)
WEEKLY REPORTING LARGE COMMERCIAL BANKS



### CERTIFICATES OF DEPOSIT LARGE COMMERCIAL BANKS WEDNESDAY FIGURES NOT SEASONALLY ADJUSTED



LATEST DATA PLOTTED WEEK ENDING: JANUARY 2, 1980

CURRENT DATA APPEAR IN THE BOARD OF GOVERNORS' H.6 RELEASE.

NEGOTIABLE TIME CERTIFICATES OF DEPOSIT ISSUED IN DENOMINATIONS OF \$100,000 OR MORE BY LARGE WEEKLY REPORTING COMMERCIAL BANKS.