# RELIGIOUS BODIES

PLATES 479-492

. ....

### RELIGIOUS BODIES.

PLATE No.

479

485

486

TITLE.

- 1. Proportion of the population reported as Protestant, Roman Catholic, and "all other" church members, and proportion not reported as church members, for continental United States: 1890 and 1906.
- 2. Distribution of communicants or members, by principal families or denominations, for continental United States: 1890 and 1906.
- Distribution of communicants or members, by principal families or denominations, for each state and territory: 1906—
- 480 Alabama to Indiana.
- 481 Iowa to Montana.
- 482 Nebraska to Pennsylvania.
- 483 Rhode Island to Wyoming.
- 484 Proportion of the population reported as Protestant, Roman Catholic, and "all other" church members, and proportion not reported as church members, for each state and territory: 1906.
  - Number of communicants or members per 1,000 of the population, for 12 principal families or denominations, for each state and territory: 1906 (maps)—
  - 1. Roman Catholic Church.
  - 2. Methodist bodies.
  - 3. Baptist bodies.
  - 4. Lutheran bodies.
  - 5. Presbyterian bodies.
  - 6. Disciples or Christians.
  - [1. Protestant Episcopal Church.
  - 2. Congregationalists.
  - 3. Reformed bodies.
  - 4. United Brethren bodies.
  - 5. German Evangelical Synod of North America.
  - 6. Latter-day Saints.

#### PLATE NO.

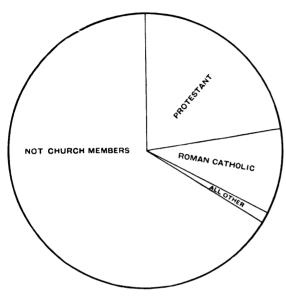
Number of communicants or members per 1,000 of the population, arranged according to proportional strength, for 12 principal families or denominations, for each state and territory: 1906—

TITLE.

- (1. Roman Catholic.
- 2. Baptist.
- 487 **{3.** Lutheran.
  - 4. United Brethren.
  - 5. Reformed bodies.
  - (1. Methodist.
  - 2. Disciples.
  - 3. Presbyterian.
- 488 {4. Protestant Episcopal.
  - 5. Congregationalist.
  - 6. German Evangelical Synod.
  - 7. Latter-day Saints.
- 489 Distribution of communicants or members in each principal family or denomination, for cities of 25,000 inhabitants or more in 1900 (arranged in four classes), and outside of cities: 1906.
- 490, 491 Distribution of communicants or members, by principal families or denominations, for 24 principal cities: 1906.
- 492 Proportion of the population reported as Protestant, Roman Catholic, and "all other" church members, and proportion not reported as church members, for 35 principal cities in detail: 1906.

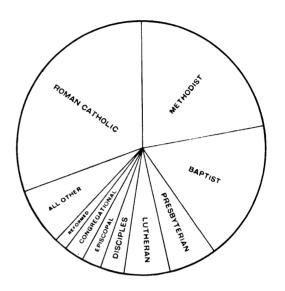
### 1. PROPORTION OF THE POPULATION REPORTED AS PROT-ESTANT, ROMAN CATHOLIC, AND "ALL OTHER" CHURCH MEMBERS, AND PROPORTION NOT REPORTED AS CHURCH MEMBERS FOR CONTINENTAL UNITED STATES: 1890 AND 1906

[Note.—The designation "not church members" represents the difference between the number reported as communicants or members and the total population; it embraces, therefore, children too young to become church members, as well as that portion of the population eligible to church membership, although not affiliated with any religious denomination.]

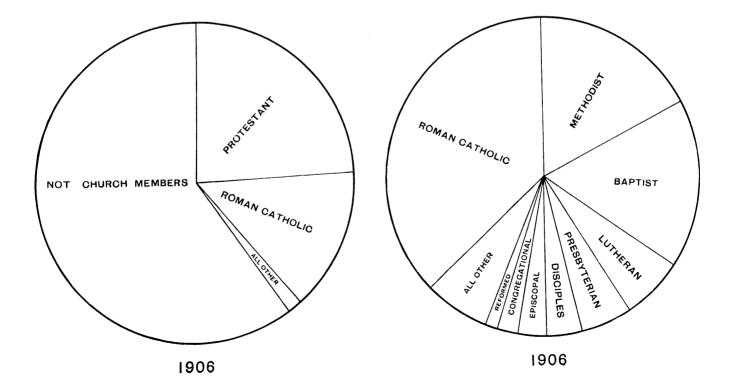




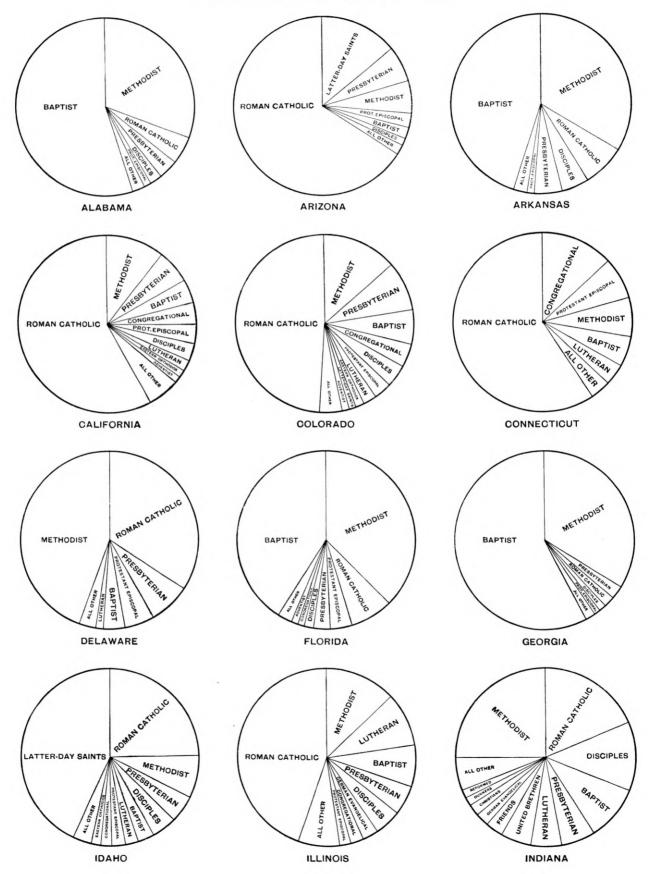
2. DISTRIBUTION OF COMMUNICANTS OR MEMBERS, BY PRINCIPAL FAMILIES OR DENOMINATIONS, FOR CON-TINENTAL UNITED STATES: 1890 AND 1906



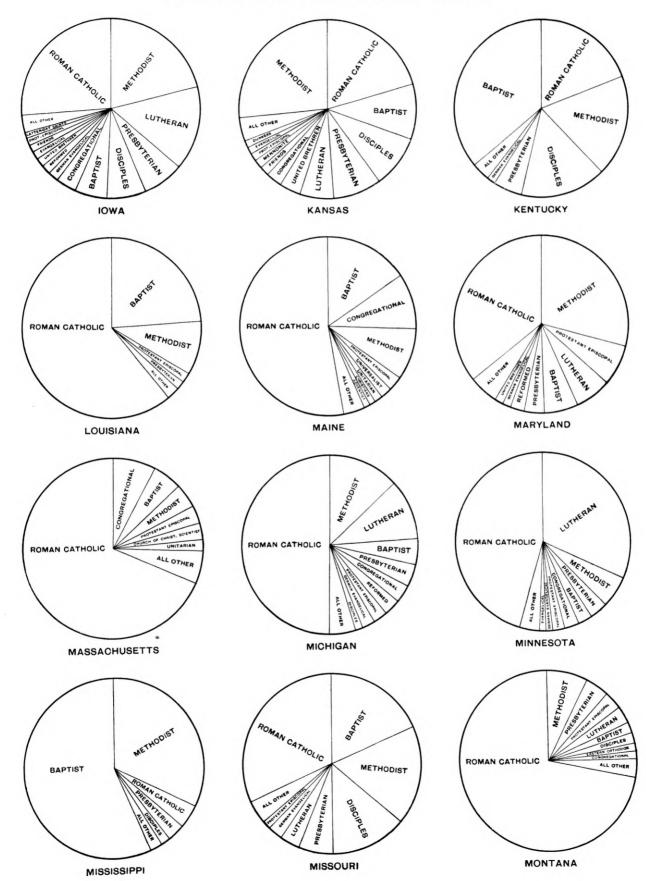
1890



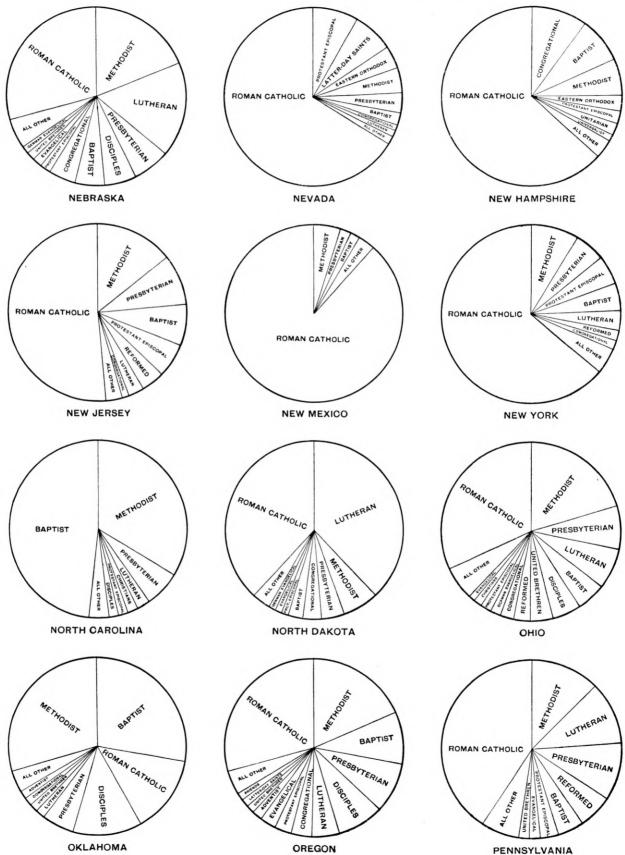
## DISTRIBUTION OF COMMUNICANTS OR MEMBERS, BY PRINCIPAL FAMILIES OR DENOMINATIONS. FOR EACH STATE AND TERRITORY: 1906



### DISTRIBUTION OF COMMUNICANTS OR MEMBERS, BY PRINCIPAL FAMILIES OR DENOMINATIONS, FOR EACH STATE AND TERRITORY: 1906—Continued

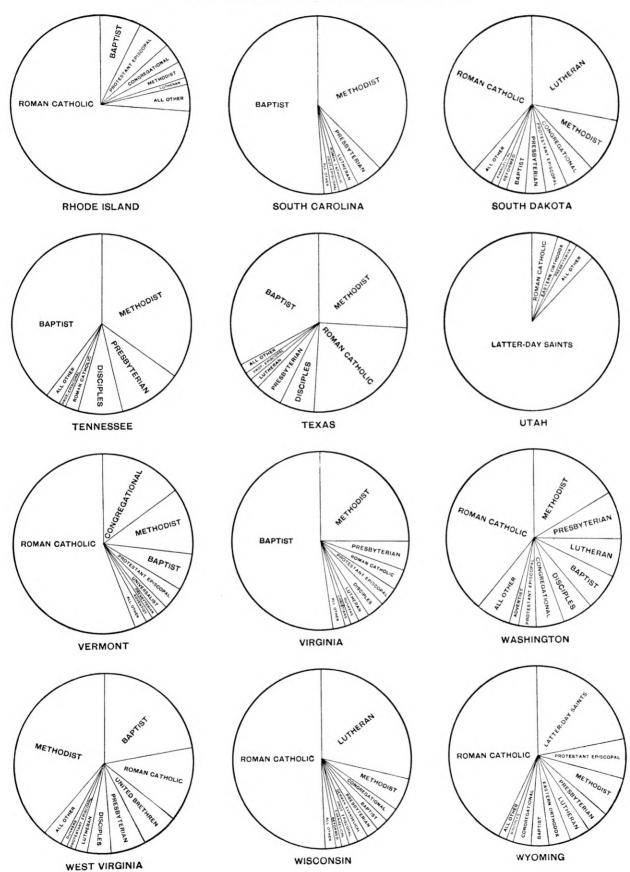


### DISTRIBUTION OF COMMUNICANTS OR MEMBERS, BY PRINCIPAL FAMILIES OR DENOMINATIONS, FOR EACH STATE AND TERRITORY: 1906-Continued



OKLAHOMA

### DISTRIBUTION OF COMMUNICANTS OR MEMBERS, BY PRINCIPAL FAMILIES OR DENOMINATIONS, FOR EACH STATE AND TERRITORY: 1906—Continued

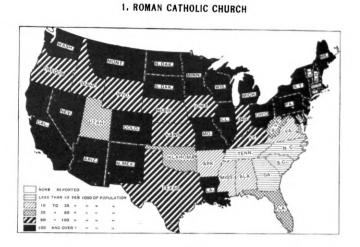


### PROPORTION OF THE POPULATION REPORTED AS PROTESTANT, ROMAN CATHOLIC, AND "ALL OTHER" CHURCH MEMBERS, AND PROPORTION NOT REPORTED AS CHURCH MEMBERS, FOR EACH STATE AND TERRITORY: 1906

[Nore.—The designation "not church members" represents the difference between the number reported as communicants or members and the total population; it embraces, therefore, children too young to become church members, as well as that portion of the population eligible to church membership, although not affiliated with any religious denomination.]

F777777	10	20	30	40	50	60	70	80	90	1
OUTH CAROLINA						1		1		
EORGIA							1	1	.1	
ORTH CAROLINA					1		1	1	1	
IRGINIA					_	1		1		
					_					
ISSISSIPPI										
LORIDA				1		1	1			
ENNESSEE									1	
ENTUCKY										_
IST. OF COLUMBIA										_
DIANA					_					
RKANSAS										
ню										
EXAS							1			
0WA 7////						. 1			1	
ENNSYLVANIA						1	1		1	
VEST VIRGINIA					_ 1	1			1	
								I		-
ELAWARE								1		
IISSOURI										
ARYLAND										
EBRASKA										
ANSAS										
INNESOTA										
VISCONSIN										
OUTH DAKOTA										
ORTH DAKOTA										
LLINOIS										
ONNECTICUT										
OUISIANA				111111						
WASHINGTON			1111							
AICHIGAN			//////			1				
NEW JERSEY			//////						L	
ERMONT			///////						1	
REGON					1			1	1	
COLORADO										
OKLAHOMA		-			1		1			
NEW YORK					- 1			1		
									1.	
NEW HAMPSHIRE										
MASSACHUSETTS										
CALIFORNIA										
AINE										
HODE ISLAND										
DAHO									t	
ONTANA			/////8							
IEVADA			/////	8						
YOMING										
NEW MEXICO		11111	11111	///////////////////////////////////////	1111	IIIA	1			
ARIZONA	MIIII	11111					1		1	
ЛАН						1		1		

# NUMBER OF COMMUNICANTS OR MEMBERS PER 1,000 OF THE POPULATION, FOR 12 PRINCIPAL FAMILIES OR DENOMINATIONS, FOR EACH STATE AND TERRITORY: 1906

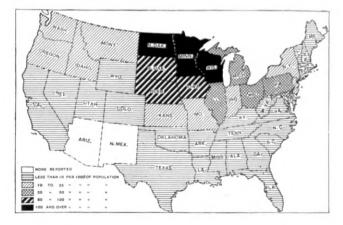


2. METHODIST BODIES

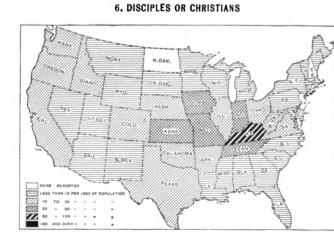


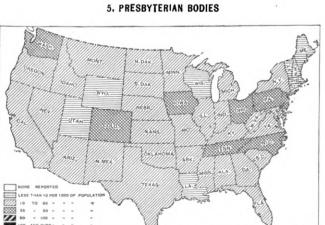
3. BAPTIST BODIES



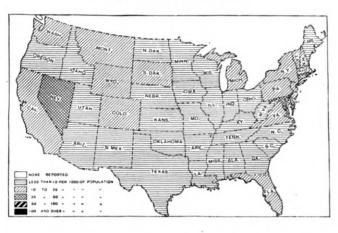


4. LUTHERAN BODIES



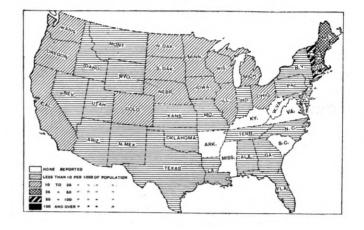


### NUMBER OF COMMUNICANTS OR MEMBERS PER 1,000 OF THE POPULATION, FOR 12 PRINCIPAL FAMILIES OR DENOMINATIONS, FOR EACH STATE AND TERRITORY: 1906—Continued

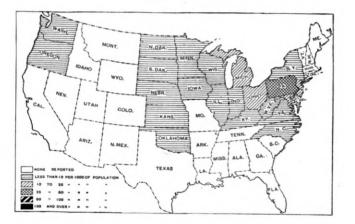


1. PROTESTANT EPISCOPAL CHURCH

### 2. CONGREGATIONALISTS



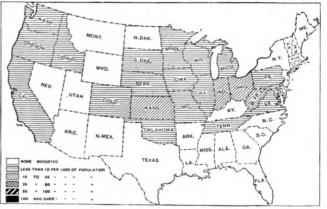
3. REFORMED BODIES

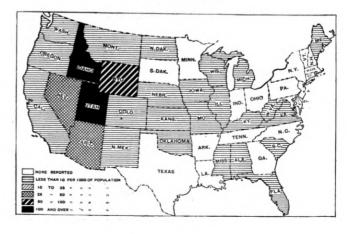


5. GERMAN EVANGELICAL SYNOD OF NORTH AMERICA



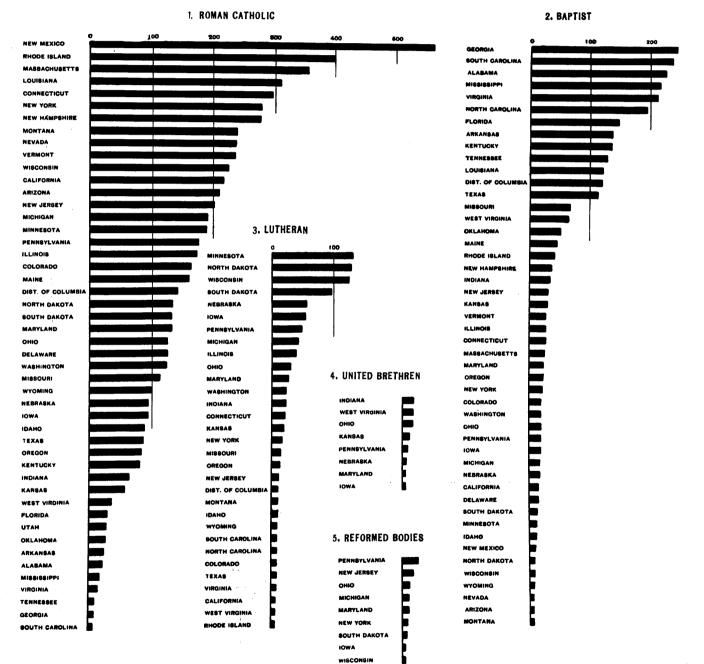
4. UNITED BRETHREN BODIES



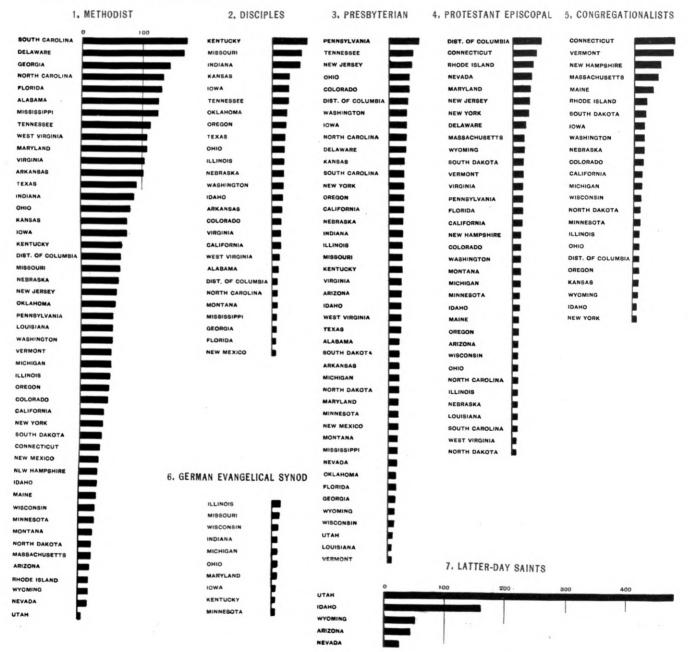


6. LATTER-DAY SAINTS

### NUMBER OF COMMUNICANTS OR MEMBERS PER 1,000 OF THE POPULATION, ARRANGED ACCORDING TO PROPORTIONAL STRENGTH, FOR 12 PRINCIPAL FAMILIES OR DENOMINATIONS, FOR EACH STATE AND TERRITORY: 1906



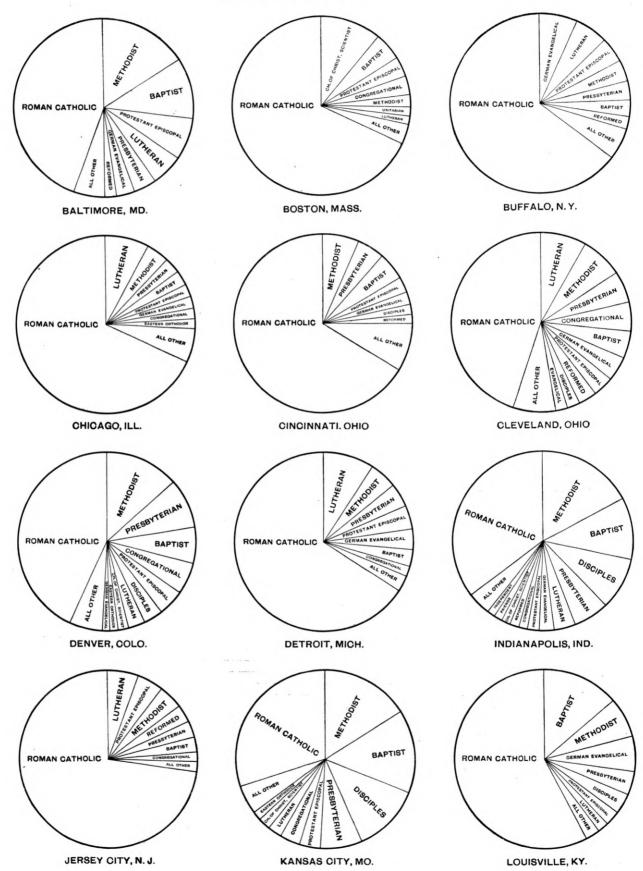
### NUMBER OF COMMUNICANTS OR MEMBERS PER 1,000 OF THE POPULATION, ARRANGED ACCORDING TO PROPORTIONAL STRENGTH, FOR 12 PRINCIPAL FAMILIES OR DENOMINATIONS, FOR EACH STATE AND TERRITORY: 1906—Continued



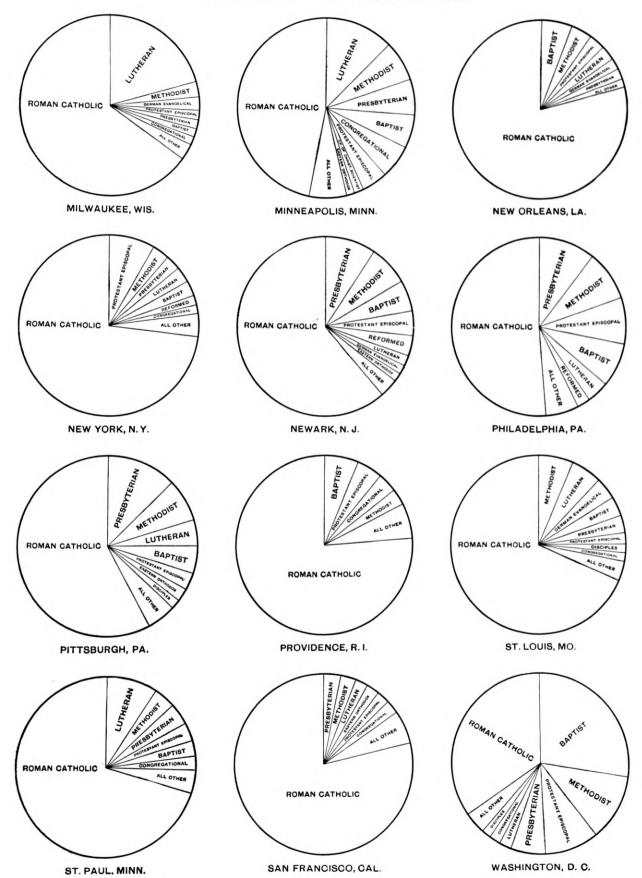
### DISTRIBUTION OF COMMUNICANTS OR MEMBERS IN EACH PRINCIPAL FAMILY OR DENOMINATION, FOR CITIES OF 25,000 INHABITANTS OR MORE IN 1900 (ARRANGED IN FOUR CLASSES), AND OUTSIDE OF CITIES: 1906

WISH CONGREGATIONS	V///////		///////////////////////////////////////	///////////////////////////////////////	40		80 //////			90
									°	1
HURCH OF CHRIST, SCIENTIST		4//////////////////////////////////////					XIIIII	//=		-
ASTERN ORTHODOX										
OMAN CATHOLIC										
ROTESTANT EPISCOPAL										
NITARIANS										
ERMAN EVANGELICAL SYNOD				////:>=						1
DEPENDENT CHURCHES										
NIVERSALIST										
ONGREGATIONALIST	,,,,,,,,,,,,,,,,,,,,,,,,,,,,,,,,,,,,,,,									
FORMED BODIES					1					
RESBYTERIAN		NIII.								
				4						
ITHERAN										
VENTIST										1
ANGELICAL			1							
THODIST										
TTER-DAY SAINTS										
PTIST									1	1
IENDS			1							1
SCIPLES	////%=									
ITED BRETHREN	////		1			1		1		T
NKERS	//8=									
RISTIANS								l		
NNONITE						I			L	
	IN	CITIES WITH	300,000 AN	D OVER	IN CI	TIES WITH 5	0,000 TO 10	0,000		OF CITIE

## DISTRIBUTION OF COMMUNICANTS OR MEMBERS, BY PRINCIPAL FAMILIES OR DENOMINATIONS, FOR 24 PRINCIPAL CITIES: 1906



## DISTRIBUTION OF COMMUNICANTS OR MEMBERS, BY PRINCIPAL FAMILIES OR DENOMINATIONS, FOR 24 PRINCIPAL CITIES: 1906-Continued



# PROPORTION OF THE POPULATION REPORTED AS PROTESTANT, ROMAN CATHOLIC, AND "ALL OTHER" CHURCH MEMBERS, AND PROPORTION NOT REPORTED AS CHURCH MEMBERS, FOR 35 PRINCIPAL CITIES IN DETAIL: 1906

WASHINGTON, D. LOUISVILLE, KY. MEMPHIS, TENN. INDIANAPOLIS, IN COLUMBUS, OHIO KANSAS CITY, MC BALTIMORE, MD. PITTSBURG, PA. DENVER, COLO. ALLEGHENY, PA. SYRACUSE. N. Y. TOLEDO, OHIO SCRANTON, PA. BOSTON, MASS. DETROIT, MICH. NEW HAVEN, COM MINNEAPOLIS, M PHILADELPHIA, F BUFFALO, N. Y. CLEVELAND, OHI MILWAUKEE, WIS PATERSON, N. J. WORCESTER, MA CINCINNATI, OHI ST. PAUL, MINN. NEWARK, N. J. ST. LOUIS, MO. PROVIDENCE, R. OMAHA, NEBR. ST. JOSEPH, MO. NEW ORLEANS, L CHICAGO, ILL. JERSEY CITY, N. NEW YORK, N. Y. FALL RIVER, MAS

	10	20	30	40	50	60	70	80	90	_
			<u>/////////////////////////////////////</u>							_
//////					///////					
11/1/1	,,,,,,,,,,,,,,,,,,,,,,,,,,,,,,,,,,,,,,,	mmm								-
111111			///////							-
										-
									1	_
										_
										_
//////										_
//////						1				-
//////			///////////////////////////////////////							-
11111										-
//////	,,,,,,,,,,,,,,,,,,,,,,,,,,,,,,,,,,,,,,,		///////	mm	mm					-
111111										-
										-
										_
//////										_
										_
										_
	///////////////////////////////////////									-
//////										-
11111		MIII		mm						-
//////			111111						1	-
//////			///////		111.88	1				_
111111						1				_
										_
										_
										_
//////										_
		//////		//////	//////					-
										-
//////										-
//////		IIIII		11111	mm					-
11111			///////						1	-
11111							1		1	_
mm									. 1	_
11111										_
11111							18			

PROTESTANT

ROMAN CATHOLIC

ALL OTHER BODIES NOT CHURCH MEMBERS