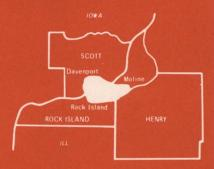
1725-55

Dayton & Montgomery Co.
Public Library

AUG1 1972

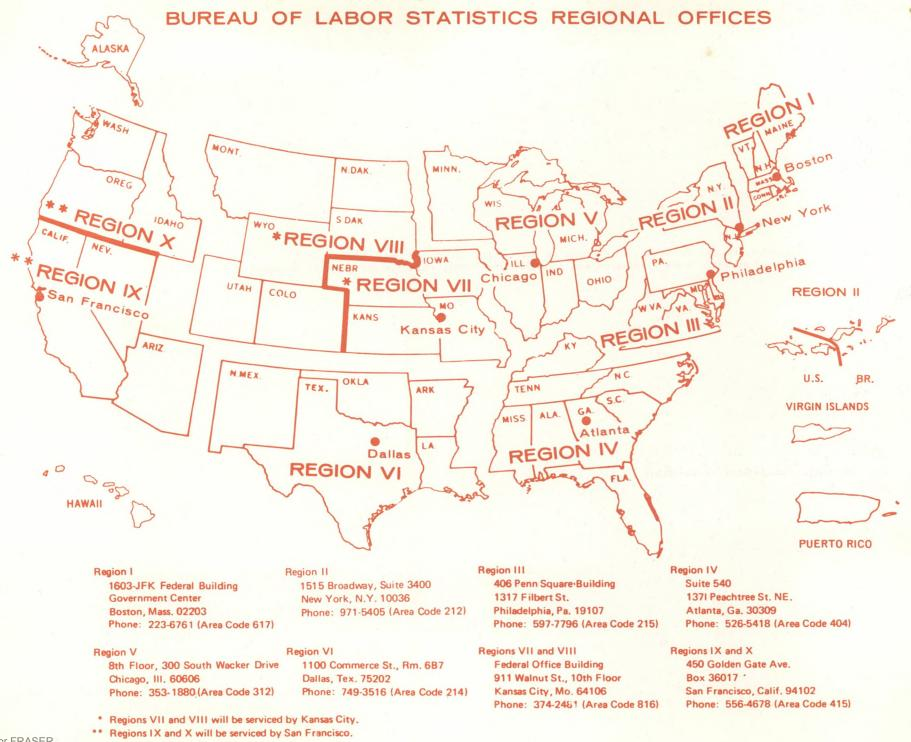
DOCUMENT COLLECTION




# AREA WAGE SURVEY

The Davenport—Rock Island—Moline, Iowa—Illinois,
Metropolitan Area, February 1972

Bulletin 1725-55



Digitized for FRASER http://fraser.stlouisfed.org/ Federal Reserve Bank of St. Louis



# The Davenport-Rock Island-Moline, Iowa-Illinois, Metropolitan Area, February 1972

#### CONTENTS

#### Page

- 1. Introduction
- 5. Wage trends for selected occupational groups

## Tables:

- 4. l. Establishments and workers within scope of survey and number studied
- 6. 2. Indexes of standard weekly salaries and straight-time hourly earnings for selected occupational groups, and percents of increase for selected periods
  - A. Occupational earnings:
- 7. A-1. Office occupations—men and women
- 9. A-2. Professional and technical occupations—men and women
- 10. A-3. Office, professional, and technical occupations-men and women combined
- 11. A-4. Maintenance and powerplant occupations
- 12. A-5. Custodial and material movement occupations
  - B. Establishment practices and supplementary wage provisions:
- 14. B-1. Minimum entrance salaries for women officeworkers
- 15. B-2. Shift differentials
- 16. B-3. Scheduled weekly hours and days
- 17. B-4. Paid holidays
- 18. B-5. Paid vacations
- 21. B-6. Health, insurance, and pension plans
- 23. Appendix. Occupational descriptions

# Preface

The Bureau of Labor Statistics program of annual occupational wage surveys in metropolitan areas is designed to provide data on occupational earnings, and establishment practices and supplementary wage provisions. It yields detailed data by selected industry division for each of the areas studied, for geographic regions, and for the United States. A major consideration in the program is the need for greater insight into (1) the movement of wages by occupational category and skill level, and (2) the structure and level of wages among areas and industry divisions.

At the end of each survey, an individual area bulletin presents the results. After completion of all individual area bulletins for a round of surveys, two summary bulletins are issued. The first brings data for each of the metropolitan areas studied into one bulletin. The second presents information which has been projected from individual metropolitan area data to relate to geographic regions and the United States.

Ninety-four areas currently are included in the program. In each area, information on occupational earnings is collected annually and on establishment practices and supplementary wage provisions biennially.

This bulletin presents results of the survey in Davenport-Rock Island-Moline, Iowa-Ill., in February 1972. The Standard Metropolitan Statistical Area, as defined by the Office of Management and Budget (formerly the Bureau of the Budget) through January 1968, consists of Scott County, Iowa; and Henry and Rock Island Counties, Ill. This study was conducted by the Bureau's regional office in Kansas City, Mo., under the general direction of Edward Chaiken, Assistant Regional Director for Operations.

## Note:

Similar tabulations are available for other areas. (See inside back cover.)

Union wage rates, indicative of prevailing pay levels in the Davenport-Rock Island-Moline area, are also available for seven selected building trades.

# Introduction

This area is 1 of 94 in which the U.S. Department of Labor's Bureau of Labor Statistics conducts surveys of occupational earnings and related benefits on an areawide basis. In this area, data were obtained by personal visits of Bureau field economists to representative establishments within six broad industry divisions: Manufacturing; transportation, communication, and other public utilities; wholesale trade; retail trade; finance, insurance, and real estate; and services. Major industry groups excluded from these studies are government operations and the construction and extractive industries. Establishments having fewer than a prescribed number of workers are omitted because they tend to furnish insufficient employment in the occupations studied to warrant inclusion. Separate tabulations are provided for each of the broad industry divisions which meet publication criteria.

These surveys are conducted on a sample basis because of the unnecessary cost involved in surveying all establishments. To obtain optimum accuracy at minimum cost, a greater proportion of large than of small establishments is studied. In combining the data, however, all establishments are given their appropriate weight. Estimates based on the establishments studied are presented, therefore, as relating to all establishments in the industry grouping and area, except for those below the minimum size studied.

## Occupations and Earnings

The occupations selected for study are common to a variety of manufacturing and nonmanufacturing industries, and are of the following types: (1) Office clerical; (2) professional and technical; (3) maintenance and powerplant; and (4) custodial and material movement. Occupational classification is based on a uniform set of job descriptions designed to take account of interestablishment variation in duties within the same job. The occupations selected for study are listed and described in the appendix. Unless otherwise indicated, the earnings data following the job titles are for all industries combined. Earnings data for some of the occupations listed and described, or for some industry divisions within occupations, are not presented in the A-series tables, because either (1) employment in the occupation is too small to provide enough data to merit presentation, or (2) there is possibility of disclosure of individual establishment data. Earnings data not shown separately for industry divisions are included in all industries combined data, where shown. Likewise, data are included in the overall classification when a subclassification of secretaries or truckdrivers is not shown or information to subclassify is not available.

Included in the 94 areas are eight studies conducted by the Bureau under contract. These areas are Binghamton, N.Y. (New York portion only); Durham, N.C.; Fort Lauderdale—Hollywood and West Palm Beach, Fla.; Huntsville, Ala.; Poughkeepsie—Kingston—Newburgh, N.Y.; Rochester, N.Y. (office occupations only); Syracuse, N.Y.; and Utica—Rome, N.Y. In addition the Bureau conducts more limited area studies in 64 areas at the request of the Employment Standards Administration of the U.S. Department of Labor.

Occupational employment and earnings data are shown for full-time workers, i.e., those hired to work a regular weekly schedule. Earnings data exclude premium pay for overtime and for work on weekends, holidays, and late shifts. Nonproduction bonuses are excluded, but cost-of-living allowances and incentive earnings are included. Where weekly hours are reported, as for office clerical occupations, reference is to the standard workweek (rounded to the nearest half hour) for which employees receive their regular straight-time salaries (exclusive of pay for overtime at regular and/or premium rates). Average weekly earnings for these occupations have been rounded to the nearest half dollar.

These surveys measure the level of occupational earnings in an area at a particular time. Comparisons of individual occupational averages over time may not reflect expected wage changes. The averages for individual jobs are affected by changes in wages and employment patterns. For example, proportions of workers employed by high- or low-wage firms may change or high-wage workers may advance to better jobs and be replaced by new workers at lower rates. Such shifts in employment could decrease an occupational average even though most establishments in an area increase wages during the year. Trends in earnings of occupational groups, shown in table 2, are better indicators of wage trends than individual jobs within the groups.

The averages presented reflect composite, areawide estimates. Industries and establishments differ in pay level and job staffing and, thus, contribute differently to the estimates for each job. The pay relationship obtainable from the averages may fail to reflect accurately the wage spread or differential maintained among jobs in individual establishments. Similarly, differences in average pay levels for men and women in any of the selected occupations should not be assumed to reflect differences in pay treatment of the sexes within individual establishments. Other possible factors which may contribute to differences in pay for men and women include: Differences in progression within established rate ranges, since only the actual rates paid incumbents are collected; and differences in specific duties performed, although the workers are classified appropriately within the same survey job description. Job descriptions used in classifying employees in these surveys are usually more generalized than those used in individual establishments and allow for minor differences among establishments in the specific duties performed.

Occupational employment estimates represent the total in all establishments within the scope of the study and not the number actually surveyed. Because of differences in occupational structure among establishments, the estimates of occupational employment obtained

from the sample of establishments studied serve only to indicate the relative importance of the jobs studied. These differences in occupational structure do not affect materially the accuracy of the earnings data.

## Establishment Practices and Supplementary Wage Provisions

Information is presented (in the B-series tables) on selected establishment practices and supplementary wage provisions as they relate to plant- and officeworkers. Data for industry divisions not presented separately are included in the estimates for "all industries." Administrative, executive, and professional employees, and construction workers who are utilized as a separate work force are excluded. "Plantworkers" include working foremen and all nonsupervisory workers (including leadmen and trainees) engaged in nonoffice functions. "Officeworkers" include working supervisors and nonsupervisory workers performing clerical or related functions. Cafeteria workers and routemen are excluded in manufacturing industries, but included in nonmanufacturing industries.

Minimum entrance salaries for women officeworkers (table B-1) relate only to the establishments visited. Because of the optimum sampling techniques used, and the probability that large establishments are more likely to have formal entrance rates for workers above the subclerical level than small establishments, the table is more representative of policies in medium and large establishments.

Shift differential data (table B-2) are limited to plantworkers in manufacturing industries. This information is presented both in terms of (1) establishment policy, 2 presented in terms of total plantworker employment, and (2) effective practice, presented in terms of workers actually employed on the specified shift at the time of the survey. In establishments having varied differentials, the amount applying to a majority was used or, if no amount applied to a majority, the classification "other" was used. In establishments in which some late-shift hours are paid at normal rates, a differential was recorded only if it applied to a majority of the shift hours.

The scheduled weekly hours and days (table B-3) of a majority of the first-shift workers in an establishment are tabulated as applying to all of the plant- or officeworkers of that establishment. Scheduled weekly hours and days are those which a majority of full-time employees were expected to work, whether they were paid for at straight-time or overtime rates.

Paid holidays; paid vacations; and health, insurance, and pension plans (tables B-4 through B-6) are treated statistically on the basis that these are applicable to all plant- or officeworkers if a

<sup>2</sup> An establishment was considered as having a policy if it met either of the following conditions: (1) Operated late shifts at the time of the survey, or (2) had formal provisions covering late shifts. An establishment was considered as having formal provisions if it (1) had operated late shifts during the 12 months prior to the survey, or (2) had provisions in written form for operating late shifts.

majority of such workers are eligible or may eventually qualify for the practices listed. Sums of individual items in tables B-2 through B-6 may not equal totals because of rounding.

Data on paid holidays (table B-4) are limited to data on holidays granted annually on a formal basis; i.e., (1) are provided for in written form, or (2) have been established by custom. Holidays ordinarily granted are included even though they may fall on a nonworkday and the worker is not granted another day off. The first part of the paid holidays table presents the number of whole and half holidays actually granted. The second part combines whole and half holidays to show total holiday time.

The summary of vacation plans (table B-5) is limited to a statistical measure of vacation provisions. It is not intended as a measure of the proportion of workers actually receiving specific benefits. Provisions of an establishment for all lengths of service were tabulated as applying to all plant- or officeworkers of the establishment, regardless of length of service. Provisions for payment on other than a time basis were converted to a time basis; for example, a payment of 2 percent of annual earnings was considered as the equivalent of 1 week's pay. Only basic plans are included. Estimates exclude vacation bonus and vacation-savings plans and those which offer "extended" or "sabbatical" benefits beyond basic plans with qualifying lengths of service. Such exclusions are typical in the steel, aluminum, and can industries.

Data on health, insurance, and pension plans (table B-6) include those plans for which the employer pays at least a part of the cost. Such plans include those underwritten by a commercial insurance company and those provided through a union fund or paid directly by the employer out of current operating funds or from a fund set aside for this purpose. An establishment was considered to have a plan if the majority of employees was eligible to be covered under the plan, even if less than a majority elected to participate because employees were required to contribute toward the cost of the plan. Legally required plans, such as workmen's compensation, social security, and railroad retirement were excluded.

Sickness and accident insurance is limited to that type of insurance under which predetermined cash payments are made directly to the insured during temporary illness or accident disability. Information is presented for all such plans to which the employer contributes. However, in New York and New Jersey, which have enacted temporary disability insurance laws which require employer contributions, plans are included only if the employer (1) contributes more than is legally required, or (2) provides the employee with benefits which exceed the requirements of the law. Tabulations of paid sick

<sup>&</sup>lt;sup>3</sup> The temporary disability laws in California and Rhode Island do not require employer contributions.

leave plans are limited to formal plans 4 which provide full pay or a proportion of the worker's pay during absence from work because of illness. Separate tabulations are presented according to (1) plans which provide full pay and no waiting period, and (2) plans which provide either partial pay or a waiting period. In addition to the presentation of the proportions of workers who are provided sickness and accident insurance or paid sick leave, an unduplicated total is shown of workers who receive either or both types of benefits.

Long-term disability plans provide payments to totally disabled employees upon the expiration of their paid sick leave and/or sickness and accident insurance, or after a predetermined period of disability (typically 6 months). Payments are made until the end of

the disability, a maximum age, or eligibility for retirement benefits. Payments may be at full or partial pay but are almost always reduced by social security, workmen's compensation, and private pension benefits payable to the disabled employee.

Major medical insurance includes those plans which are designed to protect employees in case of sickness and injury involving expenses beyond the coverage of basic hospitalization, medical, and surgical plans. Medical insurance refers to plans providing for complete or partial payment of doctors' fees. Dental insurance usually covers fillings, extractions, and X-rays. Excluded are plans which cover only oral surgery or accident damage. Plans may be underwritten by commerical insurance companies or nonprofit organizations or they may be paid for by the employer out of a fund set aside for this purpose. Tabulations of retirement pension plans are limited to those plans that provide regular payments for the remainder of the worker's life.

<sup>&</sup>lt;sup>4</sup> An establishment was considered as having a formal plan if it established at least the minimum number of days of sick leave available to each employee. Such a plan need not be written, but informal sick leave allowances, determined on an individual basis, were excluded.

Table 1. Establishments and workers within scope of survey and number studied in Davenport—Rock Island—Moline, Iowa—III., 1 by major industry division, <sup>2</sup>February 1972

	Minimum	Number of est	tablishments	- 93	Wor	kers in establishme	ents	
	employment	Sicoso sualo	(MI) 19 102		Within scop	e of study	Midselb sor	
Industry division	in establish- ments in scope	Within scope of study 3	Studied	Tot	al <sup>4</sup>	to be at law class	a upon eller	Studied
	of study	ggrav leta vi	0 20 V 0 W 1	Number	Percent	Plant	Office	Total <sup>4</sup>
All divisions	a nangangar	244	100	57,356	100	39, 122	8, 189	41,458
Manufacturing	50	107	46	37,681	66	27,000	4,510	28,738
onmanufacturing	viener sh	137	54	19,675	34	12, 122	3,679	12,720
Transportation, communication, and				Land.	the up are to prised up	posterior no months	Control of the Party of the Par	1000
other public utilities 5	50	22	11	4,961	8	2,619	897	4,114
Wholesale trade	50	24	7	2,749	5	(6)	(6)	1,335
Retail trade	50	56	19	7,836	14	(6)	(6)	4,559
Finance, insurance, and real estate	50	17	8	2,134	4	(7)	(6)	1,480
Services 8	50	18	9	1,995	3	(6)	(6)	1,232

The Davenport-Rock Island-Moline Standard Metropolitan Statistical Area, as defined by the Office of Management and Budget (formerly the Bureau of the Budget) through January 1968, consists of Scott County, Iowa; and Henry and Rock Island Counties, Ill. The "workers within scope of study" estimates shown in this table provide a reasonably accurate description of the size and composition of the labor force included in the survey. The estimates are not intended, however, to serve as a basis of comparison with other employment indexes for the area to measure employment trends or levels since (1) planning of wage surveys requires the use of establishment data compiled considerably in advance of the payroll period studied, and (2) small establishments are excluded from the scope of the survey.

<sup>2</sup> The 1967 edition of the Standard Industrial Classification Manual was used in classifying establishments by industry division.

3 Includes all establishments with total employment at or above the minimum limitation. All outlets (within the area) of companies in such industries as trade, finance, auto repair service, and motion picture theaters are considered as 1 establishment.

Includes executive, professional, and other workers excluded from the separate plant and office categories.

5 Abbreviated to "public utilities" in the A- and B-series tables. Taxicabs and services incidental to water transportation were excluded.

This industry division is represented in estimates for "all industries" and "nonmanufacturing" in the Series A tables, and for "all industries" in the Series B tables. Separate presentation of data for this division is not made for one or more of the following reasons: (1) Employment in the division is too small to provide enough data to merit separate study, (2) the sample was not designed initially to permit separate presentation, (3) response was insufficient or inadequate to permit separate presentation, and (4) there is possibility of disclosure of individual establishment data of the sample was insufficient or inadequate to permit separate presentation, and (4) there is possibility of disclosure of individual establishment data of the sample was insufficient or inadequate to permit separate presentation, and (4) there is possibility of disclosure of individual establishment data of the sample was insufficient or inadequate to permit separate presentation and (4) there is possibility of disclosure of individual establishment data of the sample was not designed in the sample was not designed in

for "all industries" in the Series B tables. Separate presentation of data for this division is not made for one or more of the reasons given in footnote 6 above.

8 Hotels and motels; laundries and other personal services; business services; automobile repair, rental, and parking; motion pictures; nonprofit membership organizations (excluding religious and charitable organizations); and engineering and architectural services.

Over three-fifths of the workers within scope of the survey in the Davenport-Rock Island-Moline area were employed in manufacturing firms. The following presents the major industry groups and specific industries as a percent of all manufacturing:

Industry groups		Specific industries	
Machinery, except		Farm machinery	35
electrical	50	Nonferrous rolling and	
Primary metal industries	16	drawing	9
Food and kindred products	12	Iron and steel foundries	7
•		Construction and related	
		machinery	6
		Meat products	6

This information is based on estimates of total employment derived from universe materials compiled prior to actual survey. Proportions in various industry divisions may differ from proportions based on the results of the survey as shown in table 1 above.

# Wage Trends for Selected Occupational Groups

Presented in table 2 are indexes and percentages of change in average salaries of office clerical workers and industrial nurses, and in average earnings of selected plantworker groups. The indexes are a measure of wages at a given time, expressed as a percent of wages during the base period. Subtracting 100 from the index yields the percentage change in wages from the base period to the date of the index. The percentages of change or increase relate to wage changes between the indicated dates. Annual rates of increase, where shown, reflect the amount of increase for 12 months when the time period between surveys was other than 12 months. These computations were based on the assumption that wages increased at a constant rate between surveys. These estimates are measures of change in averages for the area; they are not intended to measure average pay changes in the establishments in the area.

## Method of Computing

Each of the following key occupations within an occupational group was assigned a constant weight based on its proportionate employment in the occupational group:

Office clerical (men and women):	Office clerical (men and women)—	Skilled maintenance (men):
Bookkeeping-machine	Continued	Carpenters
operators, class B	Secretaries	Electricians
Clerks, accounting, classes	Stenographers, general	Machinists
A and B	Stenographers, senior	Mechanics
Clerks, file, classes	Switchboard operators, classes	Mechanics (automotive)
A, B, and C	A and B	Painters
Clerks, order	Tabulating-machine operators,	Pipefitters
Clerks, payroll	class B	Tool and die makers
Comptometer operators	Typists, classes A and B	
Keypunch operators, classes		Unskilled plant (men):
A and B	Industrial nurses (men and	Janitors, porters, and
Messengers (office boys or	women):	cleaners
girls)	Nurses, industrial (registered)	Laborers, material handling

The average (mean) earnings for each occupation were multiplied by the occupational weight, and the products for all occupations in the group were totaled. The aggregates for 2 consecutive years were related by dividing the aggregate for the later year by the aggregate for the earlier year. The resultant relative, less 100 percent, shows the percentage change. The index is the product of multiplying the base year relative (100) by the relative for the next succeeding year and continuing to multiply (compound) each year's relative by the previous year's index.

For office clerical workers and industrial nurses, the wage trends relate to regular weekly salaries for the normal workweek, exclusive of earnings for overtime. For plantworker groups, they measure changes in average straight-time hourly earnings, excluding premium pay for overtime and for work on weekends, holidays, and late shifts. The percentages are based on data for selected key occupations and include most of the numerically important jobs within each group.

## Limitations of Data

The indexes and percentages of change, as measures of change in area averages, are influenced by: (1) general salary and wage changes, (2) merit or other increases in pay received by individual workers while in the same job, and (3) changes in average wages due to changes in the labor force resulting from labor turnover, force expansions, force reductions, and changes in the proportions of workers employed by establishments with different pay levels. Changes in the labor force can cause increases or decreases in the occupational averages without actual wage changes. It is conceivable that even though all establishments in an area gave wage increases, average wages may have declined because lower-paying establishments entered the area or expanded their work forces. Similarly, wages may have remained relatively constant, yet the averages for an area may have risen considerably because higher-paying establishments entered the area.

The use of constant employment weights eliminates the effect of changes in the proportion of workers represented in each job included in the data. The percentages of change reflect only changes in average pay for straight-time hours. They are not influenced by changes in standard work schedules, as such, or by premium pay for overtime. Where necessary, data were adjusted to remove from the indexes and percentages of change any significant effect caused by changes in the scope of the survey.

Table 2. Indexes of standard weekly salaries and straight-time hourly earnings for selected occupational groups in Davenport-Rock Island-Moline, lowa-Ill., February 1971 and February 1972, and percents of change 1 for selected periods

		All in	dustries	british an	o more of	Manuf	acturing	
Period Pe	Office clerical (men and women)	Industrial nurses (men and women)	Skilled maintenance trades (men)	Unskilled plant- workers (men)	Office clerical (men and women)	Industrial nurses (men and women)	Skilled maintenance trades (men)	Unskilled plant- workers (men)
The same tage	ra una una	mod uping	I	ndexes (Octob	per 1967=100)	nom 51 s		
February 1971February 1972		137.4 142.6	127.8 137.9	127.6 134.1	125.0 128.6	137.4 142.6	128.1 138.5	126.3 134.6
		1 1 1 1		Percents o	of change 1	12505	L STOR	
October 1960 to October 1961		6.5	3.6	1.5	5.2	6.5	3.7	3.7
October 1961 to October 1962		1.4	2.7	2.6	1.4	1.4	2.6	1.8
October 1962 to October 1963		3.3	2.9	4.3	2.8	3.3	2.8	4.0
October 1963 to October 1964		25	.6	2.7	1.8	25	.5	2.4
October 1964 to October 1965		3.2	3.7	3.5	3.3	3.2	3.6	2.9
October 1965 to October 1966 October 1966 to October 1967		3.1 4.7	4.4	3.9	4.0	3.1 4.7	4.4	3.9
October 1966 to October 1967				5.0	3.3			4.1
October 1968 to October 1969		12.2	12.0 5.4	7.8 5.3	8.8 4.2	6.9	12.4 5.3	9.6 4.0
16-month increase	10.3	14.6	8.3	12.4	10.2	14.6	8.2	10.8
Annual rate of increase	7.6	10.8	6.2	9.2	7.6	10.8	6.1	8.0
February 1971 to February 1972	3.6	3.8	7.9	5.1	2.9	3.8	8.1	6.6
	March Street	who tave	2.70	( P ) 3 45115		the fire all	to the side of wa	

All changes are increases unless otherwise indicated.
 This decrease primarily reflects turnover and changes in employment rather than wage decreases.

# A. Occupational earnings

# Table A-1. Office occupations-men and women

(Average straight-time weekly hours and earnings for selected occupations studied on an area basis by industry division, Davenport-Rock Island-Moline, Iowa-Ill., February 1972)

	S. Car	08.7	021		earnings l ndard)	NII.				N	umber	r of w	orker	s rece	eiving	straig	ht-tim	e wee	kly ea	rnings	of—					
Sex, occupation, and industry division	Number of workers	Average weekly hours 1 (standard)	Mean <sup>2</sup>	Median <sup>2</sup>	Middle range <sup>2</sup>	60 and under 65	65 - 70	70	75 -	80	85	90	95	100	110	120	130	140	150	160	170	180	190	-	210	aı
MEN																										
LERKS, ACCOUNTING, CLASS A	55 50				\$ 160.00-207.00 155.00-207.50		:	:	:	:	-	82	-	1	1	-	1	3	8	2	2 -	11 9	3	21 21	2 2	
LERKS, ORDER	53	40.0	136.00	130.00	127.00-150.00	-	-	-	-	-	-0.	1	-	1	1	25	6	6	7	6	-		DHILPU	1 (U-0	-	
WOMEN	1 , SI	D.H.O.	1	21									77.1	100												
DOKKEEPING-MACHINE OPERATORS,	26	40.0	127.50	130.00	127.50-133.00	1	-	-			-			1	311	12	13	15	-	-		7 60	00	ty S	LIGHT -	
OOKKEEPING-MACHINE OPERATORS, CLASS B	43 31	39.5 39.5	90.00				:	7	2	6	3	15	3 2	3 2	4		-	-	:	:	:	:	- D	130 TO	AND	
LERKS, ACCOUNTING, CLASS A MANUFACTURING NONMANUFACTURING PUBLIC UTILITIES	149 81 68 21	40.0	154.50	157.00	124.00-167.00 132.50-182.50 116.50-152.00 142.00-172.50	:		:	:	:	4	2 2 -	2 2 -	11 1 10 3	11 1 10	15 9 6 1	20 9 11	16 2 14 4	18 15 3	18 10 8 8	10 4 6 5	8 8 -	8 8 -	6 6 -	-	
LERKS, ACCOUNTING, CLASS B MANUFACTURING NONMANUFACTURING PUBLIC UTILITIES	112	39.5	108.00 111.00 106.00 109.50	109.00	95.00-119.00	-	2 - 2 -	9 2 7	8 1 7	24 11 13 4	16 6 10 4	19 8 11 1	28 5 23 14	49 28 21 13	51 25 26 13	21 7 14 4	13 6 7 1	8 3 5 2	14 8 6	2 1 1	4 4	1 1 -	:	:	1	
ERKS, FILE, CLASS B	67 55	38.5 38.5	99.00 93.50				2	:	3	20 20	5	12	1	7 2	5	5	1	3 2	4	-	1	-	011-1 007-0	00 -0 100-0	14 700 = 2 84 API = C	
ERKS, ORDER	30	40.0	107.50	94.00	87.00-128.00	-	-	-	1	5	5	6	2	2	1	2		-	4	2	017-	13.F-R	OTA-	10 -1	#38 <b>-</b> 3	
ERKS, PAYROLL MANUFACTURING NONMANUFACTURING	92 63 29	40.0	130.00	110.00	101.50-155.00 100.00-167.50 114.00-152.50	-	:	=	1	4 3 1	12 9 3	1 1	2 2 -	17 16 1	13 5 8	5 2 3	2 2	5 4 1	5	4	1	8 4	6	1	1	
EYPUNCH OPERATORS, CLASS A MANUFACTURING NONMANUFACTURING	126	40.0	150.50	157.50	133.00-162.00 143.50-163.50 117.00-157.00	-	Ξ	Ξ	:	Ξ	Ξ	1 - 1	3	11 6 5	16 13 3	7 1 6	6 4 2	10 10	56 44 12	31 30 1	15 15	:	OM 1 = 0	220-	4872	
MANUFACTURING NONMANUFACTURING	111 41 70	40.0	106.50 104.00 108.00	110.50	89.00-118.00	-	:	3 1 2	10 4 6	5 3 2	10 3 7	8 2 6	14 4 10	9 3 6	25 14 11	7 4 3	15 3 12	2 - 2	Ξ	Ξ	1 - 1	2 - 2	01111	-		
SSENGERS (OFFICE GIRLS) MANUFACTURING NONMANUFACTURING	38 18 20	40.0	100.00 105.00 95.00	102.50	73.00-136.00	-	3 1 2	6	3 - 3	3 2 1	1 - 1	1 -	3 - 3	1 - 1	2 - 2	6 4 2	2 2	2 2 -	1	:	:	:	-	124-0	-	
CRETARIES	495 336 159 42	40.0 39.5	167.50	174.50	131.50-185.50 142.00-189.00 117.00-176.50 121.00-179.00	-	:	:	:::	2 - 2 -	3	4 4	7 5 2	32 11 21	36 20 16 6	32 20 12 4	37 24 13	32 20 12 1	26 17 9 3	43 30 13 7	69 44 25 9	88 70 18 6	33 27 6 2	21 20 1	26 24 2	

Table A-1. Office occupations-men and women-Continued

(Average straight-time weekly hours and earnings for selected occupations studied on an area basis by industry division, Davenport-Rock Island-Moline, Iowa-Ill., February 1972)

	1	y Lawre	To Take		earnings 1 ndard)					1	Numbe:	r of w	orke	rs rece	eiving	straig	ht-tin	ne wee	ekly ea	rning	s of—					
Sex, occupation, and industry division	Number of workers	Average weekly hours <sup>1</sup> (standard)	Mean 2	Median <sup>2</sup>	Middle range <sup>2</sup>	60 and under	65 -	70 - 75		-	85 - 90	90	95	100	110	120	130	140	150	-	170	180	190	200	-	an
WOMEN - CONTINUED			1	81 42	ilora o co																					
SECRETARIES - CONTINUED																										
SECRETARIES, CLASS A	21	39.5	\$ 160.50	\$ 164.50	\$ \$ \$ \$ \$ \$ \$ \$ \$ \$ \$ \$ \$ \$ \$ \$ \$ \$ \$ \$	-	-	-	-	-	-	105	-	i	-	1	2	1	1	8	8	-	-	-	-	
SECRETARIES, CLASS B MANUFACTURING NONMANUFACTURING	124 82 42	40.0	188.00	203.00	133.50-210.00 178.00-213.00 114.00-179.00	-	=	Ξ	=	=	10.4	00-	3 3	10 - 10	7 4 3	3 - 3	13 7 6	8 5 3	3	=	8 3 5	10 6 4	11 9 2	18 17 1	26 24 2	
SECRETARIES, CLASS C MANUFACTURING NONMANUFACTURING PUBLIC UTILITIES	214 147 67 21	40.0	174.00 155.50	179.50 167.50	161.50-185.50 168.00-187.50 133.50-181.00 162.50-181.00	-	=	:	:	:	:	:	3 2 1	11 2 9	7 3 4 4	3 2 1	5 1 4	10 5 5	12 9 3	28 18 10 7	45 33 12 4	65 51 14 6	22 18 4	3 3 -	:	
SECRETARIES, CLASS D MANUFACTURING NONMANUFACTURING	136 93 43	40.0	140.50	135.50	116.50-155.00 121.00-162.50 105.00-141.00	-	Ξ	Ξ	=	2 - 2	3 - 3	4 -	1 - 1	11 9 2	22 13 9	25 17 8	17 14 3	13 9 4	10 8 2	7 5 2	8 5 3	13 13		-	:	
STENOGRAPHERS, GENERAL	214 143 71 23	40.0 39.5	138.00 124.50	150.50 116.50	104.50-159.00 109.00-159.50 100.00-159.00 110.00-172.50	1	1	8 6 2	3 2 1	3	2 2 1	16 10 6	5 2 3 -	31 16 15 5	14 5 9 2	12 11 1	5 2 3 3	16 16	51 41 10	20 15 5	23 13 10 10	2 2 -	1 -	:	=	
STENOGRAPHERS, SENIOR MANUFACTURING NONMANUFACTURING	133 61 72	40.0	150.50	163.50	112.00-171.00 119.00-180.50 109.00-148.00	-	=	Ξ	Ξ	:	1 -	7 3 4	2 - 2	20 7 13	12 6 6	11 3 8	15 2 13	12 2 10	10 6 4	8 5 3	18 10 8	17 17	:	:	:	
SWITCHBOARD OPERATORS, CLASS A	16	40.0	142.00	148.00	123.00-169.00	-	-	-	-	-	2	1	-	-	-	2	-	5	1	1	3	1	-	-	-	
NONMANUFACTURING	44	1	88.00 88.00		73.00-111.50 73.00-111.50		Ξ	12	2	5	9		=	-	7	5	.:	:	-	:	:	Ξ	:	:	:	
SWITCHBOARD OPERATOR-RECEPTIONISTS- MANUFACTURING NONMANUFACTURING	97 56 41	40.0	103.50	98.50 100.00 94.00	91.50-114.00	-	7 - 7	=	3 - 3	12 6 6	6 5 1	17 12 5	6 5 1	20 14 6	19 8 11	I I	3 2 1	-	1	3	:	=	:	:	:	
TRANSCRIBING-MACHINE OPERATORS, GENERAL	42 30			100.50 104.50	88.00-115.00 96.00-117.00		:	1_	=	8	3 2	3 2	6 5	7 6	12 10	1	1		:	1		105	-			
TYPISTS, CLASS A MANUFACTURING NONMANUFACTURING	158 106 52	40.0	144.50	152.50	112.50-156.00 124.50-158.50 95.00-130.50	-	:	=	2 - 2	6	4 -	2 1 1	8 3 5	8 1 7	29 18 11	9 6 3	13 2 11	18 16 2	42 42	7	9	1 1 -	:	-	:	
TYPISTS, CLASS B MANUFACTURING NONMANUFACTURING	103 61 42	40.0	93.50		84.00-104.50	-	6 3 3	3 1 2	9 4 5	11 9 2	19 14 5	8 3 5	12 8 4	22 11 11	8 5 3	3	1 -	:	:	:	:	:	:	:	:	

# Table A-2. Professional and technical occupations-men and women

(Average straight-time weekly hours and earnings for selected occupations studied on an area basis by industry division. Davenport-Rock Island-Moline, Iowa-Ill., February 1972)

					earnings 1 ndard)						Numb	er of v	worker	s rec	eiving	straig	ht-tin	ne we	ekly ea	rning	s of—					
Sex, occupation, and industry division	Number of workers	Average weekly hours <sup>1</sup> (standard)	Mean 2	Median <sup>2</sup>	Middle range <sup>2</sup>	90 and under	100	\$ 110 - 120	120	130	140	150	160	170	180	190	200	210	-	230	240	250	260	-	-	and
MEN		50 KG	SA 12 A SUT SUT DA 14FO	18 (1.2 St.)	02,000,000	13																				
COMPUTER OPERATORS, CLASS A MANUFACTURING	33 30				\$ \$ \$ 191.00-231.00 192.00-230.50		:	:	:	1	001 NO	1	2 2	1	3 2	3	6	2 2	6 5	3	:	1 -	SULLA.	A C SEL	104-	
COMPUTER OPERATORS, CLASS B MANUFACTURINGNONMANUFACTURING	45 27 18	40.0	180.50	190.00	163.00-198.00 165.00-199.00 162.50-193.00	-	:	1 - 1	:	3 1	1	1	9 3 6	5 2 3	6 4 2	10 8 2	8 5 3	=	:	:			1	Marie S	=	-
COMPUTER PROGRAMERS, BUSINESS, CLASS A	35 26				205.00-255.00 219.50-263.00		:	-	:	114	001		21-	188	3	4 2	4 3	2 2	3 2	3	6	3	4	1	-	2 2
COMPUTER PROGRAMERS, BUSINESS, CLASS B	42 28	40.0	207.50	212.50	176.00-241.00 201.00-260.50		:	:	-		1	6	ida ida	8	2	2 2	2 2	4	4 2	3	1	2 2	7	version of	10	
COMPUTER SYSTEMS ANALYSTS, BUSINESS, CLASS B	37 34				232.50-304.00 229.00-305.50		:	:	:	101-0	1170	1130		2 2	3 3	1 1	1	1	2 2	2 2	2	2	PATE A	1	5 5	-
DRAFTSMEN, CLASS A	42 35				179.50-216.00 181.50-217.00		:	:	- A.D.	200	15 T	1080	:	11 7	8 6	1 -	6	13 13	:	:	1	2 2	-	100	-	
DRAFTSMEN. CLASS B	153 150				147.00-180.50 147.00-181.00		:	3	3	14	26 26	40 38	25 24	4	16 16	10 10	6	3	1	2 2	P-	-	-		:	:
DRAFTSMEN, CLASS C	57 43				123.00-139.50 122.50-138.50		2 2	2 2	26 20	14 11	6	2 2	1	3	:	:		-	:	-	3:	0.4	102	31.2	y 12 =	:
MOMEN		- 1 22	rionali Lipa vete	MARKET CO.	Palant Gar																					
NURSES, INDUSTRIAL (REGISTERED) MANUFACTURING	28 28				151.00-199.50 151.00-199.50		:	1	1	2 2	2 2	1	1	3	5	5	5	1	:	:	:	-	33 1(2)	200	:	-

\* Workers were distributed as follows: 6 at \$290 to \$300; 5 at \$300 to \$310; 1 at \$310 to \$320; 2 at \$320 to \$330; and 2 at \$330 to \$340.

## Table A-3. Office, professional, and technical occupations-men and women combined

(Average straight-time weekly hours and earnings for selected occupations studied on an area basis by industry division, Davenport—Rock Island—Moline, Iowa—Ill., February 1972)

		Av	erage			Ave	rage	NAME OF TAXABLE PARTY.		A	rerage
Occupation and industry division	Number of workers	Weekly hours 1 (standard)	Weekly earnings 1 (standard)	Occupation and industry division	Number of workers	Weekly hours 1 (standard)	Weekly earnings 1 (standard)	Occupation and industry division	Number of workers	Weekly hours 1 (standard)	Weeki earning (standa
OFFICE OCCUPATIONS		cos	100 31	OFFICE OCCUPATIONS - CONTINUED	00.1			OFFICE OCCUPATIONS - CONTINUED			
BOOKKEEPING-MACHINE OPERATORS.			\$	SECRETARIES - CONTINUED				TYPISTS, CLASS B	103	39.5	93.5
CLASS A	26	40.0	127.50				\$	MANUFACTURING	61	40.0	
OOKKEEPING-MACHINE OPERATORS,				SECRETARIES, CLASS A	21	39.5	160.50	NONHANOFACTORING	42	39.0	93.
CLASS B	43	39.5	90.00	SECRETARIES, CLASS B	124	39.5	174.00				1
NONMANUFACTURING	31				82		188.00	Constitution of the contract o			1
NORMANOF ACTORING		37.07	,0.00	NONMANUFACTURING	42		145.50	PROFESSIONAL AND TECHNICAL			1831
LERKS, ACCOUNTING, CLASS A	204	30.5	156.00	Homelian Advantano		18 19 25	00.111	OCCUPATIONS			13.11
MANUFACTURING	131		166.00	SECRETARIES, CLASS C	214	40.0	168.00				
			138.50	MANUFACTURING	147		174.00	ORGERT AND THE COLUMN TWO IS NOT THE OWNER.			1
NONMANUFACTURING	73		154.00	NONMANUFACTURING	67						
PUBLIC UTILITIES	23	40.0	154.00	PUBLIC UTILITIES	21	40.0	163.00	COMPUTER OPERATORS, CLASS A	33	40.0	
				LOBETC OLIFILIES	21	40.0	103.00	MANUFACTURING	30	40.0	208.
ERKS, ACCOUNTING, CLASS B	276		108.50							A GREAT	-
MANUFACTURING	117		111.00		138	39.5	134.50	COMPUTER OPERATORS, CLASS B	55		
NONMANUFACTURING	159		106.00	MANUFACTURING	95		140.00	MANUFACTURING	32	40.0	
PUBLIC UTILITIES	61	40.0	109.50	NONMANUFACTURING	43	39.0	122.50	NONMANUFACTURING	23	39.0	167.
ERKS, FILE, CLASS B	67	38.5	99.00	STENOGRAPHERS, GENERAL	221	40.0	132.00	COMPUTER PROGRAMERS,			
NONMANUFACTURING	55	38.5	93.50	MANUFACTURING	144		138.50	BUSINESS, CLASS A	41	40.0	231.
				NONMANUFACTURING	77	39.5	120.50	MANUFACTURING	30	40.0	241
LERKS, ORDER	83	40.0	126.00	PUBLIC UTILITIES	23		142.50		-		
MANUFACTURING	22							COMPUTER PROGRAMERS,	123514		1151
NONMANUFACTURING	61		135.50		133	39.5	139.50	BUSINESS, CLASS B	50	39.5	202.
Hollmanor Horonzho			-	MANUFACTURING	61		150.50	MANUFACTURING	31	40.0	
LERKS, PAYROLL	94	40.0	130.50		72		130.50	NONMANUFACTURING	19	39.0	
MANUFACTURING	64		131.00			0.310		HOMINANOI ACTORINO		37.00	200.
NONMANUFACTURING	30		128.50	SWITCHBOARD OPERATORS, CLASS A	16	40.0	142.00	COMPUTER SYSTEMS ANALYSTS,			1300
HOHHAHOI ACTORING	30	3.00		SHITTOHOUND GIENATONS, GEASS A				BUSINESS, CLASS B	37	40.0	267
EYPUNCH OPERATORS, CLASS A	157	40 0	148.00	SWITCHBOARD OPERATORS, CLASS B	44	41.0	88.00	MANUFACTURING	34	40.0	
MANUFACTURING	127		151.00	NONMANUFACTURING	44			HANDI ACTORING	34	40.0	200
	30		135.00		***	41.00	00.00	COMPLITED SYSTEMS ANALYSTS			
NONMANUFACTURING	30	39.0	133.00	SWITCHBOARD OPERATOR-RECEPTIONISTS-	97	39.5	99.50	BUSINESS, CLASS C	15	40.0	240
MOUNCH ODERATORS CLASS 8	114	30 €	108.50	MANUFACTURING	56			BUSINESS, CLASS C	10	40.0	240.
EYPUNCH OPERATORS, CLASS B				NONMANUFACTURING	41			DOLFTONEN CLASS A			
MANUFACTURING	41		104.00	NONHANDFACTORING	41	39.3	94.50	DRAFTSMEN, CLASS A	42	40.0	
NONMANUFACTURING	73	39.5	110.50	TRANSCRIPTING MACHINE COSCRATORS				MANUFACTURING	35	40.0	202
				TRANSCRIBING-MACHINE OPERATORS,							
SSENGERS (OFFICE BOYS AND GIRLS)-	46		102.00	GENERAL	42			DRAFTSMEN, CLASS B	155	40.0	
MANUFACTURING	21		107.50		30	38.5	106.00	MANUFACTURING	152	40.0	163
NONMANUFACTURING	25	38.5	97.50			100	-OUR AREA	THE SECOND CASE OF STREET STREET, SAN THE PERSON STREET, SAN THE PER	1000		1
		1		TYPISTS, CLASS A	159			DRAFTSMEN, CLASS C	58	40.0	
ECRETARIES	497		160.00		107		145.00	MANUFACTURING	44	40.0	132
MANUFACTURING	338	40.0	167.00	NONMANUFACTURING	52	38.5	109.50				
NONMANUFACTURING	159	39.5	144.50					NURSES, INDUSTRIAL (REGISTERED)	29	40.0	175.
PUBLIC UTILITIES	42		151.50				1	MANUFACTURING	29	40.0	

# Table A-4. Maintenance and powerplant occupations

(Average straight-time hourly earnings for selected occupations studied on an area basis by industry division, Davenport-Rock Island-Moline, Iowa-Ill., February 1972)

		Tane 1	Hourly ea	rmings 3	97					N	umber	of wo	rkers	recei	ving s	traigh	t-tim	e hour	ly ear	nings	of—						
Sex, occupation, and industry division	Number of workers	Mean 2	Median <sup>2</sup>	Middle range <sup>2</sup>	3.10 and under				3.50										•	\$ 4.80		5.20	5.40	\$ 5.60 -	5.80	6.00	\$ 6.
my days of a osie dous gale oals o	W. O.	130.8	MB <sub>2</sub> L is	0-6 07-6 0	3.20	3.30	3.40	3.50	3.60	3.70	3.80	3.90	.00	4.10 4	.20 4	.30	4.40	4.60	.80	5.00	5.20	5.40	5.60	5.80	6.00	6.20	ov
MEN																											
CARPENTERS, MAINTENANCE	80 77	\$ 5.02 5.03				2 -	2 2	:	2 2	:	2 2	:	:	:	7	:	4	2 2	:	6	3	34 34	:	17 17	1		
MANUFACTURING	365 341	5.42				1	:	:	:	:	:	8	:	2 2	9	4	1	-	4	2 2	41 41	22	143 143	40	80 80	2 2	
ENGINEERS, STATIONARY	64 48 16	5.14 5.41 4.32	5.54			:	:	:	:	2 2 -	2 - 2	5 - 5	:	:	4	3		1 1	950	2 - 2	:	1 1	29 29	13 13	1 1		
FIREMEN, STATIONARY BOILER	61 61	4.72				2 2	4	-	:	-	:	:	:	:	:	2 2	9	3	8	11	6	16 16	-	:	-	:	
HELPERS, MAINTENANCE TRADES	63 56	4.20				-	-	-	-	:	10 10	:	14	:	11 11	20 20	-	1	11-	:	?	2051	-	A LINE		ACRE -	
MACHINE-TOOL OPERATORS, TOOLROOM	177 177	5.21				-	-	=	=	3	-	3	:	3	-	4	4	5	5	34 34	1	18 18	89 89	1	7 7	-	
MACHINISTS, MAINTENANCE	169 167	5.12				2 2	:	=	-	11 11	3	2 2	:	3	6	-	-	2 2	*15 *15	2 2	74 74	1	35 34	-	28 28	200	
MECHANICS, AUTOMOTIVE (MAINTENANCE) MANUFACTURING NONMANUFACTURING PUBLIC UTILITIES	195 114 81 68	4.93 5.04 4.76 4.78	5.09	4.88- 5.29 4.14- 5.50	-	:	1 - 1	:	16 1 15 15	:	2 2 -	1	:		22 10 12 12	4,	2 2 -	6 4 2 -	16 5 11	3 3 -	31 31	29 26 3 3	59 22 37 37	:	ALL S	LATE OF	
MECHANICS, MAINTENANCE	437 428	5.15 5.15			6	:	:	Ξ	4	9	8	10 10	3	14 14	4	6	7 7	5	11	14	14 5	146 146	117 117	49	1	3	
MANUFACTURING	101 101	5.37 5.37			:	3	:	-	:	:	2 2	:	:	:	:	:	12-		2 2	16 16	:	8	14	46 46	8 8	2 2	
PAINTERS, MAINTENANCE	22 20	4.65				2	:	-	=	Ξ	:	-	:	:	-	:	:	1	12	:	4	:	1	1	-	W -	
PIPEFITTERS, MAINTENANCE	162 162	5.30 5.30		5.22- 5.57 5.22- 5.57	:	2 2	:	:	2 2	:	2 2	Ξ	1	:	:	:	-	-	5	2 2	12 12	72 72	37 37	23 23	:	013-1	
SHEET-METAL WORKERS, MAINTENANCE MANUFACTURING	17 17	5.50 5.50			:	:	:	:	:	:	:	:	:		-50,	1	-		:	2 2	4	2 2	- :	6	11:	10/4-1	*
TOOL AND DIE MAKERS	316 316	5.80				:	:	-	:	-	-	:	-	12	1	1	2	2 2	7	:	Or v	14	19	1	152 152		

\* Workers were distributed as follows: 2 at \$6.40 to \$6.60; and 1 at \$6.60 to \$6.80.

Table A-5. Custodial and material movement occupations

(Average straight-time hourly earnings for selected occupations studied on an area basis by industry division, Davenport-Rock Island-Moline, Iowa-Ill., February 1972)

		and the latest	Hourly ea	rmings 3								umber																
Sex, occupation, and industry division	Number of workers	Mean 2	Median <sup>2</sup>	Middle 1	range <sup>2</sup>	and under				\$ 2.00 -																	5.40	\$ 5.
				1.0.15	10 31	1.70	1.80	1.90	2.00	2.20	2.40	2.60	2.80	3.00	3.20	3.40	3.60	3.80	4.00	4.20	4.40	4.60	4.80	5.00	5.20	5.40	5.60	ov
MEN				_																								
UARDS AND WATCHMEN MANUFACTURING	163	\$ 3.99	\$ 4.42	\$ 3.18-	\$ 4.54	-	-	-	_	١.	9	4	5		29	-	4	•	2	4	18	78	10	-		-	-	
GUARDS MANUFACTURING	121	4.38	4.49	4.36-	4.56	-	-	-	-	-	-	-	-	-	5	-	4		2	4	18	78	10	-	-	-	-	
ANITORS, PORTERS, AND CLEANERS MANUFACTURINGNOMMANUFACTURING PUBLIC UTILITIES	529 354 175 38	3.61 2.51	3.87 2.34		4.16		18 4 14	11	8 2 6	18 2 16	34 13 21	30 22 8 1	21 12 9	39 35 4 1	39 20 19 5	22 13 9 6	24 11 13 11	43 38 5 5	15 11 4 4	135 127 8 4	44 44 -	:	:	:	:	:		
ABORERS, MATERIAL HANDLING MANUFACTURING NONMANUFACTURING	418	3.88	4.21 4.18 4.28	3.51-	4.28		:	3	:	32 1 31	18	14 7 7	3 2 1	8 6 2	78 78	5 3 2	11 11 -	53 51 2	13 2 11	62 59 3	222 177 45	12 12	:	en :	15	90 2 88	2 2 -	
RDER FILLERS	186 93		4.21			:	:	1	-	1	-	10	3	-	- 3	42 42	9	15	6	-	90 22	10-	1.7		Ξ	-	-	
ACKERS, SHIPPING	115 114		4.43	4.19-			=	Ξ	-	1 -	Ξ	Ξ	Ξ	-	-	24 24	: :	1	1:2	3	8	78 78	:		Ξ	-	:	
ECEIVING CLERKS	79 25 54	3.63	3.57	3.27-	4.16		:	=	:	=	6	3	=	Ξ	Ė	21 5 16	11 7 4	1 1	6	10 7 3	15 15	3	2 - 2	Ξ	Ξ	:	:	
HIPPING CLERKS MANUFACTURING NONMANUFACTURING	35	4.00	3.88		4.39		:	:	:	=	:	Ξ	Ξ	=	7 1 6	3	13 6 7	4	7 7 -	4	3 2 1	2 2	5 3 2	1	2 - 2	1	1	
HIPPING AND RECEIVING CLERKS MANUFACTURING	37 28						:	=	:	=	=	2	1 -	-	7	5	:	10	3 2	4	:	4	:	=	1_	:	:	
RUCKDRIVERS		4.16	4.48	3.65- 4.32-	4.56	8	:	:	:	=	20 20	:	:	:	3 2 1	36 28 8	16 5 11	13 7 6	7 4 3 -	9 4 5 3	151 8 143	73 71 2	14 14 -	:	35 35 35	:	160 160 160	
TRUCKDRIVERS, LIGHT (UNDER 1-1/2 TONS) MANUFACTURING	52 19					8 -	:	:	:	=	20	:	:	:	1 -	8 8	4	:	HO.	1		10 10	:	M -	-	:	-	
TRUCKDRIVERS, MEDIUM (1-1/2 TO AND INCLUDING 4 TONS) MANUFACTURING NONMANUFACTURING	35 20 15	3.63	3.53	3.37-	3.78	-	Ξ	:	=	=	:	:	:	:	:	9 8 1	11 4 7	5 5	07 08	4 1 3	=	2 2	:	:	2 - 2	:	:	
TRUCKDRIVERS, HEAVY (OVER 4 TONS, TRAILER TYPE)	273 36	4.08	4.44	3.29-	4.73	-	:	:	:	=	:	:	:	:	2 2	10	:	2 2	3 - 3	4 2 2	127	6 6	14 14	:	33 - 33	:	72 - 72	
RUCKERS, POWER (FORKLIFT)				3.98-			:	2 2	:	2 2	2 2	2 2	2 2	:	30 30	72 72	42 40	7	100 100	141 136	58 18	480 478	3	1	6	1	2 2	

# Table A-5. Custodial and material movement occupations—Continued

(Average straight-time hourly earnings for selected occupations studied on an area basis by industry division, Davenport-Rock Island-Moline, Iowa-Ill., February 1972)

			Hourly ea	rmings 3						Nu	mber	of wo	rkers	receiv	ring st	raigh	t-time	hour	ly ear	nings	of—						
Sex, occupation, and industry division	Number				1.60	\$ 1.70	1.80	\$ 1.90	\$ 2.00	2.20	2.40	\$ 2.60	\$ 2.80	\$ 3.00	\$ 3.20	\$ 3.40	3.60 3	.80	\$ 4.00	\$ 4.20	\$ 4.40	\$ 4.60	4.80	5.00	5.20	5.40	5.6
ierrenen laburto h	workers	Mean 2	Median <sup>2</sup>	Middle range 2	and under	-		-	-	-		-	-	-		-	-	-	-	-	-	-	-	-	-	-	and
permitta tugana 100	APPLICATION OF	mis t			1.70	1.80	1.90	2.00	2.20	2.40	2.60	2.80	3.00	3.20	3.40	3.60	3.80 4	.00	4.20	4.40	4.60	4.80	5.00	5.20	5.40	5.60	ove
ente l'escale appendinche a				10.79																							
MEN - CONTINUED		1:2 3:105		20/21/20/91				_																			
RUCKERS, POWER (OTHER THAN FORKLIFT) MANUFACTURING	48 43	\$ 4.44 4.50	\$ 4.35 4.36	\$ 4.32- 4.39 4.33- 4.39	:	:	:	=	:	:	:	:	:	:	-	:	:	7 2	:	34 34	3	:	1 1		i i	-	
WOMEN		45																									
MANUFACTURING	133 61 72	2.62 3.11 2.21	2.39 2.99 2.25	1.99- 2.98 2.31- 4.12 1.79- 2.67	10	9 -	10 1 9	5	1	34 21 13	:	21 2 19	13 6 7	8	:	1	3	:	18 18	:	:	:		1982			
							11.5			-7		1	3														

# B. Establishment practices and supplementary wage provisions

# Table B-1. Minimum entrance salaries for women officeworkers

(Distribution of establishments studied in all industries and in industry divisions by minimum entrance salary for selected categories of inexperienced women officeworkers, Davenport-Rock Island-Moline, Iowa-Ill., February 1972)

		Inexp	erienced typ	pists		100000000000000000000000000000000000000	Other inexper	rienced cleri	cal workers 5	
	( 00,1 00.E	Manufact	turing	Nonmanufa	cturing		Manufac	turing	Nonmanufa	acturing
Minimum weekly straight-time salary 4	All industries	Based	on standard	weekly hours 6	of—	All	Based	on standard	weekly hours 6	of—
	industries	All schedules	40	All schedules	40	industries	All schedules	40	All schedules	40
	-					Perf estat	200		1 1 10 10	
Establishments studied	100	46	xxx	54	xxx	100	46	xxx	54	xxx
tablishments having a specified minimum	26	18	18	8	5	38	22	22	16	10
\$62.50 and under \$65.00			-	20.	20.01	2	72.5	1 1-2-12	2	1
\$ 65.00 and under \$ 67.50		-	-	-	-	D. 1 - 12 - 1	1215 14		-	_
\$ 67.50 and under \$ 70.00	2	2	2	. 9	6 -01	3	3	3		-
\$ 70.00 and under \$ 72.50	1		-	1	-	3	1	1	2	1
\$ 72.50 and under \$ 75.00	2		_	2	1	2		_	2	1
\$ 75.00 and under \$ 77.50			_	and the land of the land of		3		-	3	i
\$ 77.50 and under \$ 80.00	3	3	3			3	3	3		
\$ 80.00 and under \$ 82.50		1 1	3			3	2	2	ids" o bee to a	1
\$ 82.50 and under \$ 85.00					_			_		
\$ 85.00 and under \$ 87.50		1 - 1		2	ī	2			2	1
\$ 87.50 and under \$ 90.00		1 7 1	- 7			1	1	1	-	
\$ 90.00 and under \$ 92.50	1	1 ; 1	;			3	2	2	1 7 1	
		1 ; 1	;	1 7		3	1 1	1	1	
\$ 92.50 and under \$ 95.00		1 1	1	1	1	1	1	1	-	-
\$ 95.00 and under \$ 97.50	-	-	-	- 1	-				- 1	-
\$ 97,50 and under \$ 100,00	2	2	2	-	-	1	1	1	- 1	
\$ 100,00 and under \$ 105.00	2	1	1	1	1	3	1	1	2	2
\$ 105.00 and under \$ 110.00	-	-	-	-	-	-	- 1	-	- 1	-
\$ 110.00 and under \$ 115.00	-	- 1	-	-	-	-	-	-	- 1	-
\$ 115.00 and under \$ 120.00	1	1 1	1	-	-	1	1	1	- 1	-
\$ 120.00 and under \$ 125.00	-	-	-	-	-	-	-	-	- 1	-
\$ 125.00 and under \$ 130.00	-	- 1	-	-	-	-	-	-	- 1	
\$ 130.00 and under \$ 135.00	5	4	4	1	1	5	4	4	1	1
\$ 135.00 and over	2	2	2	-	-	2	2	2	- 1	
tablishments having no specified minimum	24	6	ххх	18	xxx	37	16	xxx	21	XXX
tablishments which did not employ workers										
n this category	50	22	xxx	28	xxx	25	8	xxx	17	xxx
	3					1	-			

# Table B-2. Shift differentials

(Late-shift pay provisions for manufacturing plantworkers by type and amount of pay differential, Davenport-Rock Island-Moline, Iowa-Ill., February 1972)

	Percent of manufacturing plantworkers—							
Late-shift pay provision	In establishments for lat	having provisions 7 e shifts	Actually working on late shifts					
	Second shift	Third or other shift	Second shift	Third or othe shift				
Total	94.6	92.0	17.4	5.7				
No pay differential for work on late shift	1.0	1.0	0.4	0.1				
Pay differential for work on late shift	93.5	91.0	17.0	5.6				
Type and amount of differential:		30						
Uniform cents (per hour)	74.9	71.0	14.2	5.1				
6 cents	2.0		.1					
9 cents	.3	2.0		1				
10 cents	18.6	8.2	2.9	.1				
11 cents	3.4	1.1	.4					
12 cents	12.8	3.0	2.1	(8)				
14 cents	6.8	10.5	1.7	.7				
15 cents	2.9	10.5	.3	2.4				
17 cents		4.5	-	.1				
18 cents	-	2.5	-	.7				
20 cents	3.3	2.9	.3	.1				
22 <sup>1</sup> / <sub>4</sub> cents	17.6	-	4.5	-				
25 cents	6.2	8.2	1.6	.6				
31 <sup>4</sup> / <sub>5</sub> cents		17.6	-	.6				
35 cents	1.0	-	.2	-				
Uniform percentage	18.6	18.6	2.8	.5				
4 percent	.7	-	.1					
6 percent	16.7	17.4	2.6	.5				
8 percent	1.2	1.2	.1	-				
Other formal pay differential	-	1.4	-	-				

# Table B-3. Scheduled weekly hours and days

(Percent distribution of plantworkers and officeworkers in all industries and in industry divisions by scheduled weekly hours of first-shift workers, Davenport-Rock Island-Moline, Iowa-Ill., February 1972)

		Plantworkers	the state of the s	Officeworkers			
Weekly hours and days	All industries	Manufacturing	Public utilities	All industries	Manufacturing	Public utilitie	
	- Live of	Texts					
All workers	100	100	100	100	100	100	
hours—5 days	1	_	_	_	-	_	
hours-5 days	1	-	1.20.	1	- Panel -	-	
hours-5 days		-	-	(9)	-	-	
1/2 hours—5 days		-		l li	3	-	
hours-5 days		_	Heli a - Level	3	Mcanadal Property	_	
1/2 hours—5 days	1	2	-	-		<u>-</u>	
3/4 hours—5 days	1	2	7 87 27 1 20	The sinker was a	President and	<u>-</u>	
hours-5 days	87	92	94	85	97	100	
ver 40 and under 45 hours		-	-	(9)	(9)	_	
5 days		-	-		-	-	
5½ days	`1	-	7.00	(9)	(9)	-	
6 days	(9)	-	_	-	-	-	
hours		1	ma -	(9)	e Man -	-	
5 days		1			# 1011 ·	_	
5 <sup>1</sup> / <sub>2</sub> days	(9)	2	0.301 -	and the second second	Acces 6	_	
6 days				(9)	the transfer of the transfer o	_	
51/2 hours	1		6	La constante e la constante	126	-	
5 days		2.00			Tono 11	-	
5 <sup>1</sup> / <sub>2</sub> days	(9)	2007	6		une	<u>-</u>	
71/2 hours—51/2 days	(9)	(9)	-		100	_	
hours-6 days	1	-11			targ of	_	
hours-61/2 days		3	F-1 -		1687 05	-	
			9,21	- Carrier of the same of the s	1 1 1 1 1 1 1 1 1 1 1 1 1 1 1 1 1 1 1 1		
	2		101		1.100 63		

# Table B-4. Paid holidays

(Percent distribution of plantworkers and officeworkers in all industries and in industry divisions by number of paid holidays provided annually, Davenport-Rock Island-Moline, Iowa-Ill., February 1972)

a taken one selico		Plantworkers	120716 - 2015 1	Officeworkers			
Item garage and a second	All industries	Manufacturing	Public utilities	All industries	Manufacturing	Public utilities	
All workers	100	100	100	100	100	100	
Vorkers in establishments providing					219 12 700	a w bodest	
paid holidays Vorkers in establishments providing	97	100	100	96	100	100	
no paid holidays	3	Tel.	ān).	4	The second secon	aleppin sell	
Number of days		0.01	The state of the s		- pro-1	trough and the trans	
holiday	1	_	,	(9)	again story at	sameblets of the	
holiday plus 5 half days	1	2	-	2	3	Secretary and so say that a	
holidaysholidays	10	2	7	13	- 3	-	
holidays plus 1 or 2 half days	1	1	20	(9)	(9)	pay to mooma	
holidays	12	3	6	8	7	4	
holidays	14	12	58	13	3	34	
holidays plus 2 half days	-	-	-	1	2	-	
holidays	30	39	29	34	43	55	
holidays plus 1 half day	- 11	-		3	-	Control of the last of the las	
holidays plus 2 half days	1	1		•	-	leaw 5 askm +nc 1 v	
0 holidays	12	17		9	17		
l holidays	1	1	-	1	2	-	
2 holidays	14	20	-	9	16	TARY L TARLA-	
3 holidays plus 1 half day	-	-		(9)	-	-	
5 holidays	1	1	4 to 1	2	3		
Total holiday time 10						Marian San San San San San San San San San S	
5 days	1	1		2	3	NOW 2 CHARLE WAY	
31/2 days or more	1	1	1 - 1 - 1 - 1 - 1 - 1 - 1 - 1 - 1 - 1 -	2	3	_	
2 days or more	15	21	-	11	19	William S. TAS	
l days or more	15	22	HE -	12	21	-	
0 days or more	28	41	41	22	38		
1/2 days or more	28	41	-33	25	38	Cash X rabgo Said Cy-	
days or more	58	79	29	60	83	55	
days or more	72	91	87	73	86	90	
days or more	83	95	93	81	94	94	
1/2 days or more	84	96	93	81	94	94	
days or more	94	98	100	94	97	100	
days or more	95	98	100	95	97	100	
1/2 days or more	96	100	100	95	100	100	
day or more	97	100	100	96	100	100	
900		9 9 9	To It				
					Lawrence and the second	NEW YORK TODAY TO BE STORED	

# Table B-5. Paid vacations

(Percent distribution of plantworkers and officeworkers in all industries and in industry divisions by vacation pay provisions, Davenport-Rock Island-Moline, Iowa-Ill., February 1972)

	125	Plantworkers	Professional Con-	Officeworkers			
Vacation policy	All industries	Manufacturing	Public utilities	All industries	Manufacturing	Public utilities	
All workers	100	100	100	100	. 100	100	
Method of payment					portione at	singaliogica ( a s.	
orkers in establishments providing					to street en	e delidale :	
oaid vacations	100	100	100	100	100	100	
Length-of-time payment	- 76	67	100	95	91	100	
Percentage payment	. 24	33	-	5	9	-	
orkers in establishments providing oo paid vacations		-		<u>-</u>		as the fire	
Amount of vacation pay 11			991921				
			Ε				
After 6 months of service						- Library	
der l week	21	27	18	8	1	28	
weeker 1 and under 2 weeks	- 5 - 6	4 5	14	42 14	51 21	7	
veeks		-	-12	2	3		
After 1 year of service			ôs.			fed to the	
week	- 60	53	80	23	11	92	
ver 1 and under 2 weeks		19		1	10 819	and the state of the	
weekser 2 and under 3 weeks	20	21	20	63	68 21	8	
weeks	4	6 .		(9)	(9)		
After 2 years of service							
week	. 36	40	48	2	3	1074 - 1 TV	
ver 1 and under 2 weeks		26	-	1	(9)	4	
weeks ver 2 and under 3 weeks		27	52	84 13	75 21	96	
weeks	4	6	-	(9)	(9)		
After 3 years of service				au au			
week	. 6	6	-	(9)	(9)	The state of the s	
ver 1 and under 2 weeks	21	29		(%)	(%)	1-1-1-10	
weeksver 2 and under 3 weeks	12	41 17	100	75 <sup>°</sup> 8	56 14	100	
weeksver 3 and under 4 weeks	. <u>5</u>	7		5 13	8 21		
After 4 years of service					WEST OF THE SIX	1. 2 Sec 100	
week	. 5	5	_	(9)	(9)		
ver 1 and under 2 weeks		29	-	(9)	(9)	The same of the sa	
weeks	57	42	100	75	56	100	
ver 2 and under 3 weeks	12	17	•	8 5	14 8	•	
weeks	5 -	7		13	21	principal interest	
er Jana under 7 weeks							

Table B-5. Paid vacations—Continued

(Percent distribution of plantworkers and officeworkers in all industries and in industry divisions by vacation pay provisions, Davenport-Rock Island-Moline, Iowa-Ill., February 1972)

The second of th		Plantworkers	North Control of Contr	Officeworkers			
Vacation policy	All industries	Manufacturing	Public utilities	All industries	Manufacturing	Public utilities	
Amount of vacation pay 11—Continued					noupimoD11 (a)		
After 5 years of service					pourter 1		
weekver 1 and under 2 weeks	1 2	(9)	5 12	(°) (°) 69	( <sup>9</sup> )		
weeksver 2 and under 3 weeks	63 16	50 22	100	5	47 9	100	
weeksever 3 and under 4 weekse	17	25	10 39 - 6 11	13 13	23 21	and author to we the	
After 10 years of service							
weekweeks	1 15	(°) 7	-	(°) 19	(°) 10	-	
wer 2 and under 3 weeksweeks	5 66	7 68	94	3 57	5 49	92	
weeksweeks	12	17	-	8	15	The same of the Bush	
ver 4 and under 5 weeks	~	-		(°) 13	(°) 21	sees Francisco	
After 12 years of service			81	- 1			
weeks	10	(°) 4		(°) 15	(°) 6	8	
veeks	2 73	3 74	100	1 63	( <sup>9</sup> ) 58	92	
ver 3 and under 4 weeks	13 (°)	18 1		8 (°) 13	15 (°) 21		
ever 4 and under 5 weeks		-	-	13	21	ersen I merke	
After 15 years of service							
weeks	1 4	(*)	: 1	(°) 6	(9)	8	
over 2 and under 3 weeksweeks	1 53	1 43	- 88	63	48	85	
ver 3 and under 4 weeksweeks	18 22	25 31	12	7 11	13 18	7	
ver 4 and under 5 weeks		12	-	13	21		
After 20 years of service					ipidet to		
weekweeks	1 4	(*)	The Residence of	(°) 3	(°)	-	
weekswer 2 and under 3 weeksweeks	1 13	1 12	- 7	22	- 9	-	
weekswer 3 and under 4 weeksweeks	2 57	1 54	93	54	53	87	
weeksweeksweeks	12	18 13	-	9	17	-	
ver 5 and under 6 weeks	-	-	-	13	21		

# Table B-5. Paid vacations—Continued

(Percent distribution of plantworkers and officeworkers in all industries and in industry divisions by vacation pay provisions, Davenport-Rock Island-Moline, Iowa-Ill., February 1972)

Vacation policy		Plantworkers	N MARKET STATES	Officeworkers			
	All industries	Manufacturing	Public utilities	All industries	Manufacturing	Public utilities	
Amount of vacation policy 11—Continued					Francisco 2 - 21	an mains	
After 25 years of service							
After 25 years of service		1 400					
week	1	(9)	- 20	(9)	(9)	-	
weeks	3	-	-	2	1	8	
Over 2 and under 3 weeks	1	1	-				
weeks	8	3	2	15	2	2	
Over 3 and under 4 weeks	2	1		-	-		
weeks	58	59	64	53	54	42	
Over 4 and under 5 weeks	12	18	24	(°)	- 22	10	
weeks Over 5 and under 6 weeks	14	17	34	17 13	22 21	46	
After 30 years of service			Carrier Carrier				
week	1	(9)	-	(9)	(9)	-	
weeks	3	`-'	- 6	2	1	8	
Over 2 and under 3 weeks	1	1	-	-1 - 11 -	-	_	
weeks	8	3	2	15	2	2	
Over 3 and under 4 weeks	2	_1		The last terms of the last ter		-	
weeks	58	59	64	53	54	42	
Over 4 and under 5 weeks	12 14	18		18	22	-	
weeks Over 5 and under 6 weeks	14	17	34	18	22	48	
weeks	2 1	-	1 2 2	( <sup>9</sup> )	(9)	to the second	
Maximum vacation available		851	120	is the			
week	1	(9)		(9)	(9)		
weeks	3	\ <u>-</u> '	-	2	1	8	
Over 2 and under 3 weeks	1	1	-	-	-	-	
weeks	8	3	2	15	2	2	
Over 3 and under 4 weeks	2	1	-			The Party Ca. 2015	
weeks	58	59	64	53	54	43	
Over 4 and under 5 weeks	12	18	-			-	
weeks	14	17	34	17	22	48	
Over 5 and under 6 weeks	N			13	21	-	
Over 6 weeks			25	(9)	(-)	Author a real base	
VET 0 WEEKS				( )	-	-	

# Table B-6. Health, insurance, and pension plans

(Percent of plantworkers and officeworkers in all industries and in industry divisions employed in establishments providing health, insurance, or pension benefits, Davenport-Rock Island-Moline, Iowa-Ill., February 1972)

Type of benefit and financing 12		Plantworkers		Officeworkers			
	All industries	Manufacturing	Public utilities	All industries	Manufacturing	Public utilities	
than the rate shows. The reads	d dwic - by the	the rate shown,	receive more than	bayer is saegalq	me edi lo lisa	ghates position	
All workers	100	100	100	100	100	100	
uitoreta rollakine asa itoli sekislis		doors (sarris) on	drest recorded a	deligation vilence	t or Statut Lotral		
Workers in establishments providing at least 1 of the benefits shown below	99	99	100	99	99	100	
Life insuranceNoncontributory plans	94	96 85	94 92	97 80	99 85	100	
Accidental death and dismemberment insurance	74	78	76	69	80	72	
Noncontributory plans	58	66	74 64	56 85	68	69	
named and applying to hall took a	de allegrava colt	handelmos mas sinus	ents with a set of	to the towns that I	as limit to embring	dimen in a	
Sickness and accident insurance	80 67	95 86	ab 11al 17 val 11	43 37	68	omi avab 7	
waiting period)	12	9 0 7	29	53	47 139/11/8	61	
waiting period)	10	8	18	6	At any town of the	29	
Long-term disability insurance	22 17 98	26 25 99	94	39 32 98	56 46 99	7 7 100	
Noncontributory plans	76 98	88 99	92 94 92	76 98	90	98 100	
Noncontributory plans	76 96 75	88 99 87	92 94 92	76 96 75	90 99 90	98 100 98	
Major medical insurance  Noncontributory plans	74 55	73 59	94 92	85 63	82 68	100	
Dental insuranceNoncontributory plans	21 18	19 19	17 17	9 8	15 15	e spanswolls w	
Retirement pensionNoncontributory plans	83 80	92 91	60 55	85 76	93 90	82 79	

## **Footnotes**

All of these standard footnotes may not apply to this bulletin.

1 Standard hours reflect the workweek for which employees receive their regular straight-time salaries (exclusive of pay for overtime at regular and/or premium rates), and the earnings correspond to these weekly hours.

The mean is computed for each job by totaling the earnings of all workers and dividing by the number of workers. The median designates position—half of the employees surveyed receive more than the rate shown; half receive less than the rate shown. The middle range is defined by 2 rates of pay; a fourth of the workers earn less than the lower of these rates and a fourth earn more than the higher rate.

Excludes premium pay for overtime and for work on weekends, holidays, and late shifts.

These salaries relate to formally established minimum starting (hiring) regular straight-time salaries that are paid for standard workweeks.

5 Excludes workers in subclerical jobs such as messenger.

6 Data are presented for all standard workweeks combined, and for the most common standard workweeks reported.

7 Includes all plantworkers in establishments currently operating late shifts, and establishments whose formal provisions cover late shifts, even though the establishments were not currently operating late shifts.

Less than 0.05 percent.

9 Less than 0.5 percent.

All combinations of full and half days that add to the same amount are combined; for example, the proportion of workers receiving a total of 9 days includes those with 9 full days and no half days, 8 full days and 2 half days, 7 full days and 4 half days, and so on. Proportions then were cumulated.

Includes payments other than "length of time," such as percentage of annual earnings or flat-sum payments, converted to an equivalent time basis; for example, a payment of 2 percent of annual earnings was considered as 1 week's pay. Periods of service were chosen arbitrarily and do not necessarily reflect the individual provisions for progression. For example, the changes in proportions indicated at 10 years' service include changes in provisions occurring between 5 and 10 years. Estimates are cumulative. Thus, the proportion eligible for 3 weeks' pay or more after 10 years includes those eligible for 3 weeks' pay or more after fewer years of service.

Estimates listed after type of benefit are for all plans for which at least a part of the cost is borne by the employer. "Noncontributory plans" include only those plans financed entirely by the employer. Excluded are legally required plans, such as workmen's compensation, social

security, and railroad retirement.

13 Unduplicated total of workers receiving sick leave or sickness and accident insurance shown separately below. Sick leave plans are limited to those which definitely establish at least the minimum number of days' pay that can be expected by each employee. Informal sick leave allowances determined on an individual basis are excluded.

## Appendix. Occupational Descriptions

The primary purpose of preparing job descriptions for the Bureau's wage surveys is to assist its field staff in classifying into appropriate occupations workers who are employed under a variety of payroll titles and different work arrangements from establishment to establishment and from area to area. This permits the grouping of occupational wage rates representing comparable job content. Because of this emphasis on interestablishment and interarea comparability of occupational content, the Bureau's job descriptions may differ significantly from those in use in individual establishments or those prepared for other purposes. In applying these job descriptions, the Bureau's field economists are instructed to exclude working supervisors; apprentices; learners; beginners; trainees; and handicapped, part-time, temporary, and probationary workers.

## OFFICE

#### BILLER, MACHINE

Prepares statements, bills, and invoices on a machine other than an ordinary or electromatic typewriter. May also keep records as to billings or shipping charges or perform other clerical work incidental to billing operations. For wage study purposes, billers, machine, are classified by type of machine, as follows:

Biller, machine (billing machine). Uses a special billing machine (combination typing and adding machine) to prepare bills and invoices from customers' purchase orders, internally prepared orders, shipping memorandums, etc. Usually involves application of predetermined discounts and shipping charges and entry of necessary extensions, which may or may not be computed on the billing machine, and totals which are automatically accumulated by machine. The operation usually involves a large number of carbon copies of the bill being prepared and is often done on a fanfold machine.

Biller, machine (bookkeeping machine). Uses a bookkeeping machine (with or without a typewriter keyboard) to prepare customers' bills as part of the accounts receivable operation. Generally involves the simultaneous entry of figures on customers' ledger record. The machine automatically accumulates figures on a number of vertical columns and computes and usually prints automatically the debit or credit balances. Does not involve a knowledge of bookkeeping. Works from uniform and standard types of sales and credit slips.

#### BOOKKEEPING-MACHINE OPERATOR

Operates a bookkeeping machine (with or without a typewriter keyboard) to keep a record of business transactions.

Class A. Keeps a set of records requiring a knowledge of and experience in basic bookkeeping principles, and familiarity with the structure of the particular accounting system used. Determines proper records and distribution of debit and credit items to be used in each phase of the work. May prepare consolidated reports, balance sheets, and other records by hand.

Class B. Keeps a record of one or more phases or sections of a set of records usually requiring little knowledge of basic bookkeeping. Phases or sections include accounts payable, payroll, customers' accounts (not including a simple type of billing described under biller, machine), cost distribution, expense distribution, inventory control, etc. May check or assist in preparation of trial balances and prepare control sheets for the accounting department.

## CLERK, ACCOUNTING

Performs one or more accounting clerical tasks such as posting to registers and ledgers; reconciling bank accounts; verifying the internal consistency, completeness, and mathematical accuracy of accounting documents; assigning prescribed accounting distribution codes; examining and verifying for clerical accuracy various types of reports, lists, calculations, posting, etc.; or preparing simple or assisting in preparing more complicated journal vouchers. May work in either a manual or automated accounting system.

The work requires a knowledge of clerical methods and office practices and procedures which relates to the clerical processing and recording of transactions and accounting information. With experience, the worker typically becomes familiar with the bookkeeping and accounting terms and procedures used in the assigned work, but is not required to have a knowledge of the formal principles of bookkeeping and accounting.

#### CLERK, ACCOUNTING-Continued

Positions are classified into levels on the basis of the following definitions.

Class A. Under general supervision, performs accounting clerical operations which require the application of experience and judgment, for example, clerically processing complicated or nonrepetitive accounting transactions, selecting among a substantial variety of prescribed accounting codes and classifications, or tracing transactions through previous accounting actions to determine source of discrepancies. May be assisted by one or more class B accounting clerks.

Class B. Under close supervision, following detailed instructions and standardized procedures, performs one or more routine accounting clerical operations, such as posting to ledgers, cards, or worksheets where identification of items and locations of postings are clearly indicated; checking accuracy and completeness of standardized and repetitive records or accounting documents; and coding documents using a few prescribed accounting codes.

#### CLERK, FILE

Files, classifies, and retrieves material in an established filing system. May perform clerical and manual tasks required to maintain files. Positions are classified into levels on the basis of the following definitions.

Class A. Classifies and indexes file material such as correspondence, reports, technical documents, etc., in an established filing system containing a number of varied subject matter files. May also file this material. May keep records of various types in conjunction with the files. May lead a small group of lower level file clerks.

Class B. Sorts, codes, and files unclassified material by simple (subject matter) headings or partly classified material by finer subheadings. Prepares simple related index and cross-reference aids. As requested, locates clearly identified material in files and forwards material. May perform related clerical tasks required to maintain and service files.

Class C. Performs routine filing of material that has already been classified or which is easily classified in a simple serial classification system (e.g., alphabetical, chronological, or numerical). As requested, locates readily available material in files and forwards material; and may fill out withdrawal charge. May perform simple clerical and manual tasks required to maintain and service files.

## CLERK, ORDER

Receives customers' orders for material or merchandise by mail, phone, or personally. Duties involve any combination of the following: Quoting prices to customers; making out an order sheet listing the items to make up the order; checking prices and quantities of items on order sheet; and distributing order sheets to respective departments to be filled. May check with credit department to determine credit rating of customer, acknowledge receipt of orders from customers, follow up orders to see that they have been filled, keep file of orders received, and check shipping invoices with original orders.

#### CLERK, PAYROLL

Computes wages of company employees and enters the necessary data on the payroll sheets. Duties involve: Calculating workers' earnings based on time or production records; and posting calculated data on payroll sheet, showing information such as worker's name, working days, time, rate, deductions for insurance, and total wages due. May make out paychecks and assist paymaster in making up and distributing pay envelopes. May use a calculating machine.

NOTE: The Bureau has discontinued collecting data for oilers and plumbers.

#### COMPTOMETER OPERATOR

Primary duty is to operate a Comptometer to perform mathematical computations. This job is not to be confused with that of statistical or other type of clerk, which may involve frequent use of a Comptometer but, in which, use of this machine is incidental to performance of other duties.

#### KEYPUNCH OPERATOR

Operates a keypunch machine to record or verify alphabetic and/or numeric data on tabulating cards or on tape.

Positions are classified into levels on the basis of the following definitions.

Class A. Work requires the application of experience and judgment in selecting procedures to be followed and in searching for, interpreting, selecting, or coding items to be keypunched from a variety of source documents. On occasion may also perform some routine keypunch work. May train inexperienced keypunch operators.

Class B. Work is routine and repetitive. Under close supervision or following specific procedures or instructions, works from various standardized source documents which have been coded, and follows specified procedures which have been prescribed in detail and require little or no selecting, coding, or interpreting of data to be recorded. Refers to supervisor problems arising from erroneous items or codes or missing information.

#### MESSENGER (Office Boy or Girl)

Performs various routine duties such as running errands, operating minor office machines such as sealers or mailers, opening and distributing mail, and other minor clerical work. Exclude positions that require operation of a motor vehicle as a significant duty.

#### SECRETARY

Assigned as personal secretary, normally to one individual. Maintains a close and highly responsive relationship to the day-to-day work of the supervisor. Works fairly independently receiving a minimum of detailed supervision and guidance. Performs varied clerical and secretarial duties, usually including most of the following:

a. Receives telephone calls, personal callers, and incoming mail, answers routine inquiries, and routes technical inquiries to the proper persons;

b. Establishes, maintains, and revises the supervisor's files;

c. Maintains the supervisor's calendar and makes appointments as instructed;

d. Relays messages from supervisor to subordinates;

 Reviews correspondence, memorandums, and reports prepared by others for the supervisor's signature to assure procedural and typographic accuracy;

f. Performs stenographic and typing work.

May also perform other clerical and secretarial tasks of comparable nature and difficulty. The work typically requires knowledge of office routine and understanding of the organization, programs, and procedures related to the work of the supervisor.

#### Exclusions

Not all positions that are titled "secretary" possess the above characteristics. Examples of positions which are excluded from the definition are as follows:

a. Positions which do not meet the "personal" secretary concept described above;

b. Stenographers not fully trained in secretarial type duties;

c. Stenographers serving as office assistants to a group of professional, technical, or managerial persons;

d. Secretary positions in which the duties are either substantially more routine or substantially more complex and responsible than those characterized in the definition;

 e. Assistant type positions which involve more difficult or more responsible technical, administrative, supervisory, or specialized clerical duties which are not typical of secretarial work.

#### SECRETARY-Continued

NOTE: The term "corporate officer," used in the level definitions following, refers to those officials who have a significant corporate-wide policymaking role with regard to major company activities. The title "vice president," though normally indicative of this role, does not in all cases identify such positions. Vice presidents whose primary responsibility is to act personally on individual cases or transactions (e.g., approve or deny individual loan or credit actions; administer individual trust accounts; directly supervise a clerical staff) are not considered to be "corporate officers" for purposes of applying the following level definitions.

#### Class A

1. Secretary to the chairman of the board or president of a company that employs, in all, over 100 but fewer than 5,000 persons; or

2. Secretary to a corporate officer (other than the chairman of the board or president) of a company that employs, in all, over 5,000 but fewer than 25,000 persons; or

3. Secretary to the head, immediately below the corporate officer level, of a major segment or subsidiary of a company that employs, in all, over 25,000 persons.

#### Class E

1. Secretary to the chairman of the board or president of a company that employs, in all, fewer than 100 persons; or

2. Secretary to a corporate officer (other than the chairman of the board or president) of a company that employs, in all, over 100 but fewer than 5,000 persons; or

3. Secretary to the head, immediately below the officer level, over either a major corporate-wide functional activity (e.g., marketing, research, operations, industrial relations, etc.) or a major geographic or organizational segment (e.g., a regional headquarters; a major division) of a company that employs, in all, over 5,000 but fewer than 25,000 employees: or

4. Secretary to the head of an individual plant, factory, etc. (or other equivalent level of official) that employs, in all, over 5,000 persons; or

5. Secretary to the head of a large and important organizational segment (e.g., a middle management supervisor of an organizational segment often involving as many as several hundred persons) or a company that employs, in all, over 25,000 persons.

#### Class C

1. Secretary to an executive or managerial person whose responsibility is not equivalent to one of the specific level situations in the definition for class B, but whose organizational unit normally numbers at least several dozen employees and is usually divided into organizational segments which are often, in turn, further subdivided. In some companies, this level includes a wide range of organizational echelons; in others, only one or two; or

2. Secretary to the head of an individual plant, factory, etc. (or other equivalent level of official) that employs, in all, fewer than 5,000 persons.

#### Class D

1. Secretary to the supervisor or head of a small organizational unit (e.g., fewer than about 25 or 30 persons); or

2. Secretary to a nonsupervisory staff specialist, professional employee, administrative officer, or assistant, skilled technician or expert. (NOTE: Many companies assign stenographers, rather than secretaries as described above, to this level of supervisory or nonsupervisory worker.)

#### STENOGRAPHER

Primary duty is to take dictation using shorthand, and to transcribe the dictation. May also type from written copy. May operate from a stenographic pool. May occasionally transcribe from voice recordings (if primary duty is transcribing from recordings, see Transcribing-Machine Operator, General).

NOTE: This job is distinguished from that of a secretary in that a secretary normally works in a confidential relationship with only one manager or executive and performs more responsible and discretionary tasks as described in the secretary job definition.

#### Stenographer, General

Dictation involves a normal routine vocabulary. May maintain files, keep simple records, or perform other relatively routine clerical tasks.

#### STENOGRAPHER-Continued

#### Stenographer, Senior

Dictation involves a varied technical or specialized vocabulary such as in legal briefs or reports on scientific research. May also set up and maintain files, keep records, etc.

#### OR

Performs stenographic duties requiring significantly greater independence and responsibility than stenographer, general, as evidenced by the following: Work requires a high degree of stenographic speed and accuracy; a thorough working knowledge of general business and office procedure; and of the specific business operations, organization, policies, procedures, files, workflow, etc. Uses this knowledge in performing stenographic duties and responsible clerical tasks such as maintaining followup files; assembling material for reports, memorandums, and letters; composing simple letters from general instructions; reading and routing incoming mail; and answering routine questions, etc.

#### SWITCHBOARD OPERATOR

Class A. Operates a single- or multiple-position telephone switchboard handling incoming, outgoing, intraplant or office calls. Performs full telephone information service or handles complex calls, such as conference, collect, overseas, or similar calls, either in addition to doing routine work as described for switchboard operator, class B, or as a full-time assignment. ("Full" telephone information service occurs when the establishment has varied functions that are not readily understandable for telephone information purposes, e.g., because of overlapping or interrelated functions, and consequently present frequent problems as to which extensions are appropriate for calls.)

Class B. Operates a single- or multiple-position telephone switchboard handling incoming, outgoing, intraplant or office calls. May handle routine long distance calls and record tolls. May perform limited telephone information service. ("Limited" telephone information service occurs if the functions of the establishment serviced are readily understandable for telephone information purposes, or if the requests are routine, e.g., giving extension numbers when specific names are furnished, or if complex calls are referred to another operator.)

These classifications do not include switchboard operators in telephone companies who assist customers in placing calls.

#### SWITCHBOARD OPERATOR-RECEPTIONIST

In addition to performing duties of operator on a single-position or monitor-type switchboard, acts as receptionist and may also type or perform routine clerical work as part of regular duties. This typing or clerical work may take the major part of this worker's time while at switchboard.

### TABULATING-MACHINE OPERATOR (Electric Accounting Machine Operator)

Operates one or a variety of machines such as the tabulator, calculator, collator, interpreter, sorter, reproducing punch, etc. Excluded from this definition are working supervisors. Also excluded are operators of electronic digital computers, even though they may also operate EAM equipment.

#### TABULATING-MACHINE OPERATOR (Electric Accounting Machine Operator)—Continued

## Positions are classified into levels on the basis of the following definitions.

Class A. Performs complete reporting and tabulating assignments including devising difficult control panel wiring under general supervision. Assignments typically involve a variety of long and complex reports which often are irregular or nonrecurring, requiring some planning of the nature and sequencing of operations, and the use of a variety of machines. Is typically involved in training new operators in machine operations or training lower level operators in wiring from diagrams and in the operating sequences of long and complex reports. Does not include positions in which wiring responsibility is limited to selection and insertion of prewired boards.

Class B. Performs work according to established procedures and under specific instructions. Assignments typically involve complete but routine and recurring reports or parts of larger and more complex reports. Operates more difficult tabulating or electrical accounting machines such as the tabulator and calculator, in addition to the simpler machines used by class C operators. May be required to do some wiring from diagrams. May train new employees in basic machine operations.

Class C. Under specific instructions, operates simple tabulating or electrical accounting machines such as the sorter, interpreter, reproducing punch, collator, etc. Assignments typically involve portions of a work unit, for example, individual sorting or collating runs, or repetitive operations. May perform simple wiring from diagrams, and do some filing work.

#### TRANSCRIBING-MACHINE OPERATOR, GENERAL

Primary duty is to transcribe dictation involving a normal routine vocabulary from transcribing-machine records. May also type from written copy and do simple clerical work. Workers transcribing dictation involving a varied technical or specialized vocabulary such as legal briefs or reports on scientific research are not included. A worker who takes dictation in shorthand or by Stenotype or similar machine is classified as a stenographer.

#### TYPIST

Uses a typewriter to make copies of various materials or to make out bills after calculations have been made by another person. May include typing of stencils, mats, or similar materials for use in duplicating processes. May do clerical work involving little special training, such as keeping simple records, filing records and reports, or sorting and distributing incoming mail.

Class A. Performs one or more of the following: Typing material in final form when it involves combining material from several sources; or responsibility for correct spelling, syllabication, punctuation, etc., of technical or unusual words or foreign language material; or planning layout and typing of complicated statistical tables to maintain uniformity and balance in spacing. May type routine form letters, varying details to suit circumstances.

Class B. Performs one or more of the following: Copy typing from rough or clear drafts; or routine typing of forms, insurance policies, etc.; or setting up simple standard tabulations; or copying more complex tables already set up and spaced properly.

## PROFESSIONAL AND TECHNICAL

#### COMPUTER OPERATOR

Monitors and operates the control console of a digital computer to process data according to operating instructions, usually prepared by a programer. Work includes most of the following: Studies instructions to determine equipment setup and operations; loads equipment with required items (tape reels, cards, etc.); switches necessary auxiliary equipment into circuit, and starts and operates computer; makes adjustments to computer to correct operating problems and meet special conditions; reviews errors made during operation and determines cause or refers problem to supervisor or programer; and maintains operating records. May test and assist in correcting program.

For wage study purposes, computer operators are classified as follows:

Class A. Operates independently, or under only general direction, a computer running programs with most of the following characteristics: New programs are frequently tested and introduced; scheduling requirements are of critical importance to minimize downtime; the programs are of complex design so that identification of error source often requires a working knowledge of the total program, and alternate programs may not be available. May give direction and guidance to lower level operators.

Class B. Operates independently, or under only general direction, a computer running programs with most of the following characteristics: Most of the programs are established production runs, typically run on a regularly recurring basis; there is little or no testing

#### COMPUTER OPERATOR-Continued

of new programs required; alternate programs are provided in case original program needs major change or cannot be corrected within a reasonable time. In common error situations, diagnoses cause and takes corrective action. This usually involves applying previously programed corrective steps, or using standard correction techniques.

#### OF

Operates under direct supervision a computer running programs or segments of programs with the characteristics described for class A. May assist a higher level operator by independently performing less difficult tasks assigned, and performing difficult tasks following detailed instructions and with frequent review of operations performed,

Class C. Works on routine programs under close supervision. Is expected to develop working knowledge of the computer equipment used and ability to detect problems involved in running routine programs. Usually has received some formal training in computer operation. May assist higher level operator on complex programs.

#### COMPUTER PROGRAMER, BUSINESS

Converts statements of business problems, typically prepared by a systems analyst, into a sequence of detailed instructions which are required to solve the problems by automatic data processing equipment. Working from charts or diagrams, the programer develops the precise instructions which, when entered into the computer system in coded language, cause the manipulation

#### COMPUTER PROGRAMER, BUSINESS-Continued

of data to achieve desired results. Work involves most of the following: Applies knowledge of computer capabilities, mathematics, logic employed by computers, and particular subject matter involved to analyze charts and diagrams of the problem to be programed; develops sequence of program steps; writes detailed flow charts to show order in which data will be processed; converts these charts to coded instructions for machine to follow; tests and corrects programs; prepares instructions for operating personnel during production run; analyzes, reviews, and alters programs to increase operating efficiency or adapt to new requirements; maintains records of program development and revisions. (NOTE: Workers performing both systems analysis and programing should be classified as systems analysis if this is the skill used to determine their pay.)

Does not include employees primarily responsible for the management or supervision of other electronic data processing employees, or programers primarily concerned with scientific and/or engineering problems.

For wage study purposes, programers are classified as follows:

Class A. Works independently or under only general direction on complex problems which require competence in all phases of programing concepts and practices. Working from diagrams and charts which identify the nature of desired results, major processing steps to be accomplished, and the relationships between various steps of the problem solving routine; plans the full range of programing actions needed to efficiently utilize the computer system in achieving desired end products.

At this level, programing is difficult because computer equipment must be organized to produce several interrelated but diverse products from numerous and diverse data elements. A wide variety and extensive number of internal processing actions must occur. This requires such actions as development of common operations which can be reused, establishment of linkage points between operations, adjustments to data when program requirements exceed computer storage capacity, and substantial manipulation and resequencing of data elements to form a highly integrated program.

May provide functional direction to lower level programers who are assigned to assist.

Class B. Works independently or under only general direction on relatively simple programs, or on simple segments of complex programs. Programs (or segments) usually process information to produce data in two or three varied sequences or formats. Reports and listings are produced by refining, adapting, arraying, or making minor additions to or deletions from input data which are readily available. While numerous records may be processed, the data have been refined in prior actions so that the accuracy and sequencing of data can be tested by using a few routine checks. Typically, the program deals with routine record-keeping type operations.

OR

Works on complex programs (as described for class A) under close direction of a higher level programer or supervisor. May assist higher level programer by independently performing less difficult tasks assigned, and performing more difficult tasks under fairly close direction.

May guide or instruct lower level programers.

Class C. Makes practical applications of programing practices and concepts usually learned in formal training courses. Assignments are designed to develop competence in the application of standard procedures to routine problems. Receives close supervision on new aspects of assignments; and work is reviewed to verify its accuracy and conformance with required procedures.

#### COMPUTER SYSTEMS ANALYST, BUSINESS

Analyzes business problems to formulate procedures for solving them by use of electronic data processing equipment. Develops a complete description of all specifications needed to enable programers to prepare required digital computer programs. Work involves most of the following: Analyzes subject-matter operations to be automated and identifies conditions and criteria required to achieve satisfactory results; specifies number and types of records, files, and documents to be used; outlines actions to be performed by personnel and computers in sufficient detail for presentation to management and for programing (typically this involves preparation of work and data flow charts); coordinates the development of test problems and participates in trial runs of new and revised systems; and recommends equipment changes to obtain more effective overall operations. (NOTE: Workers performing both systems analysts and programing should be classified as systems analysts if this is the skill used to determine their pay.)

Does not include employees primarily responsible for the management or supervision of other electronic data processing employees, or systems analysts primarily concerned with scientific or engineering problems.

For wage study purposes, systems analysts are classified as follows:

Class A. Works independently or under only general direction on complex problems involving all phases of systems analysis. Problems are complex because of diverse sources of input data and multiple-use requirements of output data. (For example, develops an integrated production scheduling, inventory control, cost analysis, and sales analysis record in which

#### COMPUTER SYSTEMS ANALYST, BUSINESS-Continued

every item of each type is automatically processed through the full system of records and appropriate followup actions are initiated by the computer.) Confers with persons concerned to determine the data processing problems and advises subject-matter personnel on the implications of new or revised systems of data processing operations. Makes recommendations, if needed, for approval of major systems installations or changes and for obtaining equipment.

May provide functional direction to lower level systems analysts who are assigned to assist.

Class B. Works independently or under only general direction on problems that are relatively uncomplicated to analyze, plan, program, and operate. Problems are of limited complexity because sources of input data are homogeneous and the output data are closely related. (For example, develops systems for maintaining depositor accounts in a bank, maintaining accounts receivable in a retail establishment, or maintaining inventory accounts in a manufacturing or wholesale establishment.) Confers with persons concerned to determine the data processing problems and advises subject-matter personnel on the implications of the data processing systems to be applied.

OF

Works on a segment of a complex data processing scheme or system, as described for class A. Works independently on routine assignments and receives instruction and guidance on complex assignments. Work is reviewed for accuracy of judgment, compliance with instructions, and to insure proper alinement with the overall system.

Class C. Works under immediate supervision, carrying out analyses as assigned, usually of a single activity. Assignments are designed to develop and expand practical experience in the application of procedures and skills required for systems analysis work. For example, may assist a higher level systems analyst by preparing the detailed specifications required by programers from information developed by the higher level analyst.

#### DRAFTSMAN

Class A. Plans the graphic presentation of complex items having distinctive design features that differ significantly from established drafting precedents. Works in close support with the design originator, and may recommend minor design changes. Analyzes the effect of each change on the details of form, function, and positional relationships of components and parts. Works with a minimum of supervisory assistance. Completed work is reviewed by design originator for consistency with prior engineering determinations. May either prepare drawings, or direct their preparation by lower level draftsmen.

Class B. Performs nonroutine and complex drafting assignments that require the application of most of the standardized drawing techniques regularly used. Duties typically involve such work as: Prepares working drawings of subassemblies with irregular shapes, multiple functions, and precise positional relationships between components; prepares architectural drawings for construction of a building including detail drawings of foundations, wall sections, floor plans, and roof. Uses accepted formulas and manuals in making necessary computations to determine quantities of materials to be used, load capacities, strengths, stresses, etc. Receives initial instructions, requirements, and advice from supervisor. Completed work is checked for technical adequacy.

Class C. Prepares detail drawings of single units or parts for engineering, construction, manufacturing, or repair purposes. Types of drawings prepared include isometric projections (depicting three dimensions in accurate scale) and sectional views to clarify positioning of components and convey needed information. Consolidates details from a number of sources and adjusts or transposes scale as required. Suggested methods of approach, applicable precedents, and advice on source materials are given with initial assignments. Instructions are less complete when assignments recur. Work may be spot-checked during progress.

#### DRAFTSMAN-TRACER

Copies plans and drawings prepared by others by placing tracing cloth or paper over drawings and tracing with pen or pencil. (Does not include tracing limited to plans primarily consisting of straight lines and a large scale not requiring close delineation.)

#### AND/OR

Prepares simple or repetitive drawings of easily visualized items. Work is closely supervised during progress.

#### ELECTRONIC TECHNICIAN

Works on various types of electronic equipment or systems by performing one or more of the following operations: Modifying, installing, repairing, and overhauling. These operations require the performance of most or all of the following tasks: Assembling, testing, adjusting, calibrating, tuning, and alining.

Work is nonrepetitive and requires a knowledge of the theory and practice of electronics pertaining to the use of general and specialized electronic test equipment; trouble analysis; and the operation, relationship, and alinement of electronic systems, subsystems, and circuits having a variety of component parts.

#### ELECTRONIC TECHNICIAN-Continued

Electronic equipment or systems worked on typically include one or more of the following: Ground, vehicle, or airborne radio communications systems, relay systems, navigation aids; airborne or ground radar systems; radio and television transmitting or recording systems; electronic computers; missile and spacecraft guidance and control systems; industrial and medical measuring, indicating and controlling devices; etc.

(Exclude production assemblers and testers, craftsmen, draftsmen, designers, engineers, and repairmen of such standard electronic equipment as office machines, radio and television receiving sets.)

## NURSE, INDUSTRIAL (Registered)

A registered nurse who gives nursing service under general medical direction to ill or injured employees or other persons who become ill or suffer an accident on the premises of a factory or other establishment. Duties involve a combination of the following: Giving first aid to the ill or injured; attending to subsequent dressing of employees' injuries; keeping records of patients treated; preparing accident reports for compensation or other purposes; assisting in physical examinations and health evaluations of applicants and employees; and planning and carrying out programs involving health education, accident prevention, evaluation of plant environment, or other activities affecting the health, welfare, and safety of all personnel. Nursing supervisors or head nurses in establishments employing more than one nurse are excluded.

## MAINTENANCE AND POWERPLANT

#### CARPENTER, MAINTENANCE

Performs the carpentry duties necessary to construct and maintain in good repair building woodwork and equipment such as bins, cribs, counters, benches, partitions, doors, floors, stairs, casings, and trim made of wood in an establishment. Work involves <u>most of the following</u>: Planning and laying out of work from blueprints, drawings, models, or verbal instructions; using a variety of carpenter's handtools, portable power tools, and standard measuring instruments; making standard shop computations relating to dimensions of work; and selecting materials necessary for the work. In general, the work of the maintenance carpenter requires rounded training and experience usually acquired through a formal apprenticeship or equivalent training and experience

#### ELECTRICIAN, MAINTENANCE

Performs a variety of electrical trade functions such as the installation, maintenance, or repair of equipment for the generation, distribution, or utilization of electric energy in an establishment. Work involves most of the following: Installing or repairing any of a variety of electrical equipment such as generators, transformers, switchboards, controllers, circuit breakers, motors, heating units, conduit systems, or other transmission equipment; working from blueprints, drawnings, layouts, or other specifications; locating and diagnosing trouble in the electrical system or equipment; working standard computations relating to load requirements of wiring or electrical equipment; and using a variety of electrician's handtools and measuring and testing instruments. In general, the work of the maintenance electrician requires rounded training and experience usually acquired through a formal apprenticeship or equivalent training and experience.

#### ENGINEER, STATIONARY

Operates and maintains and may also supervise the operation of stationary engines and equipment (mechanical or electrical) to supply the establishment in which employed with power, heat, refrigeration, or air-conditioning. Work involves: Operating and maintaining equipment such as steam engines, air compressors, generators, motors, turbines, ventilating and refrigerating equipment, steam boilers and boiler-fed water pumps; making equipment repairs; and keeping a record of operation of machinery, temperature, and fuel consumption. May also supervise these operations. Head or chief engineers in establishments employing more than one engineer are excluded.

#### FIREMAN, STATIONARY BOILER

Fires stationary boilers to furnish the establishment in which employed with heat, power, or steam. Feeds fuels to fire by hand or operates a mechanical stoker, gas, or oil burner; and checks water and safety valves. May clean, oil, or assist in repairing boilerroom equipment.

#### HELPER, MAINTENANCE TRADES

Assists one or more workers in the skilled maintenance trades, by performing specific or general duties of lesser skill, such as keeping a worker supplied with materials and tools; cleaning working area, machine, and equipment; assisting journeyman by holding materials or tools; and performing other unskilled tasks as directed by journeyman. The kind of work the helper is permitted to perform varies from trade to trade: In some trades the helper is confined to supplying, lifting, and holding materials and tools, and cleaning working areas; and in others he is permitted to perform specialized machine operations, or parts of a trade that are also performed by workers on a full-time basis.

#### MACHINE-TOOL OPERATOR, TOOLROOM

Specializes in the operation of one or more types of machine tools, such as jig borers, cylindrical or surface grinders, engine lathes, or milling machines, in the construction of machine-shop tools, gages, jigs, fixtures, or dies. Work involves most of the following: Planning and performing difficult machining operations; processing items requiring complicated setups or a high degree of accuracy; using a variety of precision measuring instruments; selecting feeds, speeds, tooling, and operation sequence; and making necessary adjustments during operation to achieve requisite tolerances or dimensions. May be required to recognize when tools need dressing, to dress tools, and to select proper coolants and cutting and lubricating oils. For cross-industry wage study purposes, machine-tool operators, toolroom, in tool and die jobbing shops are excluded from this classification.

#### MACHINIST, MAINTENANCE

Produces replacement parts and new parts in making repairs of metal parts of mechanical equipment operated in an establishment. Work involves most of the following: Interpreting written instructions and specifications; planning and laying out of work; using a variety of machinist's handtools and precision measuring instruments; setting up and operating standard machine tools; shaping of metal parts to close tolerances; making standard shop computations relating to dimensions of work, tooling, feeds, and speeds of machining; knowledge of the working properties of the common metals; selecting standard materials, parts, and equipment required for his work; and fitting and assembling parts into mechanical equipment. In general, the machinist's work normally requires a rounded training in machine-shop practice usually acquired through a formal apprenticeship or equivalent training and experience.

#### MECHANIC, AUTOMOTIVE (Maintenance)

Repairs automobiles, buses, motortrucks, and tractors of an establishment. Work involves most of the following: Examining automotive equipment to diagnose source of trouble; disassembling equipment and performing repairs that involve the use of such handtools as wrenches, gages, drills, or specialized equipment in disassembling or fitting parts; replacing broken or defective parts from stock; grinding and adjusting valves; reassembling and installing the various assemblies in the vehicle and making necessary adjustments; and alining wheels, adjusting brakes and lights, or tightening body bolts. In general, the work of the automotive mechanic requires rounded training and experience usually acquired through a formal apprenticeship or equivalent training and experience.

This classification does not include mechanics who repair customers' vehicles in automobile repair shops.

#### MECHANIC, MAINTENANCE

Repairs machinery or mechanical equipment of an establishment. Work involves most of the following: Examining machines and mechanical equipment to diagnose source of trouble; dismantling or partly dismantling machines and performing repairs that mainly involve the use of handtools in scraping and fitting parts; replacing broken or defective parts with items obtained from stock; ordering the production of a replacement part by a machine shop or sending of the machine to a machine shop for major repairs; preparing written specifications for major repairs or for the production of parts ordered from machine shop; reassembling machines; and making all necessary adjustments for operation. In general, the work of a maintenance mechanic requires rounded training and experience usually acquired through a formal apprenticeship or equivalent training and experience. Excluded from this classification are workers whose primary duties involve setting up or adjusting machines.

## MILLWRIGHT

Installs new machines or heavy equipment, and dismantles and installs machines or heavy equipment when changes in the plant layout are required. Work involves most of the following: Planning and laying out of the work; interpreting blueprints or other specifications; using a variety of handtools and rigging; making standard shop computations relating to stresses, strength of materials, and centers of gravity; alining and balancing of equipment; selecting standard tools, equipment, and parts to be used; and installing and maintaining in good order power transmission equipment such as drives and speed reducers. In general, the millwright's work normally requires a rounded training and experience in the trade acquired through a formal apprenticeship or equivalent training and experience.

#### PAINTER, MAINTENANCE

Paints and redecorates walls, woodwork, and fixtures of an establishment. Work <u>involves</u> the <u>following</u>: Knowledge of surface peculiarities and types of paint required for different applications; preparing surface for painting by removing old finish or by placing putty or filler in nail

## PAINTER, MAINTENANCE-Continued

holes and interstices; and applying paint with spray gun or brush. May mix colors, oils, white lead, and other paint ingredients to obtain proper color or consistency. In general, the work of the maintenance painter requires rounded training and experience usually acquired through a formal apprenticeship or equivalent training and experience.

#### PIPEFITTER, MAINTENANCE

Installs or repairs water, steam, gas, or other types of pipe and pipefittings in an establishment. Work involves most of the following: Laying out of work and measuring to locate position of pipe from drawings or other written specifications; cutting various sizes of pipe to correct lengths with chisel and hammer or oxyacetylene torch or pipe-cutting machines; threading pipe with stocks and dies; bending pipe by hand-driven or power-driven machines; assembling pipe with couplings and fastening pipe to hangers; making standard shop computations relating to pressures, flow, and size of pipe required; and making standard tests to determine whether finished pipes meet specifications. In general, the work of the maintenance pipefitter requires rounded training and experience usually acquired through a formal apprenticeship or equivalent training and experience. Workers primarily engaged in installing and repairing building sanitation or heating systems are excluded.

#### SHEET-METAL WORKER, MAINTENANCE

Fabricates, installs, and maintains in good repair the sheet-metal equipment and fixtures (such as machine guards, grease pans, shelves, lockers, tanks, ventilators, chutes, ducts, metal roofing) of an establishment. Work involves most of the following: Planning and laying out all types of sheet-metal maintenance work from blueprints, models, or other specifications; setting

#### SHEET-METAL WORKER, MAINTENANCE-Continued

up and operating all available types of sheet-metal working machines; using a variety of handtools in cutting, bending, forming, shaping, fitting, and assembling; and installing sheet-metal articles as required. In general, the work of the maintenance sheet-metal worker requires rounded training and experience usually acquired through a formal apprenticeship or equivalent training and experience.

#### TOOL AND DIE MAKER

(Die maker; jig maker; tool maker; fixture maker; gage maker)

Constructs and repairs machine-shop tools, gages, jigs, fixtures or dies for forgings, punching, and other metal-forming work. Work involves most of the following: Planning and laying out of work from models, blueprints, drawings, or other oral and written specifications; using a variety of tool and die maker's handtools and precision measuring instruments; understanding of the working properties of common metals and alloys; setting up and operating of machine tools and related equipment; making necessary shop computations relating to dimensions of work, speeds, feeds, and tooling of machines; heat-treating of metal parts during fabrication as well as of finished tools and dies to achieve required qualities; working to close tolerances; fitting and assembling of parts to prescribed tolerances and allowances; and selecting appropriate materials, tools, and processes. In general, the tool and die maker's work requires a rounded training in machine-shop and toolroom practice usually acquired through a formal apprenticeship or equivalent training and experience.

For cross-industry wage study purposes, tool and die makers in tool and die jobbing shops are excluded from this classification.

## **CUSTODIAL AND MATERIAL MOVEMENT**

#### GUARD AND WATCHMAN

Guard. Performs routine police duties, either at fixed post or on tour, maintaining order, using arms or force where necessary. Includes gatemen who are stationed at gate and check on identity of employees and other persons entering.

Watchman. Makes rounds of premises periodically in protecting property against fire, theft, and illegal entry.

#### JANITOR, PORTER, OR CLEANER

#### (Sweeper: charwoman; janitress)

Cleans and keeps in an orderly condition factory working areas and washrooms, or premises of an office, apartment house, or commercial or other establishment. Duties involve a combination of the following: Sweeping, mopping or scrubbing, and polishing floors; removing chips, trash, and other refuse; dusting equipment, furniture, or fixtures; polishing metal fixtures or trimmings; providing supplies and minor maintenance services; and cleaning lavatories, showers, and restrooms. Workers who specialize in window washing are excluded.

#### LABORER, MATERIAL HANDLING

(Loader and unloader; handler and stacker; shelver; trucker; stockman or stock helper; warehouseman or warehouse helper)

A worker employed in a warehouse, manufacturing plant, store, or other establishment whose duties involve one or more of the following: Loading and unloading various materials and merchandise on or from freight cars, trucks, or other transporting devices; unpacking, shelving, or placing materials or merchandise in proper storage location; and transporting materials or merchandise by handtruck, car, or wheelbarrow. Longshoremen, who load and unload ships are excluded.

#### ORDER FILLER

(Order picker; stock selector; warehouse stockman)

Fills shipping or transfer orders for finished goods from stored merchandise in accordance with specifications on sales slips, customers' orders, or other instructions. May, in addition to filling orders and indicating items filled or omitted, keep records of outgoing orders, requisition additional stock or report short supplies to supervisor, and perform other related duties.

#### PACKER, SHIPPING

Prepares finished products for shipment or storage by placing them in shipping containers, the specific operations performed being dependent upon the type, size, and number of units to be packed, the type of container employed, and method of shipment. Work requires the placing of items in shipping containers and may involve one or more of the following: Knowledge of various items of stock in order to verify content; selection of appropriate type

#### PACKER, SHIPPING-Continued

and size of container; inserting enclosures in container; using excelsior or other material to prevent breakage or damage; closing and sealing container; and applying labels or entering identifying data on container. Packers who also make wooden boxes or crates are excluded.

## SHIPPING AND RECEIVING CLERK

Prepares merchandise for shipment, or receives and is responsible for incoming shipments of merchandise or other materials. Shipping work involves: A knowledge of shipping procedures, practices, routes, available means of transportation, and rates; and preparing records of the goods shipped, making up bills of lading, posting weight and shipping charges, and keeping a file of shipping records. May direct or assist in preparing the merchandise for shipment. Receiving work involves: Verifying or directing others in verifying the correctness of shipments against bills of lading, invoices, or other records; checking for shortages and rejecting damaged goods; routing merchandise or materials to proper departments; and maintaining necessary records and files.

For wage study purposes, workers are classified as follows:

Receiving clerk Shipping clerk Shipping and receiving clerk

#### TRUCKDRIVER

Drives a truck within a city or industrial area to transport materials, merchandise, equipment, or men between various types of establishments such as: Manufacturing plants, freight depots, warehouses, wholesale and retail establishments, or between retail establishments and customers' houses or places of business. May also load or unload truck with or without helpers, make minor mechanical repairs, and keep truck in good working order. Driver-salesmen and over-the-road drivers are excluded.

For wage study purposes, truckdrivers are classified by size and type of equipment, as follows: (Tractor-trailer should be rated on the basis of trailer capacity.)

Truckdriver (combination of sizes listed separately) Truckdriver, light (under  $1^1/_2$  tons) Truckdriver, medium ( $1^1/_2$  to and including 4 tons) Truckdriver, heavy (over 4 tons, trailer type) Truckdriver, heavy (over 4 tons, other than trailer type)

#### TRUCKER, POWER

Operates a manually controlled gasoline- or electric-powered truck or tractor to transport goods and materials of all kinds about a warehouse, manufacturing plant, or other establishment.

For wage study purposes, workers are classified by type of truck, as follows:

Trucker, power (forklift)
Trucker, power (other than forklift)

# Available On Request—

The following areas are surveyed periodically for use in administering the Service Contract Act of 1965. Copies of public releases are available at no cost while supplies last from any of the BLS regional offices shown on the inside front cover.

Alaska Albany, Ga. Alpena, Standish, and Tawas City, Mich. Amarillo, Tex. Asheville, N.C. Atlantic City, N.J. Augusta, Ga.-S.C. Austin, Tex. Bakersfield, Calif. Baton Rouge, La. Biloxi, Gulfport, and Pascagoula, Miss. Bridgeport, Norwalk, and Stamford, Conn. Charleston, S.C. Clarksville, Tenn., and Hopkinsville, Ky. Colorado Springs, Colo. Columbia, S.C. Columbus, Ga.-Ala. Crane, Ind. Dothan, Ala. Duluth-Superior, Minn.-Wis. Durham, N.C. El Paso, Tex. Eugene, Oreg. Fargo-Moorhead, N. Dak.-Minn. Fayetteville, N.C. Fitchburg-Leominster, Mass. Fort Smith, Ark.-Okla. Frederick-Hagerstown, Md.-Pa.-W. Va. Great Falls, Mont. Greensboro-Winston Salem-High Point, N.C. Harrisburg, Pa. Huntsville, Ala. Knoxville, Tenn.

Laredo, Tex. Las Vegas, Nev. Lexington, Ky. Lower Eastern Shore, Md.-Va. Macon, Ga. Marquette, Escanaba, Sault Ste. Marie, Mich. Meridian, Miss. Middlesex, Monmouth, Ocean and Somerset Cos., N.J. Mobile, Ala., and Pensacola, Fla. Montgomery, Ala. Nashville, Tenn. New London-Groton-Norwich, Conn. Northeastern Maine Ogden, Utah Orlando, Fla. Oxnard-Ventura, Calif. Panama City, Fla. Pine Bluff, Ark. Portsmouth, N.H.-Maine-Mass. Pueblo, Colo. Reno, Nev. Sacramento, Calif. Santa Barbara, Calif. Shreveport, La. Springfield-Chicopee-Holyoke, Mass.-Conn. Stockton, Calif. Tacoma, Wash. Topeka, Kans. Tucson, Ariz. Vallejo-Napa, Calif. Wichita Falls, Tex. Wilmington, Del.-N.J.-Md.

The eleventh annual report on salaries for accountants, auditors, chief accountants, attorneys, job analysts, directors of personnel, buyers, chemists, engineers, engineering technicians, draftsmen, and clerical employees. Order as BLS Bulletin 1693, National Survey of Professional, Administrative, Technical, and Clerical Pay, June 1970, \$1.00 a copy, from the Superintendent of Documents, U.S. Government Printing Office, Washington, D.C., 20402, or any of its regional sales offices.

# Area Wage Surveys

A list of the latest available bulletins is presented below. A directory of area wage studies including more limited studies conducted at the request of the Employment Standards Administration of the Department of Labor is available on request. Bulletins may be purchased from the Superintendent of Documents, U.S. Government Printing Office, Washington, D.C., 20402, or from any of the BLS regional sales offices shown on the inside front cover.

Area		number	Area	Bulletin and p	
A1 OI: T.1 10711	1605 07	10 conts	Minneapolis-St. Paul, Minn., Jan. 1972	1725-45	50 cents
Akron, Ohio, July 1971			Muskegon-Muskegon Heights, Mich., June 1971		
Albany-Schenectady-1roy, N.1., Mar. 1972	1685-58	30 cents	Newark and Jersey City, N.J., Jan. 1972 1	1725-52	50 cents
Albuquerque, N. Mex., Mar. 1971Allentown-Bethlehem-Easton, PaN.J., May 1971	1685-75	30 cents	New Haven, Conn., Jan. 1972	1725-41	35 cents
Attentown Bethlenen Laston, Pa. 19.3., May 1.771	1685 60	40 cents	New Orleans, La., Jan. 1972	1725-35	30 cents
Atlanta, Ga., May 1971Baltimore, Md., Aug. 1971	1725 16	35 cents	New York, N.Y., Apr. 1971	1685-89	65 cents
Beaumont-Port Arthur-Orange, Tex., May 1971	1605 60	35 cents	Norfolk-Portsmouth and Newport News-	1005-07,	05 001100
		35 cents	Hampton, Va., Jan. 1972	1725-42	30 cents
Binghamton, N.Y., July 1971	1605 62		Oklahoma City, Okla., July 1971	1725-8	35 cents
Birmingham, Ala., Mar. 1971	1725 27	20 cents	Omaha, Nebr.—Iowa, Sept. 1971	1725-13	35 cents
Boise City, Idaho, Nov. 1971	1725-27,	40 cents	Paterson-Clifton-Passaic, N.J., June 1971	1685_84	35 cents
Boston, Mass., Aug. 1971	1725-11,	40 cents	Philadelphia, Pa.—N.J., Nov. 1970	1685 34	50 cents
Buffalo, N.Y., Oct. 1971	1725-34,	45 cents	Phoenix, Ariz., June 1971	1685 86	30 cents
Burlington, Vt., Dec. 1971	1/25-25,	25 cents	Pittsburgh, Pa., Jan. 1972	1725 46	10 cents
Canton, Ohio, May 1971	1685-71,	30 cents	Portland, Maine, Nov. 1971	1725-40,	35 cents
Charleston, W. Va., Mar. 1971	1085-57,	30 cents	Portland, Maine, Nov. 1971	1695 95	35 cents
Charlotte, N.C., Jan. 1972	1725-48,	35 cents	Portland, Oreg.—wash., May 1971	1005-05,	33 Cents
Chattanooga, TennGa., Sept. 1971	1/25-14,	30 cents	Poughkeepsie-Kingston-Newburgh,		
Chicago, Ill., June 1971	1685-90,	70 cents	N.Y. (to be surveyed in 1972)		
Cincinnati, Ohio-KyInd., Feb. 1971	1685-53,	45 cents	Providence-Pawtucket-Warwick, R.IMass.,	14 OF 00	10
Cleveland, Ohio, Sept. 1971	1725-17,	40 cents	May 1971 1	1085-80,	
Columbus, Ohio, Oct. 1971	1725-19,	30 cents	Raleigh, N.C., Aug. 1971	1/45-5,	30 cents
Dallas, Tex., Oct. 1971	1725-26,	35 cents	Richmond, Va., Mar. 1971	1085-04,	30 cents
Davenport-Rock Island-Moline, Iowa-Ill., Feb. 1972 1	1725-55,	35 cents	Rochester, N.Y. (office occupations only), July 1971	1685 70	35 cents
Dayton, Ohio, Dec. 1971	1725-36,	35 cents	Rockford, Ill., May 1971	1605-19,	50 cents
Denver, Colo., Dec. 1971	1725-44,	35 cents	St. Louis, MoIll., Mar. 1971 1	1725 24	30 cents
Des Moines, Iowa, May 1971	1685-70,	30 cents	Salt Lake City, Utah, Nov. 1971	1/25-24,	35 cents
Detroit, Mich., Feb. 1971 1	1685-77,	50 cents	San Antonio, Tex., May 1971	1005-01,	35 Cents
Durham, N.C. (to be surveyed in 1972)			San Bernardino-Riverside-Ontario, Calif.,	1725 42	20 conta
Fort Lauderdale-Hollywood and West Palm			Dec. 1971	1725 22	35 cents
Beach, Fla. (to be surveyed in 1972)	1005 01	20	San Deigo, Calif., Nov. 1971	1725 22,	50 cents
Fort Worth, Tex., Oct. 1971	1725-21,	30 cents	San Francisco-Oakland, Calif., Oct. 1971	1725 15	35 cents
Green Bay, Wis., July 1971	1725-3,	30 cents	San Jose, Calif., Aug. 1971	1605 72	30 cents
Greenville, S.C., May 1971	1685-78,	35 cents	Savannah, Ga., May 1971	1725 1	
Houston, Tex., Apr. 1971	1685-67,	50 cents	Scranton, Pa., July 1971	1725-1,	30 cents
Huntsville, Ala., February 1972 1	1725-50,	35 cents	Seattle-Everett, Wash., Jan. 1972	1725-47,	30 cents
Indianapolis, Ind., Oct. 1971	1725-23,	30 cents	Sioux Falls, S. Dak., Dec. 1971	1725-30,	25 cents
Jackson, Miss., Jan. 1972	1725-38,	30 cents	South Bend, Ind., Mar. 1971	1685-61,	30 cents
Jacksonville, Fla., Dec. 1971	1725-39,	30 cents	Spokane, Wash., June 1971	1085-88,	30 cents
Kansas City, MoKans., Sept. 1971	1725-18,	35 cents	Syracuse, N.Y., July 1971	1725-10,	35 cents
Lawrence-Haverhill, MassN.H., June 1971	1685-83,	30 cents	Tampa-St. Petersburg, Fla., Nov. 1971 1	1725-31,	35 cents
Little Rock-North Little Rock, Ark., July 1971	1725-4,	30 cents	Toledo, Ohio-Mich., Apr. 1971 1	1685-74,	40 cents
Los Angeles-Long Beach and Anaheim-Santa Ana-			Trenton, N.J., Sept. 1971	1725-12,	
Garden Grove, Calif., Mar. 1971	1685-66,	50 cents	Utica-Rome, N.Y., July 1971	1725-9,	35 cents
Louisville, KyInd., Nov. 1971	1725-29,	35 cents	Washington, D.CMdVa., Apr. 1971	1685-56,	40 cents
Lubbock, Tex., Mar. 1971	1685-60,	30 cents	Waterbury, Conn., Mar. 1972 1	1725-53,	35 cents
Manchester, N.H., July 1971	1725-2,	30 cents	Waterloo, Iowa, Nov. 1971	1725-20,	30 cents
Memphis, TennArk., Nov. 1971	1725-40,	35 cents	Wichita, Kans., Apr. 1971	1685-64,	30 cents
Miami Fla. Nov. 1971	1725-28,	30 cents	Worcester, Mass., May 1971	1685-73,	30 cents
Midland and Odessa Tex. Jan. 1972	1725-37.	30 cents	York, Pa., Feb. 1972 1	1725-54,	35 cents
FMilwaukee, Wis., May 1971	1685-76,	35 cents	Youngstown-Warren, Ohio, Nov. 1971 1	1725-51,	35 cents
FRASER			,		

http://fraser.stlouisfed.org/ata on establishment practices and supplementary wage provisions are also presented. Federal Reserve Bank of St. Louis

# S. DEPARTMENT OF LABOR BUREAU OF LABOR STATISTICS WASHINGTON, D.C. 20212

OFFICIAL BUSINESS
PENALTY FOR PRIVATE USE, \$300

FIRST CLASS MAIL

POSTAGE AND FEES PAID U.S. DEPARTMENT OF LABOR

