# Profitwise News and Views

Published by the Consumer and Community Affairs Division

December 2004

# New Pathways to Scale for Community Development Finance



CDFI Launches Pool to Finance Nonprofit Real Estate Needs *Page i* 

Around the District Page 1

New Pathways to Scale for Community Development Finance *Page 2* 

Do Hispanic Neighborhoods in Chicago Promote or Hinder Homeownership Opportunities? *Page 24* 

Keeping the Promise: Immigration Proposals from the Heartland *Page 26* 

Calendar of Events Page 29

#### In Brief

### CDFI Launches Pool to Finance Nonprofit Real Estate Needs

The Illinois Facilities Fund (IFF), one of the nation's top community development financial institutions, has launched a new *Investor Consortium*, which has already attracted almost 20 financial institutions from throughout Illinois, adding to the IFF's existing broad base of institutional investors. The Consortium's purpose is to pool investments and loans from institutions to increase the IFF's lending power by approximately \$100 million.

The IFF lends at below-market rates, exclusively to nonprofit corporations for real estate projects located in or serving low-income communities. Most IFF borrowers rely on government contracts to provide services and on charitable giving to close the gap in their annual budgets.

The Consortium is modeled on other successful loan pools, including the Community Investment Corporation's (CIC) structure, and a similar consortium offered by the IFF in 1995.

"We are very pleased that our financing model is being replicated so the IFF can grow, and banks throughout the state can have an efficient mechanism to support nonprofit real estate projects in low-income communities," said John Pritscher, president of CIC, a community development financial institution.

In order to make below-market loans to nonprofit borrowers, the IFF finances its operations by borrowing, at favorable rates, from banks, insurance companies, and foundations.

The IFF will create security instruments backed by first or second position mortgages. IFF loan terms are typically 15 years, adjusted every five years, and priced at 100 basis points over the U.S. Treasury rate of the same term.

The IFF's current portfolio of loans includes approximately 90 first position mortgages, some of which will secure the initial consortium note sale. Thereafter, funds generated by the note sales will be used to make new loans. Note sales will be held three times a year.

The first closing takes place the week of December 6, 2004 for about \$20 million, which includes the following banks:

- Harris Trust and Savings Bank
- The Northern Trust Company
- Cole Taylor Bank

- LaSalle Bank Community Development Corporation
- MB Financial Bank N.A.
- Jacksonville Savings Bank

For information, contact President, Trinita Logue, (312)596-5117 or Chief Financial Officer, David Antioho, (312)596-5112.

Visit the Web site of the Federal Reserve Bank of Chicago at:



# Profitwise News and Views

Profitwise News and Views welcomes input, including articles to be considered for publication from bankers, community economic development professionals, and other readers. It is distributed (either electronically or via U.S. mail) at no charge to state member banks, financial holding companies, bank holding companies, government agencies, nonprofit organizations, academics, and community economic development professionals. You may subscribe by writing to:

Profitwise News and Views
Consumer and Community Affairs Division
Federal Reserve Bank of Chicago
230 S. LaSalle Street
Chicago, IL 60604-1413
or
CCA-PUBS@chi.frb.org

The material in *Profitwise News and Views* is not necessarily endorsed by, and does not necessarily represent views of the Board of Governors of the Federal Reserve System or the Federal Reserve Bank of Chicago.

#### Advisor

Alicia Williams

#### Managing Editor

Michael V. Berry

#### **Assistant Editor**

Kathleen Toledano

#### Compliance Editor

Steven W. Kuehl

#### **Economic Research Editor**

Robin Newberger

#### **Economic Development Editor**

Harry Pestine

#### **Contributing Editor**

Jeremiah Boyle

#### **Production Associates**

Mary Jo Cannistra Jennifer Cornman



#### **Around the District**

#### Illinois

### Illinois Funds receive Awards from CDFI Fund for Investments in Hot Zones

The Chicago Community Loan Fund (CCLF), a nonprofit loan fund serving the financing needs of nonprofit community-based organizations in Chicago, received a \$1 million award from the CDFI Fund. The Illinois Facilities Fund (IFF), a nonprofit organization that works exclusively with nonprofit agencies serving low-income and special needs populations in Illinois, received a \$375,000 award. IFF provides below-market rate loans and real estate services to nonprofit organizations. The proceeds of both awards will provide loan capital for the development of affordable housing in Chicago's Hot Zones.

For information on Hot Zones and the CCLF, call Calvin Holmes at (312) 252-0440. For information on the IFF programs, call Michael McDunnah at (312) 596-5123.

#### Indiana

#### The Impact of Riverboat Gambling in Indiana

A recent study by the Center for Urban Policy and the Environment looks at the economic impact of riverboat gambling in Indiana. The paper sets Indiana in context compared to other states in terms of gaming revenue, employment, and taxes. The Center is a nonpartisan, nonideological research organization in the School of Public and Environmental Affairs at Indianapolis University Purdue University – Indianapolis (IUPUI).

To view this report in its entirety, go to www.urbancenter. iupui.edu/PubResources.

#### lowa

#### **CDFI Grows in Rural Iowa**

The Grow Iowa Foundation, a rural-based CDFI in southwest Iowa, has partnered with 20 active bank participants to generate \$12 million in public/private investments for 37 business starts/expansions, 725 jobs, and 30 housing developments in rural communities. Grow Iowa's financial services include business lending, commercial lending, upper-story housing financing in

commercial areas, and housing development loans.

For more information, call Lana Pals at the Grow Iowa Foundation at (641) 345-2281.

#### Michigan

### University Bank Lending Program Aims to Attract Muslims

The University Bank in Ann Arbor is offering the region's Muslim population a new mortgage and savings program that is consistent with Muslim beliefs. The program, called *Mortgage Alternative Loan Transaction*, provides an alternative to traditional lending programs for devout Muslims, who are prevented from paying, accruing or charging interest under Islamic law.

For home purchases, the bank "loans" the house to the customer. The customer pays the bank rent for staying in the house and puts money in a trust to save for the purchase of the house. The rent is equal to interest, while the trust savings equal the principal.

For more information on the program, contact University Bank at (734) 741-5858.

#### **Wisconsin**

## Center for Teaching Entrepreneurship Director Receives Social Entrepreneur Award

Redonna Rodgers, director of the Center for Teaching Entrepreneurship, received the Manhattan Institute's Social Entrepreneur Award, one of four national winners. Ms. Rodgers received a plaque, and the Center for Teaching Entrepreneurship will receive \$10,000 to support entrepreneurship education.

The Manhattan Institute's award honors nonprofit leaders who have found innovative, private solutions for America's most pressing social problems. Criteria used to select awardees include: energetic founding leaders; vision; committed volunteers; sustainability; clear, measurable results; and commitment to sustaining the vitality of civil society.

For more information on the Manhattan Institute's Social Entrepreneurship Award, visit www.manhattan-institute.org.

#### **New Pathways to Scale for Community Development Finance**

The Economic Opportunities Program (EOP) of the Aspen Institute advances strategies (primarily in the areas of workforce development, microenterprise, community-based forestry, and access to capital and credit) that connect the poor and underemployed to the mainstream economy. The EOP facilitates participatory learning among practitioners using applied research to stimulate dialogue and action among funders, policymakers, nonprofit, and community leaders. This paper is one in a series focusing on issues of scale and sustainability in the not-for-profit and community development field. For more information, go to www.aspeninstitute.org/eop.

Funded by: The F.B. Heron Foundation, The Fannie Mae Foundation, and The John D. and Catherine T. MacArthur Foundation

By Gregory A. Ratliff and Kirsten S. Moy with Laura Casoni, Steve Davidson, Cathie Mahon, and Fred Mendez

#### **Acknowledgements**

The Economic Opportunities Program (EOP) would like to recognize and extend our thanks to those individuals whose critical thinking and constructive critique allowed us to not only refine our own position, but also expand and deepen our analysis of the pathway to scale and sustainability for community development entities. In addition, we would like to express our gratitude to the various contributors who took the time to spend the day with us at one or both policy forums on Achieving Sustainability, Scale, and Impact in Community Development, to think more deeply about both strategic and tactical issues that the community development finance (CDF) field must tackle in order to move more deliberately into the future. These day-long convenings hosted by the Board of Governors of the Federal Reserve System proved invaluable as our audience forced us to articulate our thoughts with clarity and precision. This "testing ground" for our work affirmed many of our findings and gave us the conviction to continue down this ambitious path toward reformation of the CDF industry.

We are especially grateful to the minds and insights of Clara Miller, Alan Okagaki, and Allen Moy, whose dedication to systems, process, infrastructure, and true sustainability inspired and motivated us to attempt to adapt proven business strategies to the unique culture of community development work.

EOP would like to recognize and thank the various supporters of our research. We are extremely grateful to all the creative staff from our supporting organizations: Luther Ragin from the Heron Foundation; Kevin Smith and Cheryl Fitzgerald, and earlier Isaac Megbolugbe, from the Fannie Mae Foundation; and Debra Schwartz and Marshall Eldred from the John D. and Catherine T. MacArthur Foundation. We are indebted to Alicia Williams, Michael V. Berry, Kathleen Toledano, Sherrie Rhine, and staff from the Consumer and Community Affairs Division of the Federal Reserve Bank of Chicago, for their extensive assistance in conducting a comprehensive literature review, as well as editing and publishing our paper in *Profitwise News and Views*, which we believe will greatly expand the paper's readership. Special thanks are due to Sandra Braunstein and her staff, especially Terri Johnsen and Carolyn Welch, at the Board of Governors of the Federal Reserve System for organizing and graciously hosting, and Andrea Levere for facilitating, both policy forum part one and two on Achieving Sustainability, Scale, and Impact in Community Development. Finally, EOP would like to thank the staff at EOP, in particular, Colleen Cunningham, Greg Landrigan, Jackie Orwick, Jan Simpson, Britton Walker, and Sinin Young, for their continual support and commitment to delivering a quality product. And special thanks to Greg Landrigan for his expert editing of the ten case studies.

#### **Section I. Introduction**

#### A. Background and Context

Between 1998 and 2000, Kirsten Moy and Alan Okagaki conducted research through the Community Development Innovation and Infrastructure Initiative (CDIII) that considered the future of community development and community development finance.<sup>1</sup>

The fundamental conclusion was that:

"Economic restructuring, the emergence of telecommunications and information technology, and other national and global trends had dramatically changed the environments in which community development takes place. Capital gaps have changed; capital itself is becoming less "localized" and the financial services industry has evolved in entirely new ways to transact business and

service customers. These changes have significant implications for community development financial institutions (CDFIs). The CDFI industry will need to re-engineer, reposition, and retool itself in order to be viable in the 21st century. In particular, the CDFI industry must critically examine its structure and invest significantly in its supportive infrastructure if it is to be an effective conduit for the flow of capital to low-income communities."

The CDIII research inspired considerable thinking and reflection among leaders in the community development finance field, funders, investors, and supporting organizations, about the evolving role for institutions and the implications for viability in this changing environment. Today, many recognize that low-income populations have limited access to affordable financial services and that community development finance, and the related set of institutions, can be an effective approach to providing access. It is also recognized that the current system is inadequate for meeting the needs of the majority of low-income communities across the country. Achieving scale may allow CDFIs to reach more broadly into targeted populations.

Funded through the Heron, Fannie Mae, and MacArthur Foundations, the Aspen Institute, led by Kirsten Moy and Greg Ratliff, began developing a next phase of research that would further the discussion of scale, how it is defined and understood, and models for achieving scale at different operational levels.

Through this research, the Aspen team sought to further the practical development of what can be characterized as a "new architecture" for the development finance field that will facilitate its growth to scale.

#### **B. Statement of Need**

Initial successes of the CDFI industry in addressing the capital needs of particular low- and moderate-income communities derive from the typically small, autonomous nature and narrow geographic focus of its institutions. While this customized approach has served the institutions and the customer base well, it has also inhibited growth.

As the conventional financial services industry has changed its structure and adapted to changes in technology, the economy, and public policy, the CDFI industry has not kept pace. Many in the industry now see the very characteristics that made CDFIs successful as barriers to their achieving greater impact. For the CDFI industry to expand its capacity to help low- and moderate-income communities, it must develop new ways of serving its customers and leveraging the resources of both the mainstream and nontraditional financial industry.

For years, the CDFI industry has been focused on increasing the scale of its activities. Foundation program

officers, CDFI executive directors, and many familiar with the industry, have urged greater industry scale, as if achieving scale was a panacea for all of the issues the industry faces. Yet, discussions among funders, practitioners, policymakers, and others, have not led to a precise definition of scale. And understandably, there is little consensus as to how to achieve scale.

#### C. Purpose of this Paper

Our interest is in understanding how to strengthen the overall system for financing community development in the United States. Can improvements in the effectiveness of the development finance system – greater volume, lower costs, efficient delivery of new products and services, and ultimately greater impact – be accomplished, and if so, how?

This paper attempts to provide a useful understanding of scale, how it can be achieved and the possible advantages and disadvantages of achieving it. It also proposes a new strategic framework for CDFIs and funders to consider to facilitate product development and greatly expand delivery.

By looking at 10 case studies of organizations with lessons for CDFIs, the authors concluded that misconceptions of scale are fundamental. Also, pursuit of scale in the industry through replication of best practices is an overly simplistic, and in many cases, a misguided pursuit.

This paper captures the lessons of these cases, and explores ways CDFIs may grow and extend their reach to millions of unserved and underserved households in need of their services. It is potentially the first paper in a series that will:

- Help create a consistent industry vocabulary around the subject of scale
- Assess the critical factors for growth and expansion
- Build new models for scale that will identify the critical steps toward achieving it
- Explore barriers to achieving scale for CDFIs (and possibly other community based organizations and nonprofits)
- Identify related areas for future study

This paper discusses:

- A better definition of scale and where and when it is attainable
- A better understanding of key factors influencing or constraining scale such as sustainability, use of subsidy, and funding and capitalization
- More meaningful models or pathways for CDFIs to achieve scale

#### Section II. Scale: An Initial Framework

#### A. Clarifying Language on Scale

One initial challenge to the research was in defining the term "scale" and understanding how it is used for CDFIs. Private sector actors tend to talk about "scale" as in "economies of" – i.e., presuming a cost model in which variable costs decline as production increases. However, for the CDFI industry, reaching scale typically refers to delivering product(s) to a larger audience, delivering more products, or increasing assets or loan volume.

CDFIs may focus less on cost control or increased efficiency, and more on expanding service delivery and program impact. But serving larger numbers is generally equated with increased likelihood of sustainability and reduced costs per product or service delivered. The goals of the industry are to reach more people, achieve economies of scale, and become more sustainable.

The challenge is that scale pursued in this manner may not serve these goals. A distinction must be made between "scale and sustainability" versus "scale or sustainability." The adage about a business that loses money on each widget it produces and seeks to solve the problem by making more widgets illustrates the point. In the case of CDFIs, their high-touch products and services may create a situation where growth of fixed costs occurs at a pace with growth in the customer pool.

Reaching less profitable markets is an important social goal that may require generous amounts of subsidy, but achieving a sustainable level of "scale" will require creativity and efficiency, including use of cross-subsidy<sup>2</sup> and an appropriate mix of profitable versus subsidized products.

Ultimately, the notion of scale for CDFIs must include expanded volume, reach, increased efficiency resulting in sustainability, and deepened social impact. The models and lessons that follow, which have worked successfully in other context, suggest ways to address these sometimes conflicting goals simultaneously.

#### B. A Model for Conceptualizing Growth to Scale

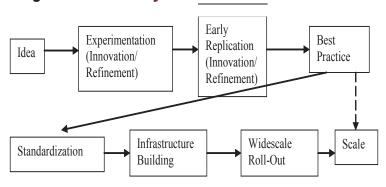
We began with a hypothesis of how organizations grow, expand their reach and become sustainable. Diagram 1 lays out an alternative to common foundation and nonprofit models to promote successful growth and sustainability of their interventions. It briefly describes the stages through which an idea moves to reach scale.

Current foundation and nonprofit thinking focuses on the first four steps. It takes products and services from the best practice stage directly to "scale." The proposed model differs in a number of ways from the conventional model. For example:

- Sharing information on best practices in a field is, in and of itself, insufficient for getting to scale.
- In practice, scale is not possible without some degree of standardization.
- No field can go to scale without appropriate infrastructure, and this infrastructure must be consciously invested in and built.
- Replication is part of the process, but scale occurs not through fortuitous replication but a deliberate and well considered roll-out.

In essence, the proposed approach to reaching scale adds three critical steps to the process: standardization, infrastructure, and roll-out.

#### **Diagram 1: Pathways to Scale**



Standardization: Consistently delivering a high quality product or service that is uniform across customers is one way that corporations deliver products and services in volume. The practice of standardizing products runs counter to the traditional thinking that each solution or product offering must be customized to the local conditions and/or the individual beneficiary. Successful, broad-based product implementation will require a nuanced understanding of standardization and its limits in addressing development issues.

Infrastructure: Development of new infrastructure entails the codification of new ideas into widely available systems, products and services. Without development of supporting infrastructure, replication and scale are not possible and promising demonstrations may be little more than isolated efforts. The language of "creating infrastructure" is relatively foreign to the nonprofit world, yet it is a vital component for the widespread implementation of an idea. Today's mainstream financial institutions are supported by highly developed infrastructure. This infrastructure has many aspects including: common definitions; standards; standardized procedures; protocols and methodologies; industry-wide databases; widely accepted rating systems; technology platforms; and institutions (e.g., investment

bankers, investment advisors, brokers, research firms) and institutional relationships. Together, this infrastructure enables financial institutions to match users of capital with suppliers of capital quickly, efficiently, and profitably.

**Deliberate Roll-Out:** Roll-out promotes the widespread adoption of new products and services by actively fostering, through appropriate incentives, the development of the systems and supporting infrastructure necessary to ensure their use. By contrast, "replication" assumes that the merits of new product innovations will be self-evident and that individuals, organizations, or communities will, in isolation, copy the innovation discovered or initiated in another locale.

The CDFI industry has many best practices but far fewer generally accepted standards, protocols, methodologies, or technology applications that allow for large-scale and deliberate roll-out.

#### **Section III. Case Studies**

To test this model and better understand the dynamics inherent to reaching scale, ten case studies were developed. Go to the Aspen Institute Web site at www. aspeninstitute.org/eop for summaries of these ten case studies. The organizations were chosen from a mix of forprofit and not-for-profit businesses (though the majority were private sector businesses) that have successfully achieved scale. The following criteria were used to identify cases to be studied:

- Industry leaders generally acknowledged to have successfully scaled up
- Organizations where a personal contact or other means provided access to higher quality information
- Organizations that emphasize financial service delivery in nonprofit, for-profit, or cooperative models, unless the organization developed an innovation with broad applicability
- Organizations whose business approach could provide lessons for CDFIs

In developing the case studies, the goal was to understand how different organizations achieved scale, highlight critical lessons along the growth path, and identify particular issues/lessons for CDFIs and the development finance industry. Cases and models selected were the following:

**7-Eleven, Inc. V-Com:** This case analyzes the roll-out of a financial service kiosk in a global retail company following intensive research, piloting and testing of prototypes and product modification. 7-Eleven developed the V-Com financial service kiosk, with services that included ATM access, check cashing, money orders, phone cards, Internet e-commerce, and auto insurance.

The product connects the demand for financial services with customer needs for convenience and accessibility. 7-Eleven identified financial and technological partners to supply the infrastructure and help provide financing at each stage.

**Dell:** The case reviews the development of a customized product (incorporating standardized components) that is customer-driven and eliminates intermediaries. The direct model of service to the customer enables the company to have a permanent customer feedback loop. The relatively inexpensive innovation of providing a multiple array of options using standard product components provides the feel of a customized purchasing experience.

Self-Help Community Advantage Program: This case documents the creation of a secondary market for nonstandard, high loan to value (HLTV) single-family mortgages. Self-Help purchases these home loans from financial institutions, and requires the participating institutions to use the liquidity gained to make new loans to low-wealth families. Self-Help piloted and tested the program initially with conventional financial institutions in North Carolina to help them extend mortgages to low-wealth African American families, many of which have mortgages with loan-to-value ratios in excess of 97 percent. These loans were purchased and resold with a credit enhancement to Fannie Mae. After the portfolio of HLTV loans had been modeled and the relevant characteristics (defaults, delinquencies, prepayments) analyzed, the program was ready for a national roll-out. The roll-out established a national program for HLTV mortgages for poor families, and involved a number of financial institutions around the country. To date, this program has funded 9,015 mortgages with a value of more than \$615 million.

ACCIÓN International/ACCIÓN USA: This case documents the evolution of one of the world's premier microfinance organizations/networks. After its initial 12 years of focusing on public works and infrastructure in four Latin American countries, the organization retooled its operations and reinvented its core business. ACCIÓN International now consists of a network of close to 30 independent partner microfinance institutions (MFIs) in 18 countries in Latin America, the Caribbean, and Africa, and nine locations in the United States serving 30 U.S. cities and towns. The mission of ACCIÓN is to bring microlending to millions of people; scale is built into the mission. One key to its expansion was the creation of the Latin American Bridge Fund to provide loan guarantees to banks that agreed to lend to the microfinance institutions within the ACCIÓN Latin American network. In the six years following the creation of the Bridge Fund, lending volume throughout the Latin American network increased 20-fold. ACCIÓN then created BancoSol, the first commercial bank devoted solely to microenterprise, and

within 10 years, another 15 ACCIÓN affiliates became regulated financial institutions.

Banknorth Group, Inc.: A community bank that grew tenfold in 10 years to \$20 billion in assets through new product development, geographic expansion, and acquisition. The bank recognized that it must grow to compete with regional and national banks entering its market. The road to scale was primarily through acquisition of small financial service firms that were consistent with the community-based focus of the bank. Banknorth incorporated both the assets and management talent of acquired firms and their knowledge of both their business and local market. With every acquisition, the bank was better able to efficiently incorporate the acquired financial service company. Through piloting different acquisition and integration processes, the bank was ultimately able to standardize a process for acquisition and integration of new firms from divergent businesses and locations.

ACE Cash Express: This case documents growth of a non-bank financial institution with a broad retail presence. ACE relies primarily on franchising for growth, but is also active in acquisitions and new company-owned store openings. They offer a wide range of financial services. The organization is divided into districts and regions under a regional vice president. For every 100 retail stores, a district is formed and managed by a district administrator, and regional oversight managed by regional VPs. Human resources, oversight, and administrative functions are managed at this level. Regional management is centralized and encourages training including online training and videotapes. As a check cashing and transaction-based financial service provider, ACE relies on transaction fees to generate a profit, and depends on a high number of transactions. A store must generate a minimum of 1,000 transactions per month; some stores do as much as 15,000. Overall, ACE conducts roughly 2 million transactions per month.

Allied Capital and BLX: A diversified financial services company focused on investing in small and emerging businesses. Starting as a small business investment company (SBIC), Allied grew five public companies and has an overall market capitalization of \$2.9 billion. Allied's growth was driven by increased portfolio size and diversification, and a robust and durable capital structure – which combined, allow Allied to deliver added value to shareholders through consistent dividend payouts. Allied is both shareholder and customer-centric, exemplified by a focus on dividends and the search for emerging market opportunities. BLX, a portfolio company controlled by Allied Capital, reaches into underserved markets by partnering with groups that represent the target demographics.

The Reinvestment Fund (TRF): This case tracks the evolution of a CDFI into a regional development and finance organization. The expansion relied on strategic investments in technology to identify market opportunities, establish standards for underwriting and servicing, and integrate systems throughout the organization. TRF also relies on extensive data analysis to better understand the shifting regional markets, and to assess productivity, efficiency, and outcomes. They have developed an integrated regional strategy that extends beyond credit and the provision of financial services to policy (costbenefit) analysis, public policy research, and labor market development. The investment in technology and reliance upon data analysis has enabled the institution to grow to \$100 million in assets and extend its market throughout the region.

Unified Western Grocers: Unified Western Grocers (UWG), Inc. is a retailer-owned, wholesale grocery cooperative that supports independent grocers in the Western United States. UWG serves as a wholesaler, buying foods and other goods in bulk and re-selling to grocery store members. UWG also provides services to enhance performance and support the growth of members of the cooperative, including: insurance, instore promotions, information technology, inventory management, marketing, and administrative and financial services. UWG is a merger of what were two distinct cooperatives, and continues to expand its network of member grocery stores. It also demonstrates how a cooperative network can increase the scale of an entire industry of small, autonomous retail stores through the purchase and distribution of goods and services at discounted rates and through shared infrastructure. UWG reaches about 3,700 grocers.

VISA Credit Card: VISA is the world's most widely accepted payment system for consumers and businesses. The Visa story is initially that of a single product, a card enabling bank customers to conveniently access small lines of credit. Through partnerships and a very well-rooted infrastructure, Bank of America, the industry driver, took the initial BankAmericard to new levels, as it became a widely accepted tool for flexible credit that united the systems of banks, merchants, and consumers through technology.

# Section IV. The Evolving Framework: Three Levels of Scale

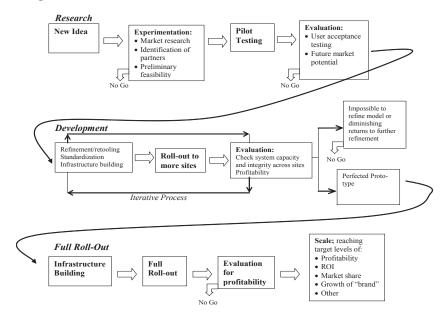
In looking at the case studies, we realized that our initial model for scale was too simple and incomplete. The model for understanding scale did not recognize the different levels at which scale may be reached, nor the relationship between the levels. In analyzing the information and data gathered from the case studies, we developed a more

evolved framework to study scale at three levels:

- Product
- Organization
- Industry

To best understand lessons on reaching scale, research is needed to focus on the specifics at each level. In addition, achieving scale at one level contributes to successful scaling at the next level. The cases reflected learnings in one or more of these areas. The following attempts to capture the insights on these three levels and demonstrate how studying select cases further refined each level. Some cases may provide lessons for scale at multiple levels and therefore may appear in discussions at more than one stage.

#### Diagram 2: Scale Model at the Product Level



#### A. The Product Level

#### 1. The Model

The following model describes the typical process for the creation and development of a product. The process of taking a product to scale has three basic stages—research, development, and roll-out—each of which involves multiple attempts to develop, test, and improve the product in a process that is not linear, as suggested in the original model.

As Diagram 2 illustrates, the **research** phase incorporates not only idea generation, but also preliminary market research, identification of strategic partners, and feasibility of the product. An initial piloting of the prototype in a few sites, concludes with an evaluation of user acceptance and an assessment of future market potential.

Products that make it through this stage go on to **development**, which involves refinement and early elements of standardization. The development stage is a much more expensive phase. The organization begins to think about infrastructure that will be required to deliver the product efficiently and profitably. The refined product is rolled out to more sites, and then further refined. This phase of development is an iterative process that culminates with an evaluation of whether the product and its delivery system has capacity and integrity across sites and potential for profitability. At this juncture, the company can decide whether or not to move ahead with the product.

The products that make it through the research and development phase move on to full **roll-out**. The roll-

out stage is the most expensive of the three phases as it requires a new or greatly expanded infrastructure to deliver the product to many more sites – potentially thousands. As the product becomes available to a larger share of the market, the company evaluates its profitability and competitive positioning. As a gauge of success, private sector corporations will have set a key strategic target such as a minimum return on investment (ROI), or market share. The example following the model is drawn from the cases and illustrates the model in action.

#### 2. Illustration of the Model

**7-Eleven** offers an excellent example of how a company researches, pilots, tests, and redesigns new products prior to large-scale roll-out. The company, known for its focus on convenience, operates each store with limited space, thus each product line must prove its value in competing for space. It was the first retailer to offer automatic teller machines. When 7-Eleven decided to upgrade to the V-Com product, a technology-powered kiosk offering multiple financial products, the organization undertook an extended process of research, pilots, and redesign.

During the research phase, 7-Eleven identified financial and technological partners who could supply the infrastructure while 7-Eleven offered the locations, existing customer base, and brand recognition. Partner companies included: Western Union for money transmission, Certegy for check cashing, Cyphermint for e-commerce, Verizon for telecommunications and phone cards, and American Express for the ATMs. Partners provided support for testing, development, and roll-out, while also selling their competencies to build the V-Com infrastructure.

#### **Product Model Key Findings:**

- Going to scale is not a linear but an iterative process comprised of idea development/ standardization/infrastructure building/testing and evaluation at every stage.
- The process of achieving scale is almost always far longer and more costly than initially envisioned.
- Many developing products will be rejected along the way, or substantially retooled from the original.
- A full roll-out cannot be staged until there is a perfected prototype something rarely achieved in the CD world.
- Implicit in the model is strong product demand (i.e., broad acceptance or desire for a product), if scale is the ultimate goal.

From 2000 to 2001, they tested the model in select locations (nearly 100 locations primarily in Texas and Florida) to determine if V-Com would generate revenue for 7-Eleven beyond the market testing and development costs. The pilot test indicated to 7-Eleven and the partners that V-Com would be profitable with custom improvements to the prototype. For example, the target demographic required new check approval criteria and ergonomic changes to the kiosk. The pilot also proved that a lower-cost, technology-intensive delivery system worked. The research took approximately two years and laid the groundwork for the development phase. During development, V-Com was further retooled to accommodate increases in volume and additional product offerings, and 7-Eleven conducted a small-scale roll-out to further test the economics of the model. At the time of the case study, 7-Eleven and its partners were planning expansion from 350 sites to 3,500 locations.

Estimated costs during the initial stages of research and development totaled \$20 million. Once fully rolled-out, 7-Eleven estimates total development costs at \$200 million, with an additional \$430 million needed to secure financial services such as check cashing and money orders. In this instance, as with other potential financial service or product innovations, the capital needed is substantial and indispensable.

#### **B.** The Organizational Level

#### 1. The Model

Growing a business model to scale is more complex than taking a product to scale, in part because of multiple product lines. Also, organizations face varying environments and challenges in their development and do not all grow in the same way. Refer to the diagrams and case studies at the Aspen Institute Web site (www. aspeninstitute.org/scalecasestudies) for an example of how one particular organization grew to scale. The process for taking a business to scale generally has three major stages: **start-up**, **expansion**, and **maturity**. As in the product model for scale, these stages also reflect an iterative set of activities to reach scale.

As Diagram 3 illustrates, the model begins with the entrepreneurial start-up of a company. The entrepreneur may not have a formal business plan, but rather a vision or idea about a product or set of products for which there is some quantifiable market demand and that s/he can deliver on a competitive basis.

The initial stages may focus on a single product or a mix of products and services that complement each other and reinforce organizational focus and direction. Over the course of time, the company collects data through customer feedback and market research. The organization may experiment with different aspects of product delivery, packaging, or marketing tactics. At some point, a company reaches a stage where it can more predictably achieve annual increases in the level of sales and profitability. The company then enters the growth and expansion phase.

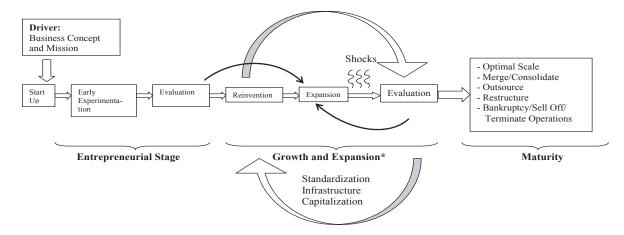
Inevitably changes in the economy or the company's operating environment produce shocks, which may force the company to reinvent or reposition itself. During the process of reinvention, the company may retool existing products, develop new products for its existing customers, exit certain products, tap new customers for its existing products, and/or enter a larger geographic service area.

Each stage of growth is generally accompanied by a new phase of capital raising and investment in infrastructure to support the efficient delivery of quality product at increased volumes. The supply of capital the company can access for continued growth and investment is critical and can be raised through a range of debt and/or equity instruments (e.g., issuance of stock, bank financing).

In some instances, growth was limited by the legal structure of the organization and several organizations changed their formal legal structure or added other legal entities in order to facilitate expansion, future growth, and/or access to capital.

Eventually, a **mature** company will reach one of several points in its growth: a position of optimal size and scale

#### Diagram 3: Possible Pathways to Scale at the Organizational Level



<sup>\*</sup> Growth and Expansion (reinvention, expansion, and evaluation) may occur along multiple product lines, in growing or expanding markets or with greater penetration of a single product within the existing market.

of operations; a point where it will merge or consolidate its operations with another corporation; or a stage where it outsources a significant portion of its operations or restructures its own operations. In some instances, a company may cease operating independently, due to a bankruptcy, a sale of assets, or simply a decision to go out of business—depending on its ability to adapt or reinvent itself following environmental shocks.

#### 2. Illustration of the Model

**ACCIÓN International** was originally founded in 1961 as a volunteer organization focusing on physical infrastructure development, training, and nutrition programs, and the construction of community centers.

#### **Organizational Model Key Findings:**

- Organizational scale cannot be achieved without one or more products/services that go to scale.
- Scale cannot occur without sufficient geographic or program scope for an organization to expand.
- Scale cannot be achieved without sustainability.
- Key investments in infrastructure can catapult an organization to a new level of activity and impact.
- Organizations may need new structures and partners as they grow.
- Reaching scale can take a long time, a period possibly better measured in decades than in years.

Despite considerable growth and expansion from Venezuela to Brazil, Peru, and Columbia, within ten years the organization experienced a series of shocks, which forced it to reassess first its mission and core business activity, and then its delivery systems.

In 1973, the organization dramatically reinvented itself to offer financial products to small enterprises. They tested these products and services over a four-year period before expansion through new affiliates and the addition of new partners. By 1977, ACCIÓN had made 885 loans and created more than 1,400 jobs. The products, services, and infrastructure expanded along with the network of new loan products, technology and technical assistance, and financial assistance to network members.

One key to this impressive expansion was the creation of the Latin American Bridge Fund in 1987, which provided loan guarantees to banks that agreed to lend to the microcredit institutions within the ACCIÓN Latin America network. In the six years following the creation of the Bridge Fund, lending volume throughout the network went up 20 times. In 1992 BancoSol, the first commercial bank devoted solely to microenterprise, was founded and was followed within 10 years by the addition of 15 ACCIÓN affiliates that are regulated financial institutions.

As of 2003, ACCIÓN's partner programs operated in 13 countries in Latin America and the Caribbean, in five countries in sub-Saharan Africa, and in more than 30 U.S. cities and towns. ACCIÓN, in its early years, exemplified the entrepreneurial phase of the model from start-up to experimentation and evaluation. Since 1973, their growth pattern has been a series of reinventions and expansions. Key components have been strategies to increase capital, implement a degree of standardization throughout the network with regard to policies, procedures, and

underwriting, and build an organizational infrastructure that supports expansion.

**Banknorth** presented an interesting case of an organization in the growth and expansion phase. Broader geographic reach was the initial driver of the bank's determination to grow, but its expansion was also in reaction to national banks entering the market.

Banknorth followed a dual strategy for growth and expansion acquiring small financial firms and developing new products. With every acquisition, the bank developed a more standardized process for integrating not only acquired assets, but also management and new product lines. Banknorth acquired the largest insurance agency in Maine, as an example, but relies upon local knowledge and expertise to run the business.

Eventually, the bank integrated all of its acquired entities under a single charter. As the model suggests, capital is essential to growth to scale. Banknorth's capital came from internal earnings and issuance of stock. The bank used its stock to acquire other financial services companies. The capital base grew from \$50 million to \$1.7 billion. With standardization, capital, and ongoing infrastructure development to support the expansion, Banknorth has grown to over \$20 billion in assets.

#### C. The Industry Level

#### 1. The Model

While organizational capacity to plan for and pursue growth affects scale, at some point in its growth an organization must acquire outside capacity. Industry models for scale involve actions and outcomes that cannot be achieved other than through collaborative efforts.

Different industries have different structures and it is not possible to articulate a generic industry model. (The diagram and case studies at www.aspeninstitute. org/scalecasestudies describe the process in one case: the Bank of America Visa example.) Nevertheless, there is value in identifying general outlines of the model for discussion purposes. We began by looking at the relationships among different actors in an industry, their respective roles, and their relative power or influence. The value of the model lies in its illustration of the varying characteristics of an industry based on the relationship and influence of the players.

It is often the case that the most important players in an industry determine the dynamics of the industry. We did not include the critically important, but secondary role of suppliers and vendors in our discussion. Overall, we identified five regularly occurring actors in industries:

customers; industry members; investors and funders; policymakers/regulators; and trade associations or other industry intermediaries. The typical activities or

services of each actor are listed next to or underneath the actor's box along the lines of relationship to another player in Diagram 4. For example, the relationship between customers and industry members includes the exchange of products and services, as well as data on purchasing patterns, whereas customers look to policymakers and regulators for consumer protections.

Using these five actors, we developed three potential industry structures that reflect the dynamics found in the cases:

- A model dominated by large corporate players
- A model populated with a significant number of small players and a limited number of large players
- One for the CDFI field, which consists of mostly small players

Industry Structure 1: In the dotted-lined box is an industry model where the dominant interaction is between the customers who drive demand for products produced and sold by corporations. There is also a temporal aspect to the model; the corporate-customer dynamic dominates the early phase of the industry's development, but as the industry grows, the investor's group may influence the structure of the industry more by the types and amounts of capital they provide. Together, these three players affect the range of products to be offered, the growth and expansion of organizational capacity to deliver product, the pricing, standards and product protocols, and the development of additional products that meet new customer needs. Within this model, trade associations play a relatively minor role, and such an industry may or may not be subject to strict regulations.

**Industry Structure 2:** In the thick-bordered box is an industry where the dominant interaction is between the smaller industry members attempting to deliver products and services to **customers** while competing with larger, better capitalized, and better known members of the industry. In this setting, the smaller firms look to the trade association or **industry intermediaries** for assistance in delivering products and services on a competitive basis relative to the large players in the industry. The formation of cooperative networks and other industry intermediaries can play a critical role assisting small players in meeting customer needs profitably. The investor/funder relationship varies and is direct to the corporation with large players, but is indirect and agglomerated through the industry intermediary for smaller players. Policymakers and regulators may or may not play important roles.

Industry Structure 3: In the dash-lined box is an industry with many small players where the dominant interactions are among the investor/funders, regulators, industry members, and industry intermediaries/trade associations. This model characterizes the CDFI industry

where the relationship between the CDFI and its funders and regulators can drive the industry dynamics more than the relationship between the CDFI and customer, the ultimate beneficiary of its productive activities.

The most remarkable hypothesis to come out of this industry model is that there is a disconnect between members of the CDFI industry and customers when subsidy becomes an important component of successful product delivery. Rather than having a direct relationship as in the other two structures, it appears that the role of subsidy disrupts the customer interface focusing attention on investors/funders and the regulatory process. Because the target market consists of a mostly low-income population that cannot fully afford the goods and services provided, the CDFI is forced to look elsewhere to cover its operating expenses and support continued delivery of its products.

Another important dynamic emerges among growing organizations and their relationship with trade associations and other industry intermediaries, which changes over time. In the early stages of development (the entrepreneurial stage of the previous organizational scale model), small organizations are often fairly self-sufficient as they seek to meet and satisfy customer needs. It is only when they begin to pursue growth that internal systems are challenged and organizations begin to look outside for support to assist in their growth and development. For example, at very small sizes of operations, community development credit unions are fairly self-sufficient, yet their impact is limited because they don't offer a full range of products or serve a lot of people. Also, their

interaction with the trade association and other intermediaries may be limited, possibly only to attendance at annual conferences.

Once they decide to grow, however, the relationship with the industry intermediary expands and often includes discussion of issues such as capitalization, organizational structure, strategy, and other fundamental aspects. At some point, organizations reach a size where they have the relationships necessary to support continued growth, with, one hopes, a higher level of impact. And the relationship with the end customer can become closer and more direct.

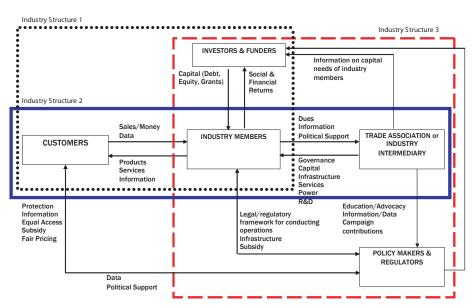
A critical issue raised by this industry model is the ability of the trade associations/industry intermediaries to provide the full range of services needed by industry members as they grow.

#### 2. Illustration of the Model

**a.** The **Visa** case study demonstrates how Bank of America ultimately became the driver of a new industry within consumer finance, the credit card industry. In 1958, the bank piloted this product in Fresno, California, a town of 250,000, 45 percent of whom were bank customers. Obtaining merchant buy-in was essential to success, but on a small scale was relatively easy. As it expanded to additional markets, the bank needed to maintain the support of two key constituents: customers to use the cards and merchants to accept them. As the product was rolled out to more geographic areas, the bank developed partnerships through licensing arrangements with other banks, thus allowing for broader use of the card beyond the market reach of individual banks.

As the industry grew, the bank was compelled to expand the key constituencies from customers and merchants to include licensees. After less than a decade, the card had wide distribution, but was increasingly encountering obstacles. In addition to the challenges of operating without formal operating guidelines or means of sharing information between partner banks, there were technical problems such as, inter-bank clearance procedures – the

#### **Diagram 4: Industry Model**



means by which a bank in Ohio could handle the card purchase of someone visiting from California.

To expand the market for the product and reach scale, a member-owned company was formed that licensed access to the system and the Visa name to participating banks across the country. Bank of America was responsible for much of the industry's initial infrastructure and the widespread roll-out of credit cards. With the creation of Visa, the constituency base included not only the customers and merchants, but the member banks and investors in the company.

**b.** Unified Western Grocers (UWG) resulted from the merger of two West Coast cooperatives and now serves independent grocers throughout the western United States. UWG is an example of how thousands of small-scale institutions can pool resources and compete with larger companies.

In this industry structure, a trade association or intermediary helps smaller members compete with industry leaders. The solid box in Diagram 4 reflects this relationship between customer, small-scale industry member and trade association/intermediary. UWG provides governance, capital, services (including R&D), and infrastructure to industry members. Since many small industry members have problems accessing capital markets, an industry intermediary such as UWG can act as a bridge. UWG also assisted industry members in dealing with a radically changing customer base.

# D. Conclusions about the Three Models for Achieving Scale

Despite the complexity inherent in each model for achieving scale, it is important to focus on the bigger picture—the relationship between each scale model. The research suggests that successfully achieving scale at the product level is a necessary precondition to the possibility of achieving it at the organizational level. Also, there must be a robust set of organizations actively delivering similar products and services prior to successful scale up at the industry level.

Across the case studies, several themes emerged that represented clues to successful scale up. A number of regularly repeated "key success factors" helped organizations get to scale:

- 1. Projected profitability of new products was a primary driver of product development; the ability to produce a diversified yet complementary set of products was critical to achieving scale.
- **2.** Demand for services or a clear market gap also represented primary drivers in determining which products and services to scale up.

- **3.** Geographic expansion was central to generating sufficient volume of transactions to reach scale.
- 4. Significant investments in infrastructure were crucial to successful growth. Investments often increased integration of operations and facilitated product development.
- **5.** Investments in technology often led to increased efficiency and cost savings.
- **6.** Companies partnered with organizations that had specific knowledge or expertise in an area that the growing organization did not, or where the partner produced a needed component of the product or service the company wished to provide.
- **7.** At strategic points in the growth and scale process, growing companies raised significant capital, often in the tens of millions or more, to further the growth process.
- **8.** Several organizations in the study changed their legal structure to accommodate future growth.
- **9.** The regulatory or policy environment can play a central role in driving and/or facilitating expansion and growth to scale.
- **10.** Successful organizations recognized that different management skills are needed at different points in the growth process, and accessed the requisite skills through a variety of means.
- 11. The ability to adapt to changing market conditions in a timely manner was critical for organizations to survive and grow.

The table on pages 14 and 15 links the lessons to key points found in the six case studies that provided the illustration to the models appearing above. In the diagrams and case studies at www.aspeninstitute.org/scalecasestudies, a table with a complete set of lessons, including the remaining four cases studied can be found. In each, the left hand column offers the lessons while the names of the organizations are aligned along the top row and the information drawn from the cases displayed in the resulting grid.

# Section V. Tactical Approaches to Achieving Scale: Lessons for CDFIs

The challenge before the CDFI industry lies both in deepening our understanding of the three models for scale and in identifying the specific steps that need to be taken to move the industry forward. The industry must develop strategies to support growth and development at each level of the scale effort.

A valid question is: Where are the practical points of intervention that will move the industry forward? This section presents a more detailed description of the

lessons drawn from the cases that suggest tangible steps toward greater scale in the industry.

Lessons 1 and 2: Projected profitability of new products was a primary driver of product development; the ability to produce a diversified yet complementary set of products was critical to achieving scale. Demand for services or a clear market gap also represented primary drivers in determining which products and services to scale up.

In most of the for-profit cases, product profitability, not size or scale, is the driver for implementation of new products and services. Product profitability as a driver for developing products and services generally relies more on product "pull." In successful cases of reaching scale, the company identifies and quantifies market demand for the product or service, either through extensive data collection and analysis, or familiarity with specific market segments gained through past experience in serving these segments. The anticipated demand and use of the product prompts experimentation, innovation, and pilots during which market demand can be fully tested through customer feedback loops prior to roll-out. In this instance, market research is an inseparable component to experimentation, testing, and innovation.

Product development in community development finance is often driven less by demand and more by need in the community. The approach often involves a product "push" model where CDFIs see a need for certain services in

their communities (e.g., charter schools or child care centers) and proceed to create financial products to meet

Market research beyond simple needs assessment and based on a thorough understanding of customer needs is essential for developing scalable, profitable products.

those needs. Products are delivered to low-income communities through a process designed to educate the consumer about the value of the product or service, but not designed to collect additional data for determining the characteristics of customers, or extent of the market opportunity.

Rarely do CDFIs evaluate products to the extent described by firms in the product scale model. The product development process engaged in by most CDFIs only occasionally reaches the level of complexity described in the model. CDFIs, therefore, rely upon the market knowledge of staff and board members. This approach serves some organizations well, though the narrow focus on a local target audience may limit the organization's ability to see broader market opportunities and reduce the potential of the organization to reach significant scale.

In addition, when creating the product and defining the critical product attributes, CDFIs most heavily weigh

factors that make the transaction affordable to the borrower and moderately weigh factors that lead to cost recovery. Product pricing, however, must move beyond cost recovery to include a

Not all products must be profitable, but the overall product mix must be profitable if a CDFI is to be sustainable. Product mix and profitability is under-studied in the development finance field.

healthy profit margin that ensures financial stability and the opportunity to offer the same product the following year.

Product profitability directly impacts the level of subsidy required to operate the organization on an ongoing basis. While not every product has to contribute to an organization's bottom line profitability, at least some of them must if the organization is to be sustainable. Product mix and profitability is under-studied in the development finance field, and more research is needed to help organizations develop a more sustainable product mix.

While an unprofitable product mix may be sustained through

A principal barrier to scale may be the inefficient use of subsidy.

subsidy at a small scale, as the organization and product lines grow, so does the subsidy required.

For example, a \$2 million loan fund that requires an annual operating subsidy of \$300,000 may dependably raise this amount from its current set of funders. If the loan fund grows to ten times that size or \$20 million, the required operating subsidy will also increase. The fund may not have to raise \$3 million (ten times the original amount of subsidy) due to increased efficiencies, but having to raise even half that amount may prevent the organization from achieving its growth objectives.

Clara Miller explores the role that growth has on the capital structure of nonprofit organizations and introduces the concept of core versus subsidy businesses. Growth in the core business, even when driven by grant support,

without growth in the subsidy business, can place the overall institution at risk.<sup>3</sup> Thus CDFIs, despite successful fundraising, may be at their most

CDFIs, despite successful fundraising, may be at their most vulnerable during and immediately after high growth periods.

vulnerable during and immediately after high growth periods.

Table 1: Lessons from the Case Studies Part 1\*

Lesson or Theme	7-Eleven, Inc.	Banknorth Group, Inc.	Allied Capital and BLX	ACCIÓN	VISA	The Reinvestment Fund
1. Product Development and/or Acquisitions	New product introduction based on profitability potential within market niche.	Product diversification and enhancement was primary factor contributing to growth.  Profitability was driving force in new product introductions. Gained management talent through acquisitions.	Enter new lines of business only where significant profit potential exists and exit where margins are shrinking. Growth secondary goal, product profitability and risk management primary goals.	Detailed product development process ensures that new financial products meet a real market demand and are profitable.	This product consolidated several bank loan and credit products into a simplified cost-effective system.	Product development grows out of experience base: asset-based lending (housing, commercial real estate) to business lending and then higher risk venture investing.  New products added based on reasonableness of risk profile.
2. Demand/Market Opportunity	Significant demand for check cashing for banked and unbanked. Location is key.	Better serve customers; compete head-on with larger regional banks.	Value added business in financing what other financial institutions would not.  Offer broad range of financial products, but emphasis (push) based on market conditions and opportunities.	Three billion people in the world live on \$2 a day with few options for employment. Many start small enterprises to make a living, but lack capital to grow these nascent businesses.	Creation of a universal credit device: widely accepted, provide full identification and bank authorization for purchases.	Wealth creation and poverty alleviation for low-income individuals and communities in 12 counties of the Delaware Valley region.
3. Geography	Staged introduction of new product into stores with high volumes of money order business.	Broader geographic reach was primary factor contributing to growth.	Bulk of Allied's lending initially on the East Coast, then expanded nationally in the mid 1970s.	Created new affiliates and partnerships in different geographies to meet demand for services.	Broad geographic acceptance of Visa card was critical to profitability and success of venture. Geographic coverage achieved through partnering with banks across country.	Expanded targeted geography from primary 9-county to 12-county region spanning Pennsylvania, Delaware, and New Jersey.
4. Infrastructure	Critical to success.  Purchased from technology partners, not developed internally.	Had to integrate acquired businesses and reconcile cultures. Integrate management, transaction processing, personnel, and lending systems across formerly independent organizations. Improved with each acquisition.	Investments in infrastructure and system upgrades at particular points of rapid growth critical to long term success.  Consistent underwriting maintained through corporate credit committee, with credit policies carried out at operating division level.	Designed to support affiliate MFI operations & raise capital (both loan guarantees & equity investment). Created "resident advisor" positions in 20 countries to deliver more in-depth TA.	Infrastructure necessary to clear transactions, operate the system, share information, and resolve problems could not be created by any one institution.	Centralized loan administration and processing. Written policies for underwriting and lending by financial product. Tiered loan loss reserves based on risk profile of loan product and proportion in portfolio.
5. Technology	Investment in technology leads to efficiency, cost savings, and convenience for customer.	See above.	See above.	Adapting credit scoring tools & data mining to microfinance.  Created ACCIÓN  PortaCredit™ software for use of handhelds by loan officers in the field.	Technology was central to success of card. Once initial system is up and running, continued investment in upgrades is required.	Information and technology plan developed to upgrade information systems to provide all staff access to information on borrowers and investors.

<sup>\*</sup>For lessons from remaining case studies go to www.aspeninstitute.org.

6. Partnership	Strategically selected to enhance business success; e.g., financial technology partners. Avoid vertical integration.	Any partner of strategic importance was acquired.	BLX, a portfolio company controlled by Allied Capital, reaches into underserved markets by partnering with groups representing the target constituency.	Partner with individuals and organizations to provide TA at an affordable price to entrepreneurs. Partner with local banks through Bridge Fund, which provides a guaranty to leverage bank resources.	All banks in system.	Bank partnership through "Collaborative" that organizes market for lending for affordable housing: leverages resources and positions TRF as industry leader.
7. Capital Sources and Requirements	Increased significantly at each stage of product development.	Earnings, issuance of new stock, use of existing stock for acquisition.	Capital raised through frequent offerings to mainstream capital markets (100 million shares outstanding on NYSE). Utilize different, often innovative, structures (e.g., REITs) to raise money.	Financial sustainability and profitability must be pursued alongside growth otherwise, the larger the organization grows, the greater the funding gap.  Self-sufficiency is difficult.  No more than 1% of the estimated 7,000 microllenders are self-sustaining.	Earnings, initially BofA and then by member banks at later stages of development.	Created task force to develop approaches to increasing access to capital for the organization. Looked at outside sources (especially individuals) as well as improved operating revenues.
8. Organizational Structure	Not raised in case study.	Shifted organizational structure from limited savings bank to commercial bank charter to accommodate growth.  Integrated all acquired entities under a single bank charter.	Restructured company from five affiliated to a single corporation to facilitate growth and satisfy investor base.  Non-bank structure of BLX has helped attract minority customers who were uncomfortable with banks.	ACCIÓN changed the structure of affiliate PRODEM from a nonprofit to a commercial bank, Banco Sol, to access larger pool of capital.	Created a new institutional structure: non-stock, member-owned company operating on a not-for-profit basis.	Restructured Collaborative into syndicated credit facility to lower its cost of capital.  Created organizational subsidiary depending on its role and financing needs; e.g., limited liability corporation to raise venture capital funds for business investing.
9. Regulation/Public Policy	Not raised in case study.	Able to make acquisitions and enter new lines of services (e.g., insurance) because of bank deregulation.	Its business development company structure provided a tax incentive.	Not raised in case study.	Banking laws limited lending activity to one state. This forced BofA to partner with banks in other states in order to expand their market.	Existence of the CDFI Fund helped TRF grow through capitalization.
10. Management	Gaps in management expertise addressed through partnerships above.	Management expertise added through acquisitions.	Selectively brought in new people to add management and other skills as needed.	Success of MFI partners heavily relies on local management.	Specialized payment system required hiring of managers knowledgeable about all aspects of the system.	Key issue was freeing CEO of day-to-day management tasks so he could focus on corporate growth strategy.  Recruited needed expertise at board and staff level.
11. Adaptive Ability	Expanded convenience store concept to include financial services in response to customer demand.	Flexibility, vision, adaptive management.	Regularly changes product mix in response to market conditions.	Maintains mission-driven focus, but embraces ongoing change in organizational structure and product mix, using business-like approach for social objectives.	Moved decisively to retool the credit card product, quickly dropping unprofitable merchants and delinquent accounts.	Early identification of market opportunities critical to success.

## Lesson 3: Geographic expansion was central to generating sufficient volume of transactions to

reach scale. It was also the case that the scaling

up of a product involved expanding its availability to new markets or geographies as well as developing

Scale cannot occur without sufficient geographic or programmatic scope.

complementary products or services. Geographic expansion was fundamental to the business model for both Banknorth and ACE Cash Express. In the case of Banknorth, expansion was achieved principally through acquisition, while ACE employed both acquisition and new outlet opening.

In those instances where an organization has a profitable set of products, expanding the market for the sale of those products is a critical factor in getting the organization to scale. Yet, the geographic expansion of a community development organization's service area is often at odds with its original mandate and with funder desires. The organization must resolve the conundrum of having to expand geographically to reach scale while still meeting local needs to retain funding. There has been expansion of some organizations' service areas, but few industry-wide examples exist.

Lessons 4 & 5: Significant investments in infrastructure were crucial to successful growth. Investments often increased integration of operations and facilitated product development. Investments in technology often led to increased efficiency and cost savings.

The business model for organizations studied required a relatively complex coordination of productive activity across several lines of business, each with

In getting to scale, products and services must become more standardized to facilitate their delivery through infrastructure.

a range of product offerings, often delivered through multiple departments. In every case study, there was a significant and well-planned series of investments in infrastructure and technology.

Infrastructure consists of the base systems and resources available to an organization that enables it to conduct business. The language of "creating" infrastructure is relatively foreign to the nonprofit world, yet the existence of infrastructure is a benchmark for the widespread implementation of an idea.

In getting to scale, products and services become less idiosyncratic and more standardized. They can no longer depend on one or two experts, but must be able to be delivered by anyone anywhere (see the ACE Cash Express case explaining their software interface). Infrastructure

and technology facilitate the delivery of multiple products to a customer, assist in cross-selling of products, maintain quality production, inform customers and employees that interact with customers or who need information to complete their part of the production process. These functions may be handled within the company, between the company and a vendor, or with multiple vendors handling discrete functions.

CDFIs are generally vertically integrated institutions with all financing functions performed in-house. It has been difficult for CDFIs to develop specialized expertise

across the many functions required in an increasingly sophisticated industry. This has limited the range of services available to low-income

An industry of small, vertically integrated institutions with limited resources cannot be expected to scale up solely through the growth of individual organizations.

communities and the growth of the CDFI field. One way to address this issue is through investment in infrastructure. Appropriate infrastructure would: 1) provide support for CDFIs across a range of financing activities and instruments (secondary market transactions, institutional rating systems, new product development, etc.); 2) develop useful technology (for portfolio management, accounting, internal systems and procedures, communications, marketing, etc.); and 3) generally broaden the range and increase the sophistication of the financial product and service mix offered by individual CDFIs.

Unfortunately, more commonly CDFIs focus on development and testing of new products and programs. Some attribute this

to funder fatigue or a funder's constant desire for innovation, but the consequences can be serious. Very little investment and energy goes into

The principal focus in the CDFI field is toward the development of new products. Scale cannot occur without significant investment in infrastructure and technology.

the thoughtful development of infrastructure for CDFI organizations. By contrast, the private sector regularly invests in infrastructure because the rate of return from increased efficiency and sales volume translates into increased profits.

As Miller notes, "In the business sector, profits are used to fund working capital and other growth needs. During growth or start-up, businesses budget for unprofitable years, sometimes several of them, and have tools to plan

for and fund these deficits. With these planned deficits, the business is investing to build the market and infrastructure it needs to

CDFIs cannot finance infrastructure from future profits and rarely are able to obtain outside capital that supports infrastructure development. succeed. Among nonprofits, profit margins are frequently thin, discouraged, or simply prohibited. Both government contracting and nonprofit culture discourage the development of operating surpluses or induce nonprofits to hide them."<sup>4</sup>

CDFIs cannot finance infrastructure from future profits and rarely are able to obtain the outside capital that truly supports infrastructure development throughout the entire operation. Although a series of grant funds can be raised for the design, development, and construction of infrastructure, the relatively limited amounts build only a certain amount of infrastructure. Even the most significant source of capital for the field in recent years, the CDFI Fund, is increasingly product-driven and concerned less with overall business strategy and more with a few measurables. The efficiency benefits produced by investments in infrastructure, however, can reduce the amount of subsidy needed per transaction extending the life of this limited resource, expanding the range of services that can be provided, and potentially increasing impact.

Technology upgrading is a typical infrastructure investment to improve operational efficiency, and reduce costs. To make meaningful strides toward shared technology platforms, the industry will have to address several questions. What is the pallet of business technologies that are available? What is needed by the development finance industry, or by different CDFIs? How willing are funders to invest the significant dollars needed to bring the industry into the 21st century?

Lesson 6: Companies partnered with organizations that had specific knowledge or expertise in an area that the growing organization did not, or where the partner produced a needed component of the product or service the company wished to provide.

Partnerships occurred most frequently where an organization did not have the technology or could not construct the infrastructure to

Organizational competency, capacity, and compatibility, should be the key to identifying strategic partners.

succeed in a particular line of business. Thus, the partners provided a key component enabling the organization to deliver a product or service at scale.

The challenge to identifying an appropriate partner lies in clearly understanding one's organizational strengths, weaknesses and needs. CDFIs often focus on identifying partners with similar values and commitment to social mission. While important, the central criteria should be the capacity and capability of the partner. These partners must have the required technical capacity, sufficient infrastructure, an audit process that ensures quality, a proven track record, the ability to analyze and correct

problems as they arise, and adequate capitalization and staying power.

One challenge to structuring partnerships in the field can be the relatively small size of CDFIs in contrast to a larger and more powerful partner. The impression is that small institutions may operate without the level of The relatively small size of CDFIs can be a major challenge in partnering with larger, more powerful private sector organizations who may perceive the limitations of small organizations as a lack of sophistication, professionalism, and timeliness.

standardization, infrastructure, and even professionalism to which a large partner is accustomed. For private sector companies, the ideal CDFI partner is one with sufficient scale of operations, organizational stability and sophistication, credibility, and the capacity to implement product sales and growth at the rate needed by the partner, anticipating and/or addressing problems in stride.

# Lesson 7: At strategic points in the growth and scale process, growing companies raised significant capital, often in the tens of millions or more, to further the growth process.

Capital requirements for getting to scale are significant, occur at each level, and increase from the product to organization to industry levels of analysis. As the product model indicated, each critical step from research to pilot and ultimate roll-out requires progressively more investment. The ability to take a product to scale can mean a commitment to invest millions of dollars. Organizations also require additional resources for critical investments in infrastructure, which will result in greater efficiency.

In the 7-Eleven case, the capital needed to develop the V-Com increased by multiples of ten at each stage of product development. Banknorth used a combination of internal earnings, existing stock, and issuance of new stock to purchase new lines of business and expand operations.

The models point to several under-funded areas essential to the future of the CDFI industry and its potential to reach scale. Among these are:

- Market research to understand demand for new and existing
- products and market trends
- Patient capital from funders that understand the

Not only are the current amounts of capital inadequate for scale-up, but the types of capital available can be counter-productive to growth.

R&D process – CDFIs often fear the repercussions from funders for not proceeding with proposed products, even when the R&D process legitimately –

- and successfully leads to a decision not to pursue a product
- Infrastructure development, both at the organizational and industry level

## Lesson 8: Several organizations in the study changed their legal structure to accommodate future growth.

At certain points, organizations can outgrow their initial organizational or legal structure. Several of the successful organizational scale cases reached certain points at which they changed their legal structure, established related or affiliated businesses with more flexible structures, or consolidated multiple affiliates under one structure. All of these shifts facilitated future growth and development.

Banknorth shifted its structure from a limited savings bank to a commercial bank charter to accommodate growth, and thereby integrated all acquired entities under a single bank charter.

VISA created a new institutional structure: a non-stock, memberowned company operating on a not-for-profit basis that

The constraints to growth inherent in the current legal structures under which the CDFI industry operates need to be systematically researched and explored.

extended its reach in the market by attracting a greater number of bank members.

ACCIÓN transitioned several of its affiliates from nongovernmental organizations to regulated bank holding companies. The structure allows each bank to collect deposits and fuel its microlending activity.

Allied Capital restructured from five affiliated businesses to a single corporation to consolidate its capital, satisfy its investor base, and facilitate growth.

CDFIs utilize a range of legal structures from nonprofit to for-profit. There are "best practices" around more complex structures to support growth, but the actual lessons from these experiences are limited and seemingly driven by circumstances unique to an institution. A great deal more information about how and why CDFIs might shift structures is needed.

# Lesson 9: The regulatory or policy environment can play a central role in driving and/or facilitating expansion or growth to scale.

Regulation and the policy environment can affect CDFIs dramatically.

Certain policy initiatives have resulted in major growth and capacity for CDFIs:

■ The low-income housing tax credit fueled the growth of millions of units of affordable housing by providing a consistent source of funds for development.

■The Community
Reinvestment Act
(CRA) ensures
that mainstream
financial institutions
remain engaged
in low-income
and underserved

Policy and regulation is a major driver in the CDFI field. Policy initiatives must focus on supporting organizations, not merely product development or delivery, to promote scale-up.

neighborhoods. Often banks convinced that they cannot serve an area or community profitably invest in CDFIs that provide capital for the financial services they cannot directly undertake.

- The founding of the CDFI Fund at the U.S. Treasury Department has provided investment of millions of dollars in CDFIs working to improve low- and moderate-income communities.
- Regulated CDFIs such as community development banks and credit unions raise billions of dollars of capital in the form of deposits, some locally, some from investors outside the community, to be reinvested in the communities they serve.

Changes in policy can be the most effective mechanism for adjusting the landscape within which firms operate and provide the necessary stimulus for economic activity that might not otherwise be undertaken by financial institutions and other private players.

# Lesson 10: Successful organizations recognized that different management skills are needed at different points in the growth process, and accessed the requisite skills through a variety of means.

The research showed that successful organizations either grew management capacity internally, retained the skills in businesses acquired, or brought in new skills and expertise at each stage of development. While they accessed management skills in different ways, they all shared a common focus on acquiring the management skills necessary to successfully navigate each stage of development.

Banknorth acquired management skills and expertise through acquisitions, retaining existing personnel to manage these new lines of business. This practice not only expanded their lines of business, but also the breadth of management skills and expertise within the company. The Reinvestment Fund strategy focused on consistently removing the CEO from managing day-to-day operations by bringing on individuals with operational expertise. This enabled the CEO to focus on strategic decisions for the organization.

The CDFI industry requires a diverse range of skills and expertise in management and staff. Many CDFIs, however, are constrained by limited management capacity and

must develop or hire the management talent they need to achieve scale.

Training programs across the industry are often too general and do not address the expertise needed at each stage of product Operational expertise is critical for scale-up. CDFIs must have a strategy for acquiring, attracting or training individuals to have appropriate skills at each stage of development. This may require significant up-front investment.

development and organizational growth. Some trade associations have begun developing more specialized training for their members, but it is challenging to deliver at diverse organizational size and skill levels.

# Lesson 11: The ability to adapt to changing market conditions in a timely manner was critical for organizations to survive and grow.

"In reality, change is the norm and stability is an aberration." <sup>5</sup> In the past few decades, the speed at which market conditions shift has increased with each advance in technology. More than 60 years ago, economist Joseph Schumpeter described the capitalist process as "creative destruction," where the very nature of market evolution is to weaken some companies while creating opportunities for others.

In the financial services industry today, the ease and

convenience of service is a major component of success. Low-income communities also demand convenience. A community lender that pursues an outdated model for assessing risk

A new breed of financial service providers are delivering services to low-income individuals using a business model that emphasizes convenience and generates profitability.

and delivering capital may no longer be competitive when market conditions shift.

One of the many major shifts in the market is the increased availability of capital going into low-income communities. Some of the capital providers are considered predatory. The threatening dynamic is that this new breed of financial service provider has developed a business model that allows it to deliver credit and other financial services in a manner responsive to the needs of low-income individuals, offers a product mix and pricing structure that generates profitability, and has invested in an infrastructure that allows convenient access to services.

CDFIs tend to respond more quickly to shifts in policy than to changes in the market, yet every organization studied took advantage of or successfully responded to changing market conditions. More research is needed into the changing nature of market gaps and the potential for CDFIs to effectively address emerging financial needs.

# Section VI. Conclusion: What the Research Reveals

1) If achieving scale in the sense of reaching larger and larger numbers of people is truly our goal, our thinking must shift from the current focus on product innovation to product delivery and from developing products to developing organizations and the industry. The funding environment must parallel these shifts.

Scale is often pursued as a means of increasing the impact that development finance investments have on low-income communities. Scale, in this context, is defined by the volume of product delivered, and many funders spend time counting the number of loans made or housing units constructed. By only considering the scale effect and its associated demands at the product level, the field severely limits its ultimate impact. Expanding our focus to include the organization and industry level dynamics can contribute useful insights for our long-term success.

In its pursuit of impact, however, the field cannot expand indefinitely the amount of product an organization delivers without scaling up the organization. Organizations need a well-developed set of standards, procedures, and infrastructure for producing products. Current public sector and foundation funding streams may actually constrain the scale-up of organizations by limiting the use of funds to enhancing product affordability and promoting innovation and new product development—none of which speaks to the development and strengthening of the organization's long-term viability.

Similarly, paying attention to scale effects at the industry level would support greater and more efficient delivery of product. Better delivery will come about by focusing the field on improving standards and infrastructure, resulting in greater volume and ultimately, one hopes, producing a more powerful impact.

Equally important, most for-profit organizations use internally generated revenues/profits to support R&D and investment in the growth and scaling up process. As currently structured, subsidy in the industry targets the product level (for example, LIHTC go to specific transactions to create a specific number of affordable housing units) and ignores the subsidy, or more accurately the cash reserves, required at the organizational level to support growth. This emphasis does not allow individual organizations to build the capital structure they need to grow.

Achieving scale and impact may mean something different or take a different route than originally anticipated. Aside from delivering a product or service at steadily increasing volume, one might think in terms of achieving a significant market share in a target area that is big enough to

influence a market and change the behavior of other actors. This market development or demonstration effect requires further study in order to understand its value and contribution to achieving better development outcomes.

## 2) If we seek to achieve greater scale, we must optimize our use of subsidy.

Subsidy is the scarcest type of capital, and many forms of subsidy appear to be decreasing in availability. The granting and use of subsidy needs to become more strategic.

- Developing market research tools that more effectively differentiate between the needs of different segments of low- and moderate-income customers and the level of subsidy each requires will facilitate more appropriate pricing of products and utilization of subsidy. In the long term, the amount of subsidy per customer can be reduced and overall reach extended.
- Broadening the focus of CDFI services to include more traditional customers would allow for the cross-subsidization of products, an important aspect of any business model that seeks to provide a range of services, not all of which are profitable to its operation.
- Finding an adequate product profitability mix and tightening operations to obtain greater efficiencies will enable organizations to support existing lending and investing activities better. Capital raising efforts targeting future growth must support both these core business activities and needed support services that would otherwise not be possible (counseling, technical assistance, etc.).
- The language of investment conveys more power and a positive sense of value than the language of subsidy. Can we shift the terms of debate from the provision of subsidy to investing for an economic and social return? This should increase both the pool of capital and the investors and link subsidy to the social goods and value added identified.

#### Any strategies for achieving scale in the CDFI industry must address fundamental issues of industry structure.

As indicated in the model above, an industry of small, place-based institutions with limited resources cannot be expected to scale-up solely through the growth of individual organizations. The CDFI industry is composed primarily of small-scale organizations with only a handful that have grown to a large enough size to exert influence in their local or regional markets. And none are of sufficient size to influence the market on a national level or to serve as the industry driver. If the CDFI industry is

going to pursue scale, industry structure becomes more important to that process.

As the industry is currently structured, the pace of organizational growth will limit the industry's reach into the low-income markets targeted by its members. In order to reach more people with value-added services, the industry will have to pursue other means than individual organizational growth.

Two emerging directions for the industry need to be further investigated:

- The development of or access to stronger infrastructure for networks of organizations working collectively to deliver product or influence a market
- Greater integration of the field's activities into those of mainstream financial institutions, focusing on the value added by CDFIs

While the next phase of our research will delve more into these directions, following are some initial observations.

Stronger infrastructure: The case of Unified Western Grocers offers some guidance as to how cooperation among small players can lead to improved economies of scale, better industry-wide infrastructure, and ultimately better competitive positioning and greater influence over the marketplace. For the CDFI industry, which operates on very thin margins, collaboration around collective infrastructure can support a broader range of financial service delivery and improved efficiency. Well designed infrastructure will enable organizations to offer a broader range of services, and increase the sophistication of the product mix and professionalism of the industry. New strategies and ideas that focus on forming stronger networks of interdependence for cooperation among industry members should be researched and tested.

It may not be necessary or desirable to *create* infrastructure in every case. The private sector has made substantial investments in infrastructure and there are instances where CDFIs have outsourced certain functions, effectively leasing the infrastructure they need from third parties.

#### **Greater integration into mainstream financial**

**institutions:** CDFIs owe their existence to a market failure by "conventional" financial service providers in meeting the financial service needs of low- and moderate-income communities. History shows us that community development products and services that show promise of potential profits and scale are often tested in community development organizations and adopted by mainstream financial institutions. This raises two interesting questions about industry structure. First, what are the appropriate roles of CDFIs? The research and development arm of more conventional financiers? A broker of relationships between low-income communities and mainstream

financial institutions? Others? Second, how does one best structure relationships between CDFIs and the mainstream? Regardless of whether the mainstream industry adopts successful community development products and services, those products will undergo tremendous change in their transition to conventional product profitability standards. The heart and soul of community development is ensuring that low-income communities have access to needed services. As the financial services industry continues to evolve, much more research is needed on appropriate industry structure, and critical roles for CDFIs.

#### 4) Growth is perilous.

The current emphasis on growth in the industry seeks to reach more people, tap into economies of scale, increase sustainability, and ultimately have greater impact in the low-income communities we serve. In our zeal, we cannot overlook the fact that smaller organizations are often self-sustaining because of the limited scope of their operations. Despite the fact that product offerings may be limited, the path of growth is not to be undertaken lightly. Organizations that commit to growth must plan carefully and seek sufficient investment to withstand the added pressures that growth brings. Following are a few areas of particular concern for any CDFI pursuing growth:

- Unbalanced capital structure − Rapid growth can drive down an organization's capital base. As assets increase, net worth in relation to total organizational assets declines, creating a less stable capital structure. For CDFIs that have a large percentage of their assets at risk (in the form of loans and investments), a declining capital ratio increases overall organizational risk. In the case of regulated CDFIs, this condition may precipitate a period of friction with regulators. For non-regulated institutions, it may actually limit their ability to attract funders because the organization is perceived as too risky, or cannot meet desired net asset or capital to asset ratios.
- Stretching management Growth requires leadership to develop a new set of management skills. During a period of growth, the CEO will often need to move toward a more strategic or big picture role (see TRF case study); however, this means that the actual operations, now more complex, must be undertaken by experienced operations managers.
- Running ahead of infrastructure For many small CDFIs with limited profit margins, the ability to invest in infrastructure is limited. Thus, many institutions will begin to grow their activities assuming that the business will enable them to purchase the needed infrastructure as they grow. This assumption can have disastrous results if new lines of business are

not delivered in a high-quality manner (reinforcing an unprofessional image), and can raise the potential for neglecting existing lines of business. A CDFI must identify the appropriate infrastructure needed at each level of scale and design a strategy to obtain it. This may mean greater investment in internal systems, or outsourcing of key functions to ensure competent handling at greater volume.

These and other challenges to growth were common across cases, but are not discussed broadly in the current dialogue about growth in the CDFI industry. A more informed and candid conversation about the feasibility, desirability, and potential impact of achieving scale needs to occur.

5) It's ultimately about impact. Achieving scale is only one way to achieve impact, and single mindedly pursuing scale by expanding the volume of product delivered reduces the broader impact of community development interventions.

The relationship between scale and impact is still not clearly understood. On the one hand, scale may be only one way to reach impact. On the other hand, by concentrating primarily on scale and how to achieve it, we run the risk of losing the focus on increasing impact on underserved people and communities.

- Achieving scale is not possible for many organizations in our field, and it may not even be appropriate. Many organizations can and should look at other measures; e.g., the depth of the transformative effects of their work on a group of individuals or a community, or the value-added that they bring as a community player.
- Policy and regulation can affect far larger numbers of individuals or communities than the delivery of a financial product. While the role of policy and regulation has not been a focus of this paper, it is one of the most critical drivers in the CDFI industry, and potential policy solutions to some of the issues raised in this paper should be considered.
- Becoming sufficiently expert, connected, credible, and resourced as an organization to affect an issue or a market is yet another strategy for impact. While an organization has to reach some significant size to have financial clout, it may not be necessary to become an industry of \$500 million or billion dollar institutions to have an impact on poverty and ensure the delivery of financial goods and services to a low-income community.

If impact is the goal, we need to more clearly articulate our theory of change and develop better metrics to measure and track impact that extends beyond scale.

#### **Notes**

1 Moy, Kirsten and Alan Okagaki: "Changing Capital Markets and Their Implications for Community Development Finance," *Capital Xchange*, July 2001; available from www.brookings.edu/es/urban/capitalxchange/article5.htm; Internet.

2 Where profit from one product supports a shortfall in another product in the same portfolio.

3 Miller, Clara, "Hidden in Plain Sight: Understanding Nonprofit Capital Structure," *The Nonprofit Quarterly*, Spring 2003. Subsidy business is defined as the agglomeration of resources, activities, systems, procedures, and protocols enabling a nonprofit organization to raise the funding needed to support its core business(es).

#### 4 Miller.

5 Morris, Langdon. *Business Model Warfare: The Strategy of Business Breakthroughs* (University of Pennsylvania and A-CASA, 2003).

#### **RESOURCES**

Andrews, Nancy O. "Equity with a Twist: The Changing Capital Needs of the Community Development Field." *Capital Xchange Journal*, Washington, D.C.: The Brookings Institution Center on Urban and Metropolitan Policy (April 2001).

Benjamin, Lehn, Julia Sass Rubin and Sean Zielenbach. Community Development Financial Institutions: Current Issues and Future Prospects. Community Affairs 2003 Research Conference Proceedings, Chicago, Community Affairs Division of the Federal Reserve System (May 2003). www.chicagofed.org/cedric.

Bradach, Jeffrey L., "Going to Scale: The Challenge of Replicating Social Programs," *Stanford: Stanford Social Innovation Review*, Spring 2003.

Brody Weiser Burns Consulting. *CDFI Study, Phase II:* Strategies to Increase Community Development Finance, New York, NY: Ford Foundation, 2002.

\_\_\_\_\_\_. 2001. *Increasing CDFI Scale and Productivity.* Ford Foundation, Report II, Ford Foundation CDFI Study, Phase II, Bradford, CT, Ford Foundation (November).

\_\_\_\_\_. 2001. Strategies to Increase Community

Development Finance. CDFI Study, Phase II, New York, NY: Ford
Foundation (July).

Canale, Shaw. *Maximising Board Performance*. Seattle, WA: Cascadia Revolving Fund, 2002. PowerPoint Presentation.

CDFI Data Project (CDP). CDFIs: Providing Capital, Building Community, Creating Impact. The CDP, 2003.

Chutkow, Paul, *VISA: The Power of an Idea.* Visa International, 2001.

Commission of the European Communities. Green Paper: *Entrepreneurship in Europe.* Brussels: "Enterprise Publications," 2003.

Curtis, Lynn A. Lessons from the Street: Capacity Building and Replication. Washington, D.C.: The Milton S. Eisenhower Foundation, 2000.

Davidson, Steve C. *Financial Markets and the CDFI Industry-An Oversimplification*. Philadelphia, PA: National Community Capital Association, 2003.

Dees, Gregory J., Beth Battle Anderson and Jane Wei-Skillern. *Pathways to Social Impact: Strategies for Scaling Out Successful Social Innovations*. CASE Working Paper Series, Number 3, Durham, NC: Center for the Advancement of Social Entrepreneurship (August 2002).

Department of the Treasury. *Community Development Financial Institutions Fund: Fiscal Year 1997 Annual Report.* Washington, D.C.: U.S. Department of the Treasury, 1997.

Doyle, Karen and Jerry Black. "Performance Measures for Microenterprise in the United States." *Journal of Microfinance*, Volume 3, Number 1 (Spring 2001).

Edgcomb, Elaine L. "Marketing Strategies for Scale-Up: FIELD's Grantees Share their Experiences." *FIELD Forum,* Issue 13, Washington, D.C.: The Aspen Institute, FIELD (March 2002).

\_\_\_\_\_. 2000. "New Grant Cluster Focuses on: Achieving Scale." *FIELD Forum*, Issue 5, Washington, D.C.: The Aspen Institute, FIELD (July).

Emerson, Jed and Paul Carttar. *Money Matters: The Structure, Operation and Challenges of Nonprofit Funding.* Boston, MA: Bridgespan Group, 2002.

Gair, Cynthia. *A Report from the Good Ship SROI*. San Francisco: The Roberts Foundation, 2002.

Government Accounting Office (GAO). Community

Development: A Survey of CDFI Organizations' Use of
Performance Measure. Washington, D.C.: GAO, 1998.

\_\_\_\_\_\_. 1998. Community Development: CDFI Fund Can Improve Its System to Measure, Monitor, and Evaluate Awardees' Performance. Washington, D.C.: GAO.

Gravitz, Alisa, Todd Larsen, Patrick McVeigh, Steve Schueth, Scott Stapf and Stephanie Kendall. 2001 Report on Socially Responsible Investing Trends in the United States: SIF Industry Research Program. Washington, D.C.: Social Investment Forum Foundation and Social Investment Forum, 2001.

Kohm, Amelia and David La Piana. *Strategic Restructuring for Nonprofit Organizations: Mergers, Integrations and Alliances.* (October 2003).

Leibsohn, Daniel M. *Expanding Capital Resources for Community Development*. Manchester, NH: Financial Innovations Roundtable.

Liebowitz, Jay and Isaac Megbolugbe. A Set of Frameworks to Aid the Project Manager In Conceptualizing and Implementing Knowledge Management Initiatives. Washington, D.C.: Fannie Mae Foundation, 2001.

Miller, Clara. "Hidden In Plain Sight, Understanding Nonprofit Capital Structure." *The Nonprofit Quarterly*, Boston, MA: Third Sector New England (Spring 2003).

Miller, Tom and Nancy O. Andrews. *Velcro Arms, Teflon Heart: A Paper about Scale, Scope and Impact.* Washington, D.C.: The Aspen Institute, Commissioned by the Affinity Group on Development Finance of The Ford Foundation, 2002.

Morris, Langdon. Business *Model Warfare: The Strategy of Business Breakthroughs*. Philadelphia, PA: Innovation Labs & Ackoff Center for the Advancement of Systems Approaches (A-CASA) (May 2003).

Moy, Kirsten and Alan Okagaki. "Changing Capital Markets and Their Implications for Community Development Finance." *Capital Xchange Journal*, Washington, D.C.: The Brookings Institution Center on Urban and Metropolitan Policy (July 2001). www.brookingsinstitution.org/es/urban/capitalexchange/moy.pdf.

National Community Capital Association. 2002 Member Statistics and Information: Inside the Membership.
Philadelphia, PA: National Community Capital Association, 2002. www.communitycapital.org.

National Community Investment Fund. Retail Financial Services Initiative. New York, NY: PowerPoint Presentation by National Community Investment Fund (January 2002).

Nieman, Kimbra and Malcolm Bush. "Doing Well While Doing Good: The Growth of Community Development Banking, 1992-2001." *Reinvestment Alert,* Number 18, Chicago, IL: The Woodstock Institute (September 2002).

Nowak, Jeremy. "Civic Lesson: How CDFIs Can Apply Realities to Poverty Alleviation." *Capital Xchange Journal*, Washington, D.C.: The Brookings Institution Center on Urban and Metropolitan Policy (March 2001) www.brookingsinstitution.org/es/urban/capitalexchange/nowak.pdf.

Okagaki, Alan. "Windows on the World: Best Practices in Economic Opportunity Strategy." *Entrepreneurial Economy Review*, Volume 7, Number 4, Washington, D.C., The Corporation for Enterprise Development (November 1988).

Okagaki, Alan, Kirsten Moy and Steve Davidson. "Macro-Financial Trends and Their Implications to Community Development Finance." PowerPoint Presentation (July 2000).

Pinsky, Mark. "Taking Stock: CDFIs Look Ahead After 25 Years of Community Development Finance." *Capital Xchange Journal*, Washington, D.C.: The Brookings Institution Center on Urban and Metropolitan Policy (December 2001). www.brookingsinstitution.org/es/urban/capitalexchange/pinsky.pdf.

Plastrik, Peter. *The Art of "Double Bottom Line" Investing In Regional Sustainable Development.* The Bay Area Family of Funds, 2003.

Proscio, Tony and Clara Miller. Rising in Stages: How Steppenwolf Excelled, First on the Boards, Then in the Boardroom, and Ultimately on the Balance Sheet. New York, NY: Nonprofit Finance Fund, 2003.

Rubin, Julia Sass. Community Development Venture Capital: A Double-Bottom Line Approach to Poverty Alleviation.

Community Affairs 2001 Research Conference Proceedings, Community Affairs of the Federal Reserve System (August 2001). www.chicagofed.org/cedric/files/cfmacd\_rubin.pdf.

Rubin, Julia Sass and Gregory M. Stankiewicz. "The Los Angeles Community Development Bank: The Possible Pitfalls of Public-Private Partnerships." *Journal of Urban Affairs*, Volume 23, Number 2, Cambridge, MA: Urban Affairs Association, 2001.

Ryan, William P. *Nonprofit Capital: A Review of Problems and Strategies*. Rockefeller Foundation and Fannie Mae Foundation, 2001.

Salamon, Lester M. editor. *The State of Nonprofit America*. Washington, D.C.: The Brookings Institution Press in collaboration with the Aspen Institute, 2002.

Salamon, Lester M. *The Resilient Sector: The State of Nonprofit America.* Washington, D.C.: Brookings Institution Press and the Aspen Institute, 2002.

Stanton, Gregory M. *Unblocking Obstacles to Capital Markets for Community Development Lenders*. Manchester, NH: Applied Research Center in Community Economic Development (January 2003).

Tansey, Charles D. "Community Development Credit Unions: An Emerging Player in Low-Income Communities." *Capital Xchange Journal*, Washington, D.C.: The Brookings Institution Center on Urban and Metropolitan Policy (September 2001). www.brookings.edu.

Tansey, Charles D., Wayne Marsden and Greg Stanton. *Capital Market Access: Financial Guaranty Enhancement*. Manchester, NH: Financial Innovations Roundtable (November 2002).

The Social Investment Forum Foundation & Co-op *America: Investing in Communities.* Washington, D.C.: The Social Investment Forum Foundation & Co-op America, 2002.

Waterfield, Charles and Jeremy Black. *Microenterprise Support Within Community Development Institutions*. Washington, D.C.: The Aspen Institute, FIELD, 2003.

Weissbourd, Robert. Banking on Technology: Expanding Financial Markets and Economic Opportunity. Washington, D.C.: The Brookings Institution Center on Urban and Metropolitan Policy, The Financial Services Roundtable, and The Ford Foundation (June 2002).

Yago, Glen, Betsy Zeidman, and Bill Schmidt. Creating Capital, Jobs and Wealth in Emerging Domestic Markets: Financial Technology Transfer to Low-Income Communities. Milken Institute, New York, NY: Ford Foundation, 2003.

\_\_\_\_\_\_. 2003. Creating Capital, Jobs and Wealth Emerging In Emerging Domestic Markets: Using Innovative Financial Technologies to Grow Small Businesses in Low-Income Communities. Milken Institute, New York, NY: Ford Foundation.

### Do Hispanic Neighborhoods in Chicago Promote or Hinder Homeownership Opportunities?<sup>1</sup>

#### By Robin Newberger and Maude Toussaint-Comeau

Hispanics are one of the fastest-growing populations in the nation, yet they have one of the lowest rates of homeownership of all racial/ethnic groups. For a large proportion of Hispanic immigrants, particularly those from Mexico and other Latin American countries, housing needs remain critical. Researchers have found that Latino immigrants living in metropolitan areas are much more likely to live in crowded and severely inadequate housing and/or to experience a severe housing cost burden. While homeownership may not be the answer for all immigrants, it is an important aspect of the social and economic adjustment process, and it is often an indication of integration into the U.S. labor, financial, and credit markets.

This article focuses on the Chicago metropolitan area. A phenomenon in Chicago shared by other metropolitan areas is high concentrations of Hispanics in distinct neighborhoods. Seventeen percent of the population across the metropolitan statistical area is of Hispanic origin. By comparison, the Hispanic population in neighborhoods like Pilsen and South Lawndale were 89 and 83 percent, respectively, in 2000. In Rogers Park and Uptown, the percentages were 28 and 20 percent, respectively. Concentrations of co-ethnics have also tended to form in non-traditional locations as Hispanics have dispersed across the city and suburbs.

The question addressed in this article is: whether residential concentration among people with the same ethnicity promotes or hinders the chances of Hispanics to be homeowners.<sup>2</sup> Is homeownership more or less likely for Hispanics who choose to reside in an ethnic location? Determining the validity of these arguments is important in developing place-specific affordable homeownership programs, and attracting and retaining bank branches and other mainstream financial institutions. Relationships with the formal financial sector likely play a role in determining whether households have access to home mortgages

on competitive terms. This question also has bearing on the role of enclaves in the socioeconomic progress and integration of immigrants.

It is not self-evident what might be the effect of ethnic concentration on homeownership. Some researchers have claimed that residents in ethnic enclaves are less likely to be homeowners either because: housing prices are higher in the particular central cities where ethnic groups may be clustered; the housing stock may be limited and of poor quality; or affordability constraints are more of a problem among recent immigrant arrivals. Others have argued that rising housing prices in increasingly dense neighborhoods can encourage homeownership as an investment, and that ethnic networks within enclaves can effectively channel information flows about homeownership opportunities.

The results of the analysis³ suggest that in the case of the Chicago metropolitan area, Hispanics residing in enclaves are more likely to be homeowners than Hispanics living outside of enclaves. The Hispanic enclaves included in this analysis are six Chicago neighborhoods with the largest concentrations of Hispanics according to the 1990 Census. They are South Lawndale (Little Village), the Lower West Side (Pilsen), two communities on the southwest side of Chicago, Rogers Park and Uptown on the north side.

What is it about the Hispanic enclave that promotes homeownership? According to the analysis, an important factor that creates a positive link between enclave location and homeownership is the presence of long-time residents in enclaves who are likely to be homeowners. Enclave residents who moved from another part of Illinois or from another state in the U.S. are less likely to be homeowners than non-transient residents by 14.7 and 32.9 percentage points, respectively.

A series of other factors in addition to enclave location also affect homeownership. In this study, an increase in average home prices in the neighborhood lowers the likelihood of homeownership. A 10 percent increase in home values in the neighborhood decreases the probability of homeownership by 2.4 percentage points. The likelihood of homeownership also rises with years since migration. Individuals who migrated five years or fewer are 27.2 percentage points less likely to be homeowners than those with 11 to 20 years since migration.

Other factors, like citizenship status, education, and English language ability also influence the decision to be a homeowner - even as they simultaneously play a role in the decision to reside in an ethnic neighborhood. It is of interest to recognize the dual influence of these traits on both the homeownership and location decisions. For example, being a naturalized citizen increases the likelihood of owning a home by 4.4 percentage points, although naturalized citizenship status is inversely related to the choice to live in an enclave. Householders with a high school or college education are more likely to be homeowners than householders who did not finish high school, although Hispanics with the most human capital tend not to locate in areas with the largest concentration of Hispanics. Conversely, limited English proficiency is negatively associated with homeownership, but has a positive association with enclave location. Accordingly, citizenship, education, and language skills are important in the homeownership decision, but lower levels (or the absence) of these attributes represent less of an obstacle to homeownership in an enclave environment.

The results of this study underscore the role of long-term residency in an enclave for the creation of a homeowner class. In turn, as other research has demonstrated, a high rate of homeownership is an important ingredient for community involvement, improved property maintenance, and neighborhood safety and security. Survey data gathered on Little Village, one of the enclaves analyzed in this study, confirms that a series of innovative housing and economic development initiatives has contributed to this community's vitality. These findings point to the importance of creating amenities in a community that ensure the attachment of residents to the location, as well as policies that make affordable housing options available.

The study also suggests that enclaves serve as an alternative housing market for individuals with lower levels of education or language skills. If, as the analysis finds, education and language are significant determinants of homeownership, and more recent immigrants have lower rates of homeownership, this makes the case for promoting language training and financial education in immigrant communities even stronger. These types of interventions might facilitate, if not expedite, the process of growth in homeownership among newer immigrants.

#### **Notes**

- 1 This article summarizes research by Maude Toussaint-Comeau and Sherrie L.W. Rhine. Their findings appear in *Contemporary Economic Policy*, Vol. 22, No.1, January 2004, pp. 95 -110.
- 2 The data is based on the Public-Use Micro Statistics (PUMS) of the 1990 census, a period when the concentration of Hispanics in neighborhoods became more noticeable.
- 3 Results are based on an econometric model.

Robin Newberger is a research analyst in the Consumer Issues Research Unit of the Federal Reserve Bank of Chicago. Ms. Newberger holds a B.A. from Columbia University and a masters in public policy from the John F. Kennedy School of Government at Harvard University. Ms. Newberger holds a Chartered Financial Analyst designation.

Maude Toussaint-Comeau joined the Consumer Issues Research group in Consumer and Community Affairs Division at the Federal Reserve Bank of Chicago in June 1998. Prior to employment at the Fed, she taught economics at the University of Illinois at Chicago. Ms. Toussaint-Comeau holds a B.A. in economics from the University of Illinois at Urbana-Champaign, an M.S. in economics from Temple University, and a Ph.D. from the University of Illinois at Chicago.

# **Keeping the Promise: Immigration Proposals from the Heartland**

A Report from the Chicago Council on Foreign Relations



#### By Christopher Whitney

#### **Task Force Overview**

The United States has reached an important juncture in thinking about immigration policy. The past decade's strong growth in immigrant totals, together with the reemerged link between homeland security and immigration and operational shortcomings in the immigration system have made immigration reform a key policy issue. The demographic and cultural transformation of the United States and the policies that govern who can enter and stay will affect all aspects of American life in the 21st century. It is essential for this nation's future prosperity to develop a comprehensive and effective set of national immigration policies that address the security, economic, and social concerns linked to the presence of large numbers of immigrants while maximizing the benefits they provide to the country.

The urgency of this need is particularly felt in the Midwest, which during the last decade has seen a resurgence of its long-established tradition of immigration. Nine of twelve Midwest states had foreign-born populations that grew faster than the national average during the 1990s. While these immigrants are preventing population decline, reinvigorating economic growth, and contributing to cultural diversity in the region, their presence is also creating significant integration challenges that need to be overcome.

To address these issues, The Chicago Council on Foreign Relations convened in September 2003 an Independent Task Force to contribute to the national discourse on immigration policy. Cochaired by former Illinois Governor Jim Edgar, former U.S. immigration commissioner Doris Meissner, and Chicago business leader Alejandro Silva, the Task Force brought together 40 leading figures from the Midwest and beyond to examine the opportunities and challenges of U.S. immigration and develop a report of findings and recommendations on key areas of national policy reform that was released in June 2004, *Keeping the Promise: Immigration Proposals from the Heartland*.

#### The Immigration Landscape

Historically, much of the U.S. economic and social success can be attributed to the contributions of immigrants. Immigration, along with an effective system for managing it, will be even more crucial to the growth, success, and safety of the U.S. society in the future for several key reasons. The country is undergoing a dramatic change in its demographic profile, notably the aging of the nativeborn population. By 2010, a projected 75 million baby boomers will retire. This trend is coupled with the growth in the foreign-born population, which grew by 57.4 percent in the 1990s to 31.1 million. Immigrants accounted for approximately 11.1 percent of the total U.S. population in 2000, compared to 7.9 percent in 1990.

Today's economy is highly dependent on immigrants, documented and undocumented, temporary and permanent. Between 1990 and 2000, the foreign-born in the labor market grew by 76 percent, compared to only 11 percent for native-born. Fourteen percent of the 140 million U.S. labor force, including an estimated six million undocumented workers, is now foreign-born. This percentage is expected to grow as fertility levels for the native-born decline and international integration places greater demands for regional and global labor mobility. Immigrants are concentrated in the job market at the low and high ends of the spectrum. They account for 20 percent of low-wage workers, 50 percent of research and development workers, and 25 percent of nurses and doctors.

#### The Case for Immigration Reform

The United States must have a well-managed, credible immigration system that promotes economic competitiveness and growth, contributes to national security and the rule of law, and strengthens American communities and families. The present system is poorly equipped to satisfy these critical goals. Policy objectives are not well articulated, laws are overly complicated, immigrant integration is largely unaddressed on a federal

level, processes are inefficient, and resources are insufficient to respond to economic needs. There is also a struggle to balance the sometimes conflicting goals of enhancing homeland security and ensuring the timely and efficient movement of people in and out of the country. In addition, the growing undocumented population is creating a disconnect between policy and reality that breeds disrespect for American laws and values.

The United States must make immigration a high national priority to further U.S. prosperity and security in the 21st century. To date, the country has been satisfied with reactive rather than proactive policies. The present realities including the largest influx of immigrants in U.S. history, global economic integration, and the rise of terrorist activity, instead require proactive, comprehensive efforts to reform the U.S. immigration system. It will be critical to take into account how immigration policy intersects with other national priorities: economic interests, education system, and international perceptions of the United States.

#### Immigration Reform and the Economy

The Task Force recommends that immigration be treated as a critical element of economic policymaking and national productivity. The mechanisms of the U.S. immigration system are out of touch with current realities and ill-suited to adjust to economic and demographic trends. New policy initiatives must resolve the problem of the undocumented, add flexibility to the temporary and permanent employment-based categories, and better align immigration policy with economic needs.

The unresolved issue of the undocumented undermines the rule of law, exposes workers to exploitation, limits economic growth, may harm wages of legal workers, and separates families. The large pool of unknown individuals also complicates national security. The Task Force recommends an earned legalization program for the undocumented population that includes an incremental process for earning legal work and residency status.

To be effective, earned legalization must be combined with a properly structured temporary worker program that addresses future labor market needs. Such a program should be focused on industries that have present and forecasted labor shortages, be consistent with labor laws, avoid artificial numerical limits, include visa portability to safeguard against abuses, restore circularity of travel, and include incentives for return.

The Task Force also recommends greater attention to facilitating travel and trade to strengthen the U.S. economy. The U.S. travel industry estimates that foreign visitors spend more than \$80 billion per year in the United States. However, the number of temporary visitors to the United States has dropped since 9/11. The United States admitted almost 28 million temporary visitors in 2002,

a 15 percent decline from the 2001 total. The State Department adjudicated 7.1 million nonimmigrant visas in 2003, issuing 4.9 million. That is a 15 percent decline from the 5.8 million nonimmigrant visas issued in 2002 and a 36 percent decline compared to the 2001 total.

The present system also fails to meet the needs of U.S. businesses, research institutions, and other employers in facilitating the timely entry of skilled students and workers. Economic growth is limited by the difficulty in adjusting immigration status for workers, delays in visa issuance for students and workers, and caps on business visas. Immigration law has placed barriers between the permanent and temporary resident categories. For students graduating with advanced degrees and temporary workers seeking permanent status, the conversion process is difficult. The United States should instead be encouraging such conversions.

American schools depend on foreign students to teach classes, fill labs, and provide financial support. Almost 30 percent of all individuals earning doctorates in science and engineering are foreign-born. A recent study by the Council for Graduate Students finds that fall 2004 foreign graduate school applications have declined by 32 percent compared to 2003. A separate General Accounting Office study found that the current waiting period for student visas ranges from nine weeks to six months, making it difficult for many students who have been accepted to enroll in American schools. If potential students and visitors feel unwelcome or are delayed in receiving approval for visas, the United States will cease to be the destination of choice for the world's best and brightest.

The Task Force also recommends that eligibility for business visas be based solely on applicants' credentials, and not limited by artificial caps. The current labor certification process is widely viewed as time-intensive and ineffective at meeting worker and employer needs. Removal of the caps for business visas should not take away from the totals dedicated to family reunification, diversity and humanitarian purposes.

Other Task Force recommendations include:

- Vigorous enforcement by federal and state governments of workplace protection and labor laws for native-born and immigrant employees alike
- Development of innovative job training programs to ensure that existing U.S. employees and recent immigrants are trained for high-growth job sectors
- Design and adoption of mechanisms that enable employers to comply with the law in their hiring practices

#### Securing the Country

The September 11 attacks irrevocably changed American thinking regarding the link between U.S. immigration

policy and homeland security. For the foreseeable future, security issues will permeate all components of the U.S. immigration system. It is possible, however, to secure both the homeland and the rights of immigrants, visitors, and citizens while maintaining the nation's economic and social vitality. In particular, the Task Force recommends antiterrorism efforts through effective border controls, information-sharing and database integration, and aggressive investigation and intelligence-gathering, including international law enforcement cooperation. This process must include the secure but timely processing of visa applications, treating visa processing as a specialty occupation, and developing partnerships with temporary sponsors.

Congress and the administration must also demonstrate political leadership in the following three areas in particular:

- Educating the American public about the realities of the terrorist threat and the balance that must be struck between security and openness
- Building adequate safeguards into visa and immigration adjudications to restore public confidence, and so that line officials can do their jobs with assurance and with the support of their superiors
- Exercising aggressive oversight of how immigration legislation and policies are used to combat terrorism

#### **Strengthening Communities**

The growth of the U.S. immigrant population, coupled with more countries of origin and settlement destinations in the U.S. make immigrant integration a necessary component of U.S. immigration policy. This is a two-way process involving daily interactions between immigrants and receiving communities as they adapt to each other over time and as newcomers gain the opportunity to participate fully in all aspects of American life. The Task Force strongly urges the development of a national immigrant integration policy.

The goals of an integration agenda should be to encourage civic participation and naturalization, improve English skills, access to health care, and strengthen communities through outreach efforts to educate the native-born about immigrants and immigrants about the native-born. A critical component will be partnerships between the federal, state, and local governments, private sector employers, educational and religious institutions, unions, and community-based organizations.

#### Infrastructural Change

At present, existing laws are enforced unequally. Implementation of immigration policies lack uniformity, promised services are not provided, new mandates receive insufficient funding, information is not easily shared, and multiple actors, including the Department of Homeland Security (DHS) and state governments, are playing key roles.

The Task Force recommends that proposals for immigration reform address organizational and implementation capacity as well as policy reforms. DHS needs sufficient funding and personnel to accomplish its service and enforcement missions in ways that advance broader policy goals, a structure for coordination with other government agencies dealing with immigration, and a transparent and coherent approach for developing and reviewing immigration policies more broadly and resolving interagency disputes.

The Task Force calls upon the administration and Congress to work together in finalizing and enacting backlog reduction plans, including adequate appropriations and infrastructure, in order to meet a six-month processing standard. The number of pending immigration-related applications has reached 6.2 million. Backlogs undermine credibility in, and support for, the immigration system. They separate families for years or even decades, create additional workload and delays in other areas of the system as people wait, and lead to lost business and research opportunities.

#### Conclusion

An immigration system that is in accord with U.S. values, enhances competitiveness, and provides for security is vital for this country's future. It is crucial that there be a bipartisan commitment by the president and the Congress to make immigration reform a priority for action in 2005. Without action, the contradictions and pressures will only increase as the undocumented population grows, processing backlogs increase, certain industries decry labor shortages, refugees languish in camps overseas, and visa applications decline. Only through such legislation can the system regain its integrity and become a tool for responding to changing social, economic, and security realities.

The full text of the report can be found at www.ccfr.org/publications/immigration/main.html.

Christopher Whitney is the director of studies for the Chicago Council on Foreign Relations where he oversees all Council Task Forces, and other study projects. Prior to working with CCFR, Mr. Whitney spent eight years working in the Middle East as a business and strategy consultant for KPMG. Mr. Whitney holds bachelors and masters degrees in Near Eastern languages and civilizations from the University of Chicago.



#### 4th Annual New Partners for Smart Growth: Building Safe, Healthy and Livable Communities

Miami, FL January 27-29, 2005

The program will feature cutting-edge smart growth issues, the latest research, implementation tools and strategies, successful case studies, new partners, and new policies.

For more information, contact Julie Seward at jseward@lisc. org.

#### Diverse Cultures, Common Needs: NeighborWorks Regional Training Institute

Denver, CO February 7-11, 2005

The institute will offer courses for practitioners, board members, and partners in homeownership, affordable housing, and community economic development. Experts, including Henry Cisneros, Dan Kemmis, Mark Drabenstott, and Opalanga Pugh, will provide keynote addresses, and a special symposium on *Transforming Your Organization and Community to Thrive in 2010* will complement the more formal, structured classroom learnings, high-level peer-to-peer networking, and workshops.

For more information, go to www.nw.org.

# Promises & Pitfalls: As Consumer Finance Options Multiply, Who is Being Served and at What Cost?

Washington, D.C. April 7-8, 2005

The fourth biennial research conference sponsored by the Community Affairs officers of the Federal Reserve System. Consumer financial markets channel trillions of dollars of credit to households of varying income levels through a wide range of intermediaries that operate in many markets. How efficiently do these markets operate, and how well are consumers' needs being met? This conference will bring together a diverse audience from academia, financial

institutions, community organizations, foundations, and government to learn about current research on consumer finance. The conference keynote speaker is Alan Greenspan, Chairman of the Board of Governors of the Federal Reserve System.

Registration information available soon.

#### An Informed Discussion of Community-Based Financial Intermediaries: Achieving Sustainability, Scale, and Impact

Chicago, IL April 21-22, 2005

A conference on the future of community development and community development finance. The conference will be geared toward practitioners in the community development finance field including mainstream financial institutions, CDFIs, and other community-based intermediaries; funders; and investors.

Registration information available soon.

# Advancing Regional Equity and Smart Growth: The 2nd National Summit

Philadelphia, PA May 23-25, 2005

Scheduled for May 23-25, 2005, at the Philadelphia Convention Center, the Summit will feature sessions that highlight the important policy, organizing, and capacity building work of groups nationwide committed to advancing social and economic equity in a regional context. Come to the Summit to hear the latest information about the changing face of regions; learn strategies that build power for regional equity, and discuss innovative policy and practice. Unpack the essentials involved in advancing campaigns, policies, and the politics that drive them. The event will review the progress throughout the field and focus our strategic advocacy. We will bring important perspectives from the arenas of business, academic, and public agencies.

For more information, visit www.policylink.org/Summit2005/, or contact Jesse Leon at jesse@fundersnetwork.org.

# FEDERAL RESERVE BANK OF CHICAGO

Consumer & Community Affairs Division

P.O. BOX 834

CHICAGO, ILLINOIS 60690-0834

# RETURN SERVICE REQUESTED

Attention:

Executive Officers

**Board of Directors** 

CRA Officer

Community Lender

Community Representative

Profitwise News and Views is published

by the Consumer & Community Affairs Division of the Federal Reserve Bank

of Chicago

230 S. LaSalle Street Chicago, Illinois 60604-1413

PRESORTED STANDARD U.S. POSTAGE PAID CHICAGO, IL PERMIT NO. 1942