MARRIAGE AND DIVORCE PLATES 493-498

MARRIAGE AND DIVORCE.

PLATE No.

1. Annual number of marriages: 1887–1906.
2. Marriages per 10,000 estimated population for geographic divisions, by single years: 1887–1906.
3. Average annual number of marriages per 10,000 adult unmarried population, for states and territories: 1900.

1. Average annual number of marriages per 10,000 adult unmarried population, for states and territories: 1900 (map).

2. Average annual number of divorces per 100,000 married

population, for states and territories: 1900 (map).

No.

TITLE.


1. Average annual number of divorces per 100,000 married population, for states and territories: 1900.
2. Annual number of divorces: 1867–1906.
3. Average annual number of divorces per 100,000 population, for the United States and certain foreign countries: 1900.

496 Divorces per 100,000 estimated population for geographic divisions, by single years: 1867–1906.

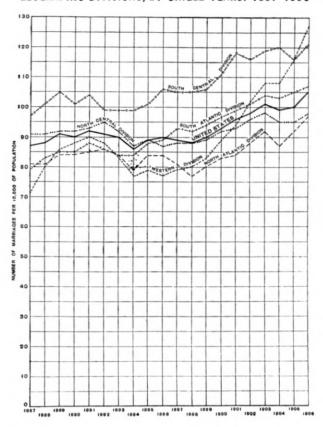
497 Average annual number of divorces per 100,000 population, for states and territories: 1870, 1880, 1890, and 1900 (maps).

Number of divorces granted for certain specified causes: 1867-

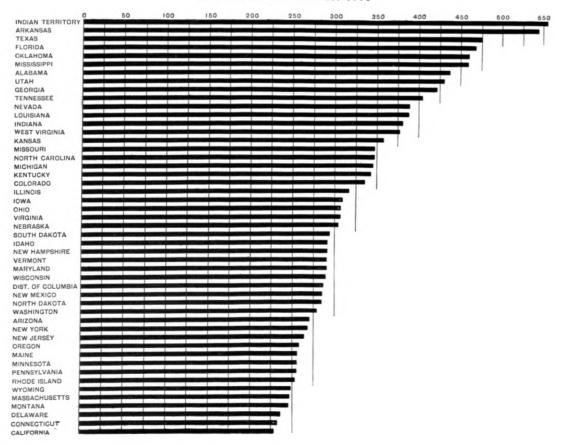
1. ANNUAL NUMBER OF MARRIAGES: 1887-1906



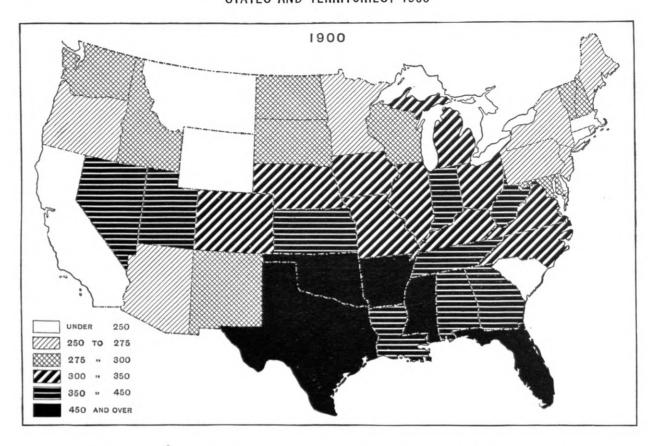
2. MARRIAGES PER 10,000 ESTIMATED POPULATION FOR GEOGRAPHIC DIVISIONS, BY SINGLE YEARS: 1887-1906



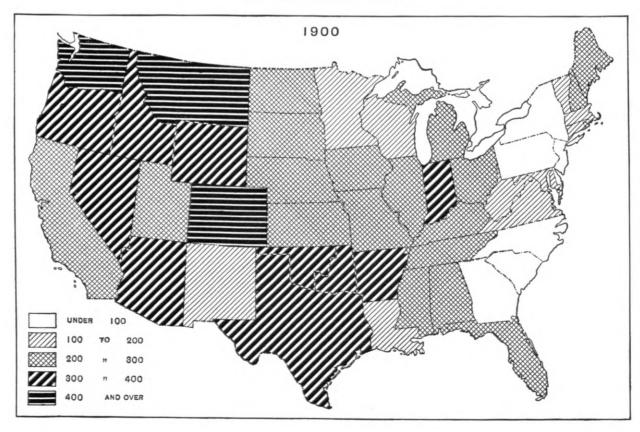
3. AVERAGE ANNUAL NUMBER OF MARRIAGES PER 10,000 ADULT UNMARRIED POPULATION, FOR STATES AND TERRITORIES: 1900



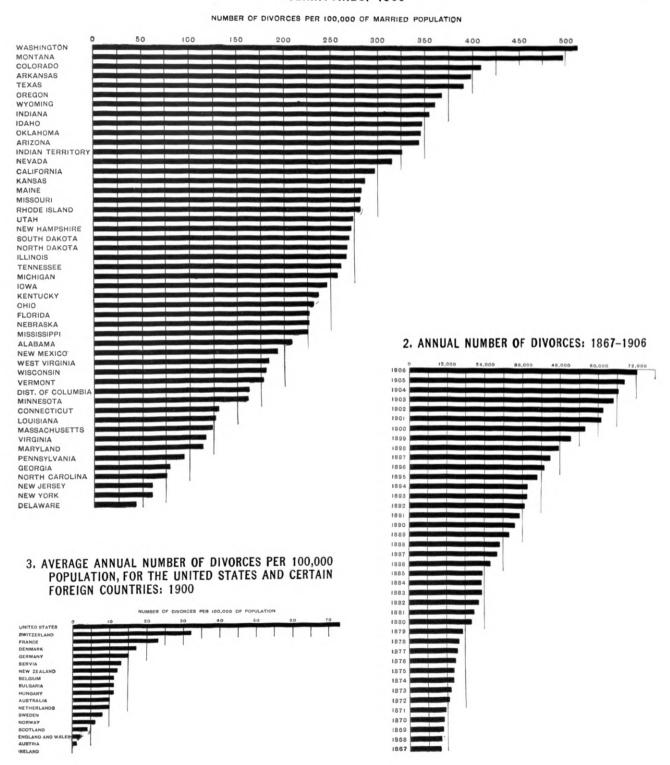
1. AVERAGE ANNUAL NUMBER OF MARRIAGES PER 10,000 ADULT UNMARRIED POPULATION, FOR STATES AND TERRITORIES: 1900



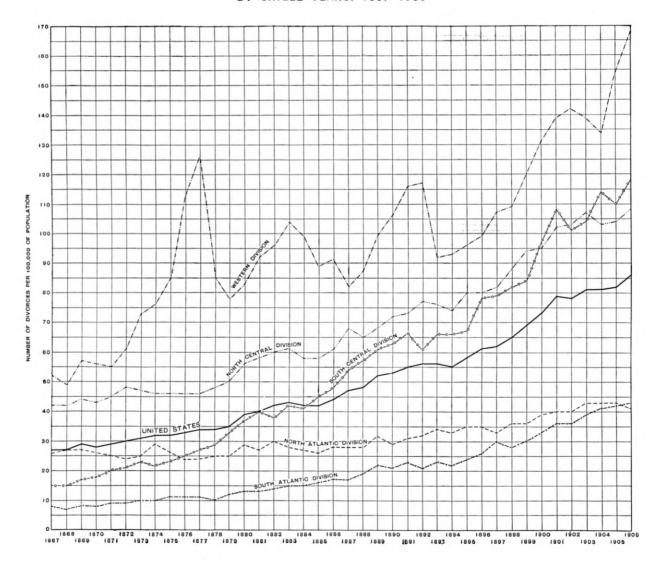
2. AVERAGE ANNUAL NUMBER OF DIVORCES PER 100,000 MARRIED POPULATION, FOR STATES AND TERRITORIES: 1900



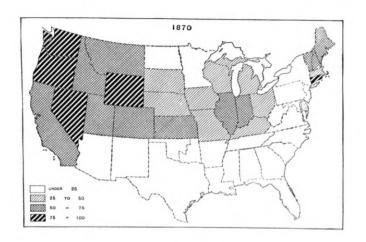
1. AVERAGE ANNUAL NUMBER OF DIVORCES PER 100,000 MARRIED POPULATION, FOR STATES AND TERRITORIES: 1900

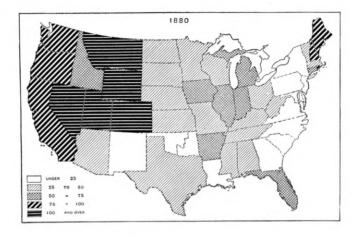


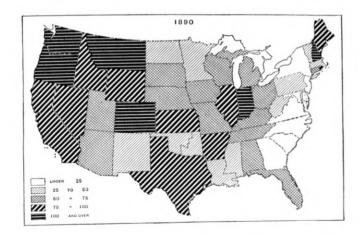
DIVORCES PER 100,000 ESTIMATED POPULATION FOR GEOGRAPHIC DIVISIONS, BY SINGLE YEARS: 1867-1906

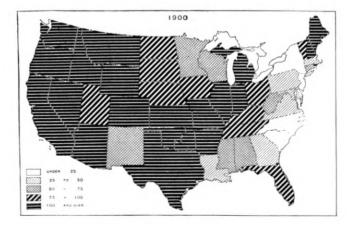


AVERAGE ANNUAL NUMBER OF DIVORCES PER 100,000 POPULATION, FOR STATES AND TERRITORIES: 1870, 1880, 1890, AND 1900









NUMBER OF DIVORCES GRANTED FOR CERTAIN SPECIFIED CAUSES: 1867-1906

